VETERANS HEALTH ADMINISTRATION

Office of Health Equity

Meredith Henne, MPH (c), BA Health Equity Fellow, Office of Health Equity Meredith.Henne@va.gov





OFFICE OF HEALTH EQUITY

Created in 2012

Vision: To ensure that VHA provides appropriate individualized health care to each Veteran in a way that-

- Eliminates disparate health outcomes and
- Assures health equity



OFFICE OF HEALTH EQUITY GOALS

- 1. Leadership: Strengthen VA leadership to address health inequalities and reduce health disparities.
- 2. Awareness: Increase awareness of health inequalities and disparities.
- 3. Health Outcomes: Improve outcomes for Veterans experiencing health disparities.
- **4. Workforce Diversity:** Improve cultural and linguistic competency and diversity of the VHA workforce.
- Data, Research and Evaluation: Improve data and diffusion of research to achieve health equity.





OFFICE OF HEALTH EQUITY POPULATIONS

Veterans who experience greater obstacles to health related to:

- Race or ethnicity
- Gender
- Age
- Geographic location
- Religion
- Socio-economic status

- Sexual orientation
- Mental health
- Military era
- Cognitive /sensory/ physical disability
 - Justice-Involvement



OFFICE OF HEALTH EQUITY TEAM

https://www.va.gov/healthequity







POLL

Approximately what percentage of justice-involved Veterans have a diagnosable substance use or mental health disorder?

- A. 25%
- B. 50%
- C. 10%
- D. 80%



POLL

The answer is approximately 50%.

In fact, these disorders place Veterans at serious risk for homelessness or difficulties obtaining employment when released into society.

OUR PRESENTERS

Veterans



Andrea Finlay, PhD, MA, BA
Research Health Scientist at the Center for
Innovation to Implementation (Ci2i) and the
National Center on Homelessness Among



James Lepage, PhD
Associate Chief of Staff of Research and
Development Service at North Texas
Veterans Health Care System

Disparities in Access to Pharmacotherapy for Opioid Use Disorder Among Justice-Involved Veterans

April 10, 2019

Andrea Finlay
Research Health Scientist,
Center for Innovation to Implementation
VA Palo Alto Health Care System
Affiliated Researcher
National Center on Homelessness Among Veterans

Disclosures

- I am employed and funded by the Department of Veterans Affairs.
- No other disclosures.

Funding Sources:

HSR&D Career Development Award (CDA 13-279, PI: Finlay)

HSR&D Senior Research Career Scientist (RCS 00-001, PI: Timko)

HSR&D Research Career Scientist (RCS 14-232, PI: Harris)

Role of the funding source: The views expressed in this presentation are those of the authors and do not necessarily reflect the position nor policy of the Department of Veterans Affairs (VA) or the United States government.

Poll Question #1

- What is your primary role in VA?
 - VJO or HCRV Specialist
 - Clinician
 - Researcher
 - Administrator, manager or policy-maker
 - Student, trainee, or fellow
 - Other

Poll Question #2

- Which best describes your experience working with justice-involved Veterans?
 - Regularly work with justice-involved Veterans
 - Occasionally work with justice-involved Veterans
 - Conduct research with justice-involved Veterans
 - Have not worked with justice-involved Veterans
 - Other

Overdose risk is elevated for justice-involved populations

- More than 42,000 people died from opioid overdose in 2016
- Overdose is the leading cause of death within 10 years of prison release, with opioids involved in 59% of these deaths
- Justice-involved veterans are at high risk for opioid overdose

(Binswanger et al., 2013; Seth et al., 2018; Wortzel et al., 2012)

Pharmacotherapy for Opioid Use Disorder: Methadone, Buprenorphine, Naltrexone

- Methadone (opioid agonist)
 - Long-acting medication that binds to the same receptor sites as other opioids
 - Reduces cravings and the effectiveness of other opioids
- Buprenorphine (partial opioid agonist)
 - Slow onset, long-acting medication that binds to opioid receptor sites
 - Maximal effects are less than that of full agonists
- Naltrexone (opioid antagonist)
 - Long-acting medication that blocks the pharmacologic effects of opioids
 - Neither tolerance nor dependence develops with naltrexone

Methadone, buprenorphine and naltrexone are effective

- Treating opioid use disorder symptoms
- Retaining patients in treatment
- Reducing alcohol and drug use
- Reducing HIV risk behaviors
- Reducing criminal activity

(Amato et al., 2005; Coviello et al., 2012; Gryczynski et al., 2012; Kelly et al., 2013; Kleber, 2008; Lee et al., 2015; Marsch, 1998, Mattick et al., 2009; Dolan et al., 2005)

Pharmacotherapy for opioid use disorder is mandated by VA

- VA/DoD Clinical Guidelines
 - Support for Medical Management in addition to pharmacotherapy for opioid use disorder
 - Insufficient or weak evidence for other psychosocial interventions
- VA treatment guidelines
 - Mandated to be considered for all indicated veterans

Identified barriers for veteran and criminal justice involved populations

- Patient-level
 - Criminal justice history delayed admission to methadone clinic
 - Fear of forced withdrawal of methadone when being incarcerated
 - Reliance on willpower, fear of dependency on medications, or waiting until they relapsed to opioid use
 - Lack of knowledge about medications
- Provider- or System-level
 - Provider stigma towards patients with opioid use disorder
 - Lack of available services or time/resources
 - Few jails, drug courts, or probation/parole agencies provide medications

(Finlay et al., 2018; Fox et al., 2015; Friedmann et al. 2012; Fu et al., 2013; Gordon et al., 2011; Gryzcynski et al., 2011; Matusow et al., 2013; Oser et al., 2009)

VA's Veterans Justice Programs

- Veterans represent about 8% of the incarcerated population in the U.S.
- Health Care for Reentry Veterans (HCRV) program
 - Outreach to veterans exiting prison
- Veterans Justice Outreach (VJO) program
 - Outreach in jails, courts, and law enforcement
- Aim to link veterans to VA and community health care

(Blue-Howells et al., 2013; Bronson et al., 2015; Clark et al., 2010)

Research aim

Is justice involvement a barrier to receipt of pharmacotherapy among veterans diagnosed with opioid use disorder?

Study design

- Observational study of veterans with an opioid use disorder diagnosis in fiscal year 2012
- National VA outpatient clinical/admin. records
- 2012 VA Drug and Alcohol Program Survey
- Outcome: Pharmacotherapy for Opioid Use Disorder
 - Methadone clinic stop code (523)
 - Buprenorphine prescription fill
 - Oral or injectable naltrexone prescription fill

(Finlay et al., 2016)

Measures & analysis plan

Patient factors

- Justice status
- Gender
- Age
- Race/ethnicity
- Marital status
- Service-connected disability rating
- Co-occurring mental health disorder
- Co-occurring substance use disorder
- Deyo comorbidity index

Facility factors

- Availability of SUD programming
- Total # of patients with OUD at facility
- # evidence-based practices available
- Ratio of SUD clinic staff to 100 patients with SUD
- Presence of methadone clinic
- Rural vs urban

Mixed-effects logistic regression model with a random effect for facility (n=129), adjusted for patient and facility factors

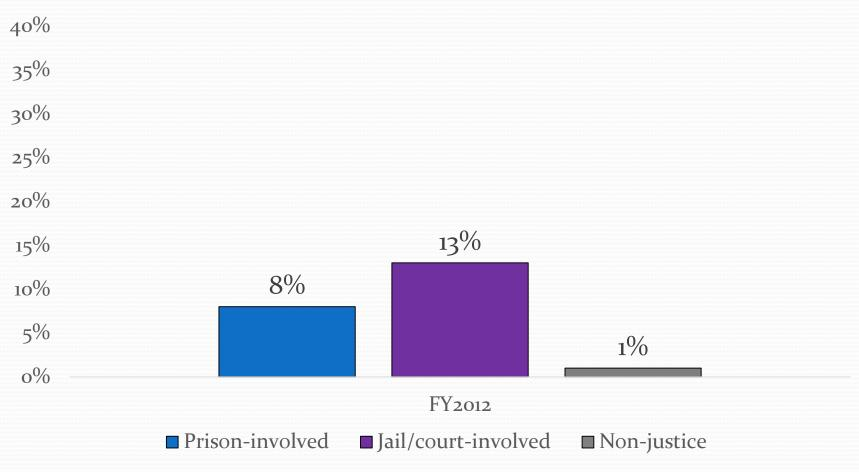
Sample

Prison-involved (HCRV) Veterans = 1,105

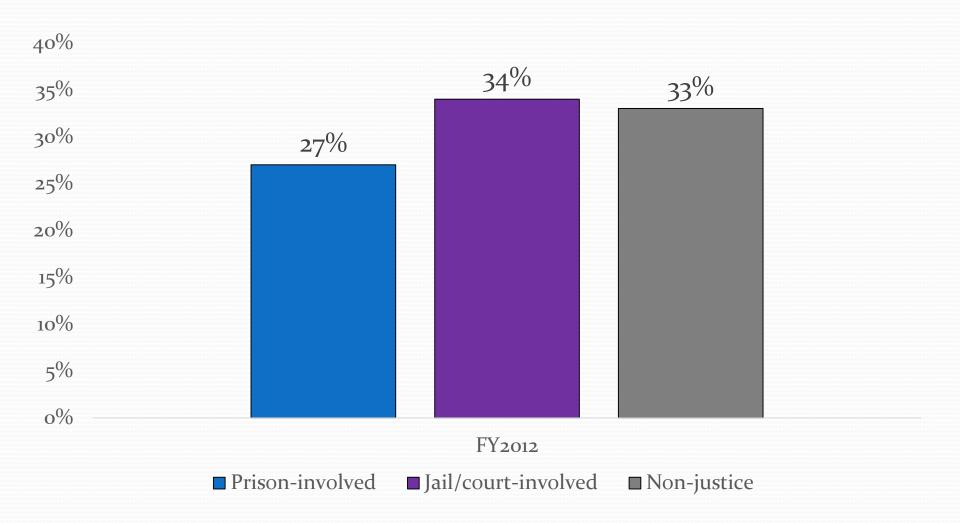
Jail/Court-involved (VJO) Veterans = 4,333

Non-justice-involved Veterans = 43,251

Percentage of veterans at VA facilities diagnosed with opioid use disorder



25% lower odds of receiving pharmacotherapy among prison-involved veterans than non-justice-involved veterans



Associated patient & facility factors

Lower odds

- Justice-involved
- Women
- Over 35
- Black
- Homeless
- 50%+ disability rating
- Comorbid mental health or medical conditions
- Rural

Higher odds

- Hispanic
- Other substance use disorder
- Presence of methadone clinic

Conclusions

- Opioid use disorder is elevated among justice-involved veterans compared to non-justice-involved veterans
- Veterans exiting prison struggle to access medications for opioid use disorder
- Additional quality improvement needed for:
 - Women veterans
 - Black veterans
 - Homeless veterans
 - Veterans in rural areas

Questions?

Andrea Finlay

Andrea.Finlay@va.gov

650-493-5000 x 23426

Veterans Justice Programs

Health Care for Reentry Veterans:

http://www.va.gov/HOMELESS/Reentry.asp

Veterans Justice Outreach: http://www.va.gov/HOMELESS/VJO.asp

References Cited

- Amato L, Davoli M, Perucci CA, Ferri M, Faggiano F, Mattick RP. An overview of systematic reviews of the effectiveness of opiate maintenance therapies: available evidence to inform clinical practice and research. J Subst Abuse Treat. 2005;28(4):321-329.
- Blue-Howells JH, Clark SC, van den Berk-Clark C, McGuire JF. The US Department of Veterans Affairs Veterans Justice Programs and the sequential intercept model: case examples in national dissemination of intervention for justice-involved veterans. Psych Serv. 2013;10(1):48-53.
- Binswanger, I. A., Stern, M. F., Deyo, R. A., Heagerty, P. J., Cheadle, A., Elmore, J. G., & Koepsell, T. D. (2007). Release from prison--a high risk of death for former inmates. *N Engl J Med*, 356(2), 157-165. doi:10.1056/NEJMsa064115
- Bronson, J., Carson, E. A., Noonan, M., & Berzofsky, M. (2015). *Veterans in prison and jail*, 2011-12 (NCJ 249144). Retrieved from Bureau of Justice Statistics: https://www.bjs.gov/content/pub/pdf/vpj1112.pdf
- Clark SC, Blue-Howells JH, Rosenthal J, McGuire JF. 10NC1 Homeless Program VJO strategic plan, FY 2012-2016. Washington, DC: Department of Veterans Affairs;2010.
- Coviello, D. M., Cornish, J. W., Lynch, K. G., Boney, T. Y., Clark, C. A., Lee, J. D., . . . O'Brien, C. P. (2012). A multisite pilot study of extended-release injectable naltrexone treatment for previously opioid-dependent parolees and probationers. *Substance Abuse*, 33(1), 48-59. doi:10.1080/08897077.2011.609438
- Department of Veterans Affairs. (2008). Uniform Mental Health Services in VA medical centers and clinics. VHA Handbook 1160.1. Washington, DC: US Department of Veterans Affairs, Veterans Health Administration.

References cont.

- Department of Veterans Affairs & Department of Defense. (2015). VA/DoD clinical practice guideline for the management of substance use disorders. Washington, DC: Authors.
- Dolan, K. A., Shearer, J., White, B., Zhou, J., Kaldor, J., & Wodak, A. D. (2005). Four-year follow-up of imprisoned male heroin users and methadone treatment: mortality, re-incarceration and hepatitis C infection. Addiction, 100(6), 820-828. doi: 10.1111/j.1360-0443.2005.01050.x
- Finlay, Harris, Rosenthal, Blue-Howells, Clark, McGuire, Timko, Frayne, Smelson, Oliva, & Binswanger (2016). Receipt of pharmacotherapy for opioid use disorder by justice-involved U.S. Veterans Health Administration patients. *Drug and Alcohol Dependence*, 160, 222-226.
- Finlay, A. K., Wong, J. J., Ellerbe, L. S., Rubinsky, A., Gupta, S., Bowe, T. R., . . . Harris, A. H. S. (2018). Barriers and Facilitators to Implementation of Pharmacotherapy for Opioid Use Disorders in VHA Residential Treatment Programs. *J Stud Alcohol Drugs*, 79(6), 909-917.
- Fox, A. D., Maradiaga, J., Weiss, L., Sanchez, J., Starrels, J. L., & Cunningham, C. O. (2015). Release from incarceration, relapse to opioid use and the potential for buprenorphine maintenance treatment: a qualitative study of the perceptions of former inmates with opioid use disorder. *Addiction Science & Clinical Practice*, 10(1), 2. doi:10.1186/s13722-014-0023-0
- Friedmann, P. D., Hoskinson, R., Gordon, M., Schwartz, R., Kinlock, T., Knight, K., . . . Mat Working Group Of, C. J. D. (2012). Medication-assisted treatment in criminal justice agencies affiliated with the criminal justice-drug abuse treatment studies (CJ-DATS): Availability, barriers, and intentions. *Substance Abuse*, 33(1), 9-18. doi:10.1080/08897077.2011.611460

References cont.

- Fu, J. J., Zaller, N. D., Yokell, M. A., Bazazi, A. R., & Rich, J. D. (2013). Forced withdrawal from methadone maintenance therapy in criminal justice settings: a critical treatment barrier in the United States. *Journal of Substance Abuse Treatment*, 44(5), 502-505. doi:10.1016/j.jsat.2012.10.005
- Gordon, A. J., Kavanagh, G., Krumm, M., Ramgopal, R., Paidisetty, S., Aghevli, M., . . . Liberto, J. (2011). Facilitators and barriers in implementing buprenorphine in the Veterans Health Administration. *Psychology of Addictive Behaviors*, 25(2), 215-224. doi:10.1037/a0022776
- Gryczynski, J., Schwartz, R. P., Salkever, D. S., Mitchell, S. G., & Jaffe, J. H. (2011). Patterns in admission delays to outpatient methadone treatment in the United States. *Journal of Substance Abuse Treatment*, 41, 431-439. doi:10.1016/j.jsat.2011.06.005
- Gryczynski, J., Kinlock, T. W., Kelly, S. M., O'Grady, K. E., Gordon, M. S., & Schwartz, R. P. (2012). Opioid agonist maintenance for probationers: Patient-level predictors of treatment retention, drug use, and crime. *Substance Abuse*, 33(1), 30-39. doi:10.1080/08897077.2011.616816
- Kelly, S. M., O'Grady K, E., Jaffe, J. H., Gandhi, D., & Schwartz, R. P. (2013). Improvements in outcomes in methadone patients on probation/parole regardless of counseling early in treatment. *J Addict Med*, 7(2), 133-138. doi:10.1097/ADM.ob013e318284aoc1
- Kleber HD. Methadone maintenance 4 decades later: thousands of lives saved but still controversial. *JAMA*. 2008;300(19):2303-2305.
- Lee, J. D., McDonald, R., Grossman, E., McNeely, J., Laska, E., Rotrosen, J., & Gourevitch, M. N. (2015). Opioid treatment at release from jail using extended-release naltrexone: a pilot proof-of-concept randomized effectiveness trial. *Addiction*, 110(6), 1008-1014. doi:10.1111/add.12894

References cont.

- Marsch LA. The efficacy of methadone maintenance interventions in reducing illicit opiate use, HIV risk behavior and criminality: a meta-analysis. *Addiction*. 1998;93(4):515-532.
- Mattick RP, Breen C, Kimber J, Davoli M. Methadone maintenance therapy versus no opioid replacement therapy for opioid dependence. *Cochrane Database Syst Rev.* 2009;(3):CD002209.
- Matusow, H., Dickman, S. L., Rich, J. D., Fong, C., Dumont, D. M., Hardin, C., . . . Rosenblum, A. (2013). Medication assisted treatment in US drug courts: Results from a nationwide survey of availability, barriers and attitudes. *Journal of Substance Abuse Treatment*, 44(5), 473-480. doi:10.1016/j.jsat.2012.10.004
- Oser, C. B., Leukefeld, C. G., Tindall, M. S., Garrity, T. F., Carlson, R. G., Falck, R., . . . Booth, B. M. (2011). Rural drug users: Factors associated with substance abuse treatment utilization. *International Journal of Offender Therapy and Comparative Criminology*, 55(4), 567-586. doi:10.1177/0306624X10366012
- Seth, P., Scholl, L., Rudd, R. A., & Bacon, S. (2018). Overdose deaths involving opioids, cocaine, and psychostimulants United States, 2015–2016. MMWR Morbidity and Mortality Weekly Report, 67, 349-358. doi:http://dx.doi.org/10.15585/mmwr.mm6712a1
- Stotts, A. L., Dodrill, C. L., & Kosten, T. R. (2009). Opioid dependence treatment: options in pharmacotherapy. *Expert Opin Pharmacother*, 10(11), 1727-1740. doi:10.1517/14656560903037168
- Wortzel, H. S., Blatchford, P., Conner, L., Adler, L. E., & Binswanger, I. A. (2012). Risk of death for veterans on release from prison. Journal of the American Academy of Psychiatry and Law, 40(3), 348–354.

Employment Disparities and Difficulties in Justice Involved Veterans

James P. LePage, Ph.D

ACOS Research and Development - VA North Texas Health Care System
Affiliated Researcher, National Center on Homelessness Among Veterans
Associate Professor, Psychiatry Dept. University of Texas Southwestern Medical Center

Goals

- Understand the population of Veterans leaving prison and problems faced after release
- Identify the employment barriers encountered by Veterans leaving prison
- Identify needs both locally and at a broader level to improve the employment outlook for Veterans leaving prison

Veterans in Prison

- Bureau of Justice Statistics
- ▶ 180,000 Veterans in prison
 - ► About 8% of total population
- ▶ 25% have combat experience
- ► Higher percentage of violent sexual crimes (11% vs 5%)
- ► Higher percentage told they have mental illness (47% vs 36%)
- ► Told by MH provider
 - ► 27% Depression dx
 - ▶ 22% PTSD
- Estimates of 50% have diagnosable substance use disorder

Estimates of Veterans Leaving

- Approximately 50,000 Veterans Released each year
 - ► Based on percentages and release data
- Majority of Veterans are likely eligible services
 - >76% of national sample
 - ▶81% of those incarcerated in Texas

Medical Problems Encountered (nonemployment)

- ▶ 1000 Veterans with released from Texas Department of Criminal Justice receiving services at VA North Texas Health Care System after release
- Matched for age, gender, and race with general veteran patients
- ► Higher rates of:

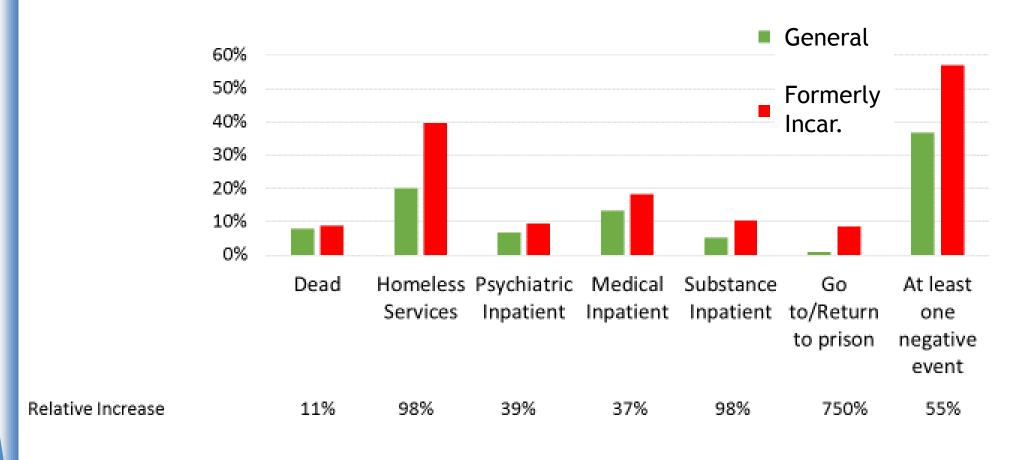
Cong. Heart Fail	Alcohol	Psychotic Dx	Depression
Liver disease/Hep	Amphetamine	Cyclical Mood Dis.	Marijuana
Depression	Marijuana	Smoking	Cocaine

Problems Encountered (nonemployment)

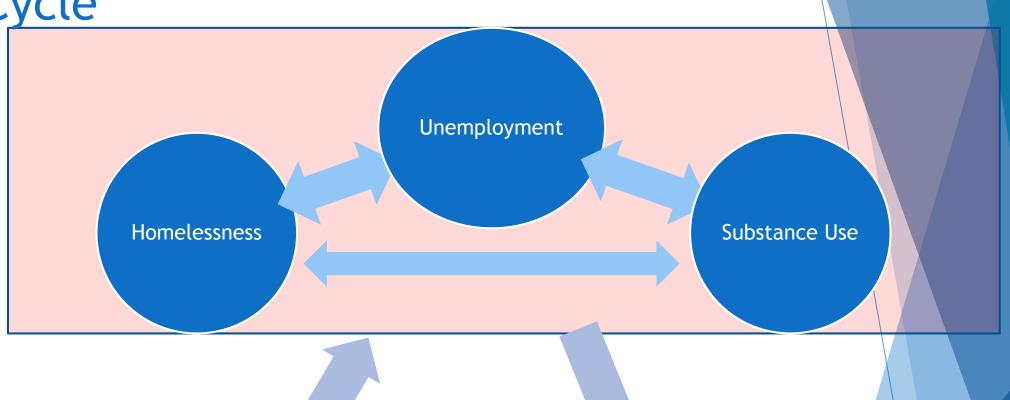
- Released and General Veterans
- ► Matched on age, race, gender, Mental Illness (binary), Substance Use Disorder (binary), medical disease burden
- > 998 Veterans in each group matched

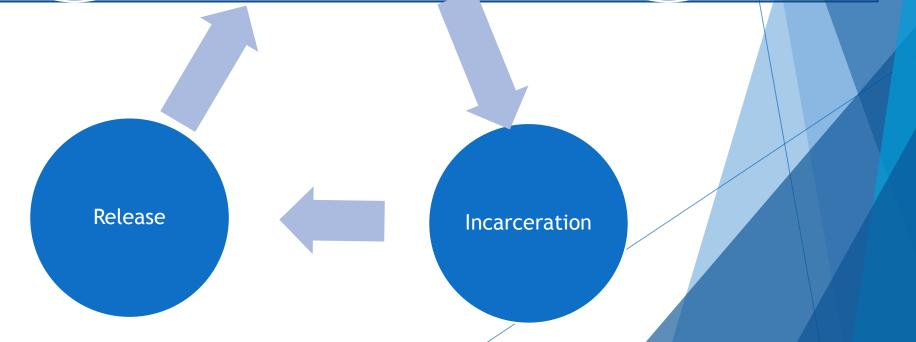
Rates of Negative Events: 5 Year Follow-up.

Controlling for age, gender, race, education, mental illness, substance use disorder, and medical burden



Basic Cycle





Employment (Veterans and non-Veterans)

- ➤ After incarceration, in any given week, 40% of those with a felony history and 55% of African-American males with a felony history are unemployed.
- ► The chances of getting hired are approximately 40% lower for those with a felony history.
- ► Those with felony histories are often forced to take low-paying unskilled positions resulting in lifetime earnings of 10 30% less than those without a felony conviction.

Impact on total labor force

- ► High rate of unemployment translates into an impact on overall national unemployment
- ► Between 15% and 20% of the national unemployment rate can be attributed to incarceration*
 - ► Based on a conservative 12% lower level of overall employment

Barriers 5Ss + 1

- ▶ Stigma
- ➤ Skills (work)
- ▶ Statutes
- ► Social Skills
- ► Social Networks
- ► Employment Saturation

Stigma

- ▶ Other stigma vs self-stigma
- ► Anticipated stigma from others is creates barriers
 - Searching for employment
 - ▶ Disclosing history
 - ► Working with social network

Skills - Work Skills and Social Skills

- Work skills
 - ▶ New technology
 - ► Abilities atrophy without practice
- Social skills
 - ► Functional social interactions in prisons
 - ► Projecting Violence
 - ▶ Distrust
 - ▶ Not showing emotion

Statutes

- > State laws prohibit employment in a number of areas
 - ► Child care
 - **▶** Security
 - ► Health care
 - ▶ Teaching
 - ►Oil and Gas
- ► State dependent

Social Networks

- ► Family rejections
- ► Non-justice involved friends fade away
- ► Frequently high rate of association with other justice involved individuals

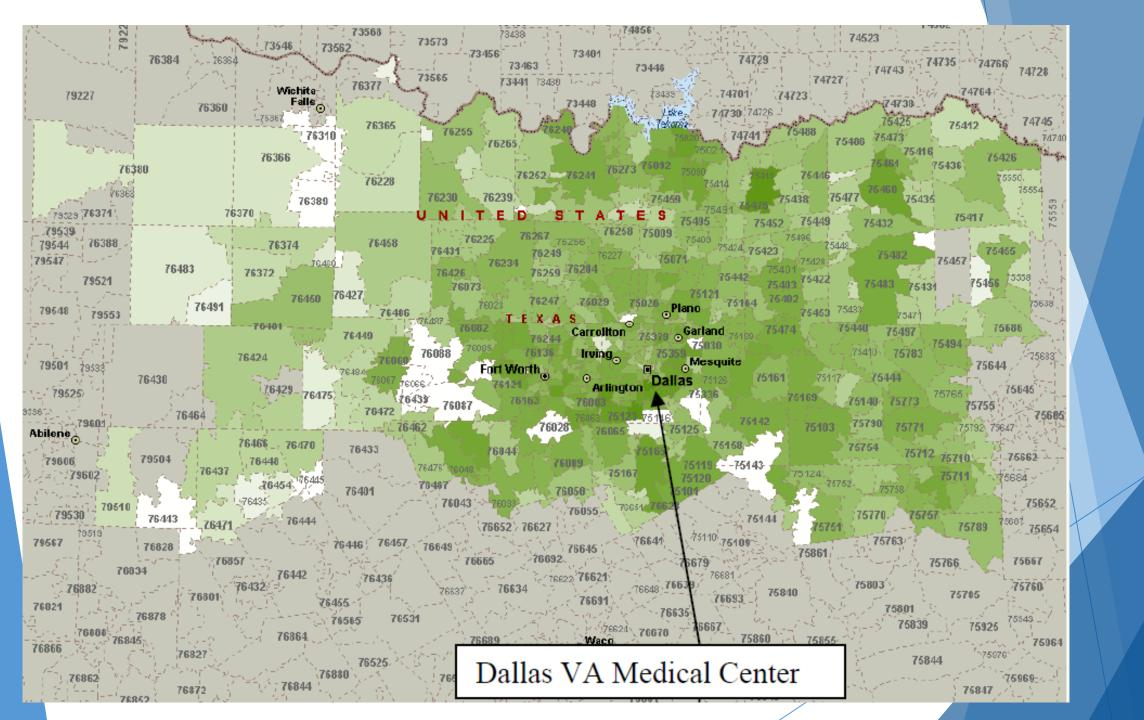
Employment Saturation

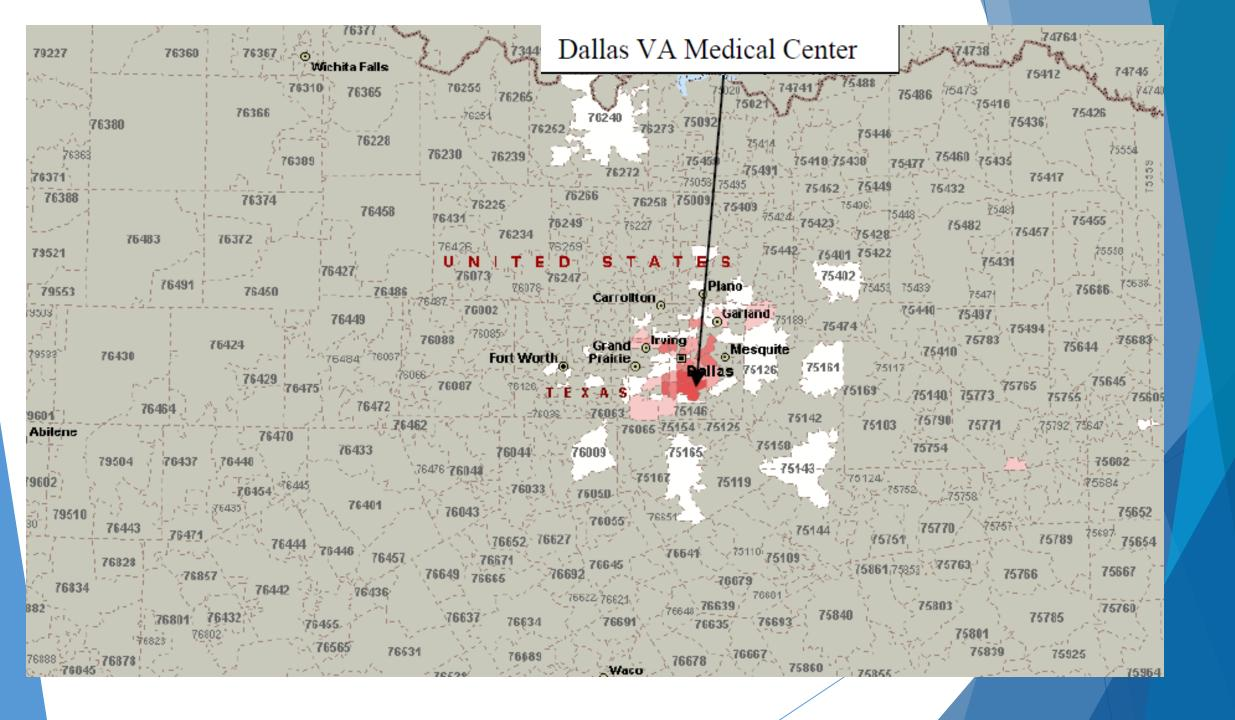
- Clustering of those released from prison into the same geographic regions
 - ► Lower housing costs
 - ► Higher rates of renting to those with felony histories
 - ► Higher rates of short-term leases
- Creates areas of higher competition for lower paying jobs
 - ► Causes wages to be suppressed in this area

Barriers to Obtaining Vocational Services

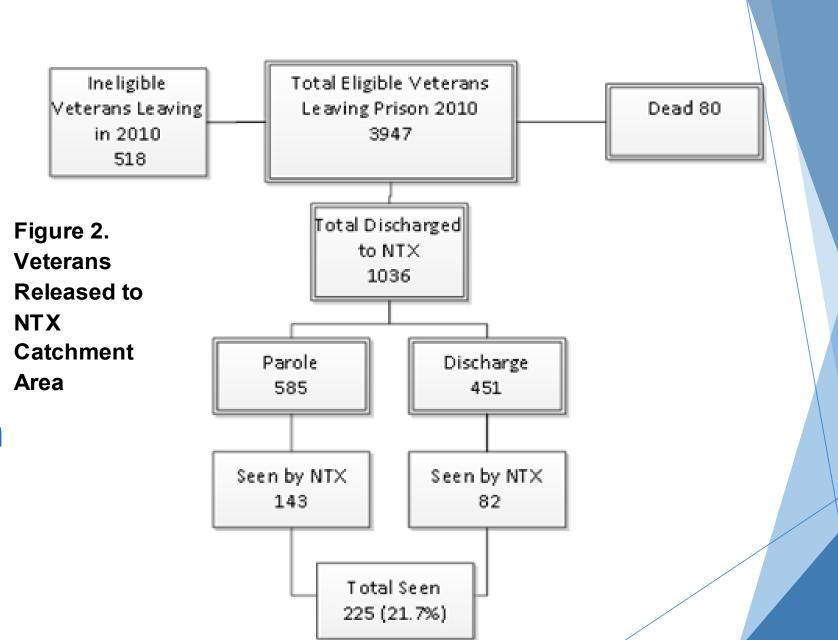
- ► High rates of homelessness
- ► Transportation difficulties
- Poor paying jobs lead to inability to take off work
- Services available to Rural Veterans
- Service concentration
 - ▶ 439 enrolled in various employment research studies conducted at an the Dallas VA
 - ▶ 46.5% enrolled lived in either the VA's Zip Code or surrounding 7 zip codes

^{*}This does not imply that vocational program such as CWT do not exist in other areas but accentuates the difficulties reaching Veterans at further distances from the VA





Limited use of VA services of those coming out of prison in **Texas**



Needs

- Education
 - ► Improve the knowledge of services available to those leaving prison
- Access
 - Expand the use of technology to improve the VA's reach
- Engagement
 - ► Engage more eligible Veterans and engage them more quickly after release to reduce homelessness and decrease substance use
- Legal
 - ► Advocate for reduced barriers
 - ► Ban-the-Box legislation