COVID-19 Post-hospitalization Health Care Utilization: A Living Review

February 2022



U.S. Department of Veterans Affairs

Veterans Health Administration Health Services Research & Development Service

WHAT'S NEW

Updated November 15, 2021 Search current as of February 4, 2021

This update revises findings from our report published in August 2021. The review includes studies from an updated search and now includes 19 cohort studies, including 1 national VA study, that provide the best available evidence. We conclude that a substantial proportion of adults with COVID-19 post-hospitalization required continued care in a skilled nursing or rehabilitation facility or utilized home health services post-discharge. However, short-term readmission rates were modest. These data suggest that health care systems will need long-term care, home health, and rehabilitation capacity to support patients' needs following discharge.

Recommended citation: Sharpe JA, Burke C, Gordon AM, Gierisch JM, Allen KD, Goode AP, Ballengee L, Shepherd-Banigan M, Hughes JM, Hastings SN, Van Houtven C, Goldstein KM, Zullig LL, Kosinski AS, Dickerson SW, Cantrell S, Ear B, Williams JW Jr. COVID-19 Post-hospitalization Health Care Utilization: A Living Review. Washington, DC: Evidence Synthesis Program, Health Services Research and Development Service, Office of Research and Development, Department of Veterans Affairs. VA ESP Project #09-010; 2022.

AUTHORS

Author roles, affiliations, and contributions to the present report (using the <u>CRediT taxonomy</u>) are summarized in the table below.

Author		
Jason A. Sharpe, PT, DPT, PhD	Fellow, Durham Center of Innovation to Accelerate Discovery and Practice Transformation, Durham VA Health Care System Durham, NC	Conceptualization, Methodology, Investigation, Formal analysis, Visualization, Writing – original draft, Writing – review & editing
Colleen A. Burke, PT, DPT	Fellow, Durham Center of Innovation to Accelerate Discovery and Practice Transformation, Durham VA Health Care System Durham, NC	Conceptualization, Methodology, Investigation, Formal analysis, Writing – original draft, Writing – review & editing
Adelaide M. Gordon, MPH	Project Coordinator, Evidence Synthesis Program (ESP) Center Durham, NC	Conceptualization, Data curation, Methodology, Investigation, Project administration, Formal analysis, Writing – original draft, Writing – review & editing
Jennifer M. Gierisch, PhD, MPH	Co-Director, ESP Center, Durham VA Health Care System Associate Professor, Department of Population Health Sciences, Duke University School of Medicine Durham, NC	Conceptualization, Methodology, Supervision, Investigation, Formal analysis, Writing – review & editing
Kelli D. Allen, PhD	Research Health Scientist and Associate Director, Durham Center of Innovation to Accelerate Discovery and Practice Transformation, Durham VA Health Care System Durham, NC	Conceptualization, Methodology, Investigation, Writing – review & editing
	Professor, Department of Medicine, University of North Carolina at Chapel Hill Chapel Hill, NC	
Adam P. Goode, PT, DPT, PhD	Associate Professor, Department of Orthopaedic Surgery, Duke University School of Medicine Durham, NC	Conceptualization, Methodology, Investigation, Writing – review & editing



Lindsay A. Ballengee, PT, DPT	PhD Student, Department of Population Health Sciences, Duke University School of Medicine Durham, NC	Conceptualization, Methodology, Investigation, Writing – review & editing
Megan Shepherd- Banigan, PhD, MPH	Research Fellow, Durham Center of Innovation to Accelerate Discovery and Practice Transformation, Durham VA Health Care System Assistant Professor, Department of Population Health Sciences, Duke University School of Medicine Durham, NC	Conceptualization, Methodology, Writing – review & editing
Jaime M. Hughes, PhD, MPH, MSW	 Affiliate Investigator, Durham Center of Innovation to Accelerate Discovery and Practice Transformation, Durham VA Health Care System Durham, NC Assistant Professor, Department of Implementation Science, Section on Gerontology and Geriatric Medicine, Wake Forest School of Medicine Winston-Salem, NC 	Conceptualization, Methodology, Investigation, Writing – review & editing
Susan N. Hastings, MD, MHSc	Director, Durham Center of Innovation to Accelerate Discovery and Practice Transformation, Durham VA Health Care System Professor, Department of Medicine <i>and</i> Department of Population Health Sciences, Duke University School of Medicine Durham, NC	Conceptualization, Methodology, Investigation, Writing – review & editing
Courtney Van Houtven, PhD	Research Scientist, Durham Center of Innovation to Accelerate Discovery and Practice Transformation, Durham VA Health Care System Professor, Department of Population Health Sciences, Duke University School of Medicine Durham, NC	Conceptualization, Methodology, Investigation, Writing – review & editing
Karen M. Goldstein, MD, MSPH	Co-Director, ESP Center <i>and</i> General Internist, Durham VA Health Care System Associate Professor, Department of Medicine, Division of General Internal Medicine, Duke University Durham, NC	Conceptualization, Methodology, Investigation, Writing – review & editing
Leah L. Zullig, PhD	Investigator, Durham Center of Innovation to Accelerate Discovery and Practice Transformation, Durham VA Health Care System Associate Professor, Department of Medicine, Division of General Internal Medicine, Duke University School of Medicine	Conceptualization, Methodology, Investigation, Writing – review & editing



	Durham, NC	
Andrzej S. Kosinski, PhD	Professor, Department of Biostatistics and Bioinformatics, Duke University School of Medicine Durham, NC	Data curation, Methodology, Formal analysis, Visualization, Writing – review & editing
Sarah W. Dickerson, PhD, MS	Adjunct Instructor and Postdoctoral Research Associate, Sanford School Of Public Policy, Duke University Durham, NC	Investigation, Writing – review & editing
Sarah Cantrell, MLIS, AHIP	Associate Director for Research and Education, Duke University Medical Center Library and Archives, Duke University School of Medicine Durham, NC	Conceptualization, Methodology, Writing – review & editing
Belinda Ear, MPH	Research Assistant, ESP Center, Durham VA Health Care System Durham, NC	Conceptualization, Data curation, Methodology, Investigation, Project administration, Formal analysis, Visualization, Writing – original draft, Writing – review & editing
John W. Williams Jr, MD, MHS	Scientific Advisor, ESP Center <i>and</i> Staff Physician, Durham VA Health Care System Professor, Department of Medicine, Division of General Internal Medicine, Duke University Durham, NC	Conceptualization, Data curation, Methodology, Supervision, Investigation, Formal analysis, Visualization, Writing – original draft, Writing – review & editing

This report was prepared by the Evidence Synthesis Program Coordinating Center located at the **Durham VA Medical Center**, directed by Jennifer M. Gierisch, PhD, MPH, and Karen M. Goldstein, MD, MSPH, and funded by the Department of Veterans Affairs, Veterans Health Administration, Health Services Research and Development.

The findings and conclusions in this document are those of the author(s) who are responsible for its contents and do not necessarily represent the views of the Department of Veterans Affairs or the United States government. Therefore, no statement in this article should be construed as an official position of the Department of Veterans Affairs. No investigators have any affiliations or financial involvement (eg, employment, consultancies, honoraria, stock ownership or options, expert testimony, grants or patents received or pending, or royalties) that conflict with material presented in the report.

PREFACE

The VA Evidence Synthesis Program (ESP) was established in 2007 to provide timely and accurate syntheses of targeted health care topics of importance to clinicians, managers, and policymakers as they work to improve the health and health care of Veterans. These reports help:

- Develop clinical policies informed by evidence;
- Implement effective services to improve patient outcomes and to support VA clinical practice guidelines and performance measures; and
- Set the direction for future research to address gaps in clinical knowledge.

The program comprises three ESP Centers across the US and a Coordinating Center located in Portland, Oregon. Center Directors are VA clinicians and recognized leaders in the field of evidence synthesis with close ties to the AHRQ Evidence-based Practice Center Program. The Coordinating Center was created to manage program operations, ensure methodological consistency and quality of products, interface with stakeholders, and address urgent evidence needs. To ensure responsiveness to the needs of decision-makers, the program is governed by a Steering Committee composed of health system leadership and researchers. The program solicits nominations for review topics several times a year via the program website.

This topic was developed in response to a nomination by Joe Francis MD, Chief Improvement and Analytics Officer for the Office of the Under Secretary for Health for the purpose of informing national VA planning efforts to support Veterans after hospital discharge for COVID-19. The scope was further developed with input from Operational Partners (below), the ESP Coordinating Center, the review team, and the technical expert panel (TEP). The ESP consulted several technical and content experts in designing the research questions and review methodology. In seeking broad expertise and perspectives, divergent and conflicting opinions are common and perceived as healthy scientific discourse that results in a thoughtful, relevant systematic review. Ultimately, however, research questions, design, methodologic approaches, and/or conclusions of the review may not necessarily represent the views of individual technical and content experts.

ACKNOWLEDGMENTS

Operational Partners

Operational partners are system-level stakeholders who help ensure relevance of the review topic to the VA, contribute to the development of and approve final project scope and timeframe for completion, provide feedback on the draft report, and provide consultation on strategies for dissemination of the report to the field and relevant groups.

Joe Francis, MD

Chief Improvement and Analytics Officer Office of the Under Secretary for Health

David Chandler, PhD Deputy Chief Consultant Office of Rehabilitation and Prosthetic Services

Joel Scholten, MD *National Director, Physical Medicine and Rehabilitation* Office of Rehabilitation and Prosthetic Services

W. Claibe Yarbrough, MD, MS National Program Director Office of Specialty Care Services – Pulmonary, Critical Care, and Sleep Medicine

Chad Kessler, MD National Program Director Office of Specialty Care Services – Emergency Medicine

Scotte Hartronft, MD, MBA, CPE, FACP, FACHE *Executive Director* Office of Geriatrics and Extended Care Operations

Lisa Minor, RN, MSSL *Director, Facility Based Programs* Office of Geriatrics and Extended Care Operations

Melver Anderson, MD National Program Director Office of Specialty Care Services – Hospital Medicine

Thomas Mattras, MD *Director* Office of Primary Care Operations

Katherine Laurenzano, MD *Medical Director for Primary Care Monitoring and Oversight* Office of Primary Care Services

Peer Reviewers

The Coordinating Center sought input from external peer reviewers to review the draft report and provide feedback on the objectives, scope, methods used, perception of bias, and omitted evidence (see Appendix D for disposition of comments). Peer reviewers must disclose any relevant financial or non-financial conflicts of interest. Because of their unique clinical or content expertise, individuals with potential conflicts may be retained. The Coordinating Center works to balance, manage, or mitigate any potential nonfinancial conflicts of interest identified.

₩ 4

TABLE OF CONTENTS

Abstract	1
Background	2
Key Question	
Methods	
Search Strategy	
Inclusion/Exclusion Criteria	3
Screening Process	4
Data Collection	4
Risk of Bias Assessment	5
Synthesis	5
Living Review	6
Peer Review	6
Results	7
Key Question: Among adults hospitalized with COVID-19 and discharged, what is the	
prevalence of short-term (< 3 months) and long-term (\geq 3 months) health care use?	9
Key Points	
Study Characteristics	10
Discharge Disposition Status	
Hospital Readmission and Emergency Department Utilization	22
Figure 4. Hospital Readmission and ED Utilization Reported Across Studies	
Surveillance	23
Risk of Bias	
Discussion	27
Our Findings in Context with Other Studies and Evolving Literature	29
Clinical and Policy Context	29
Applicability	30
Limitations in Body of Evidence	30
Limitations of Review	31
Knowledge Gaps/Key Unanswered Questions/Next Steps for Research	31
Conclusions	32
References	33
Appendix A. Search Strategies	38
Appendix B. GRADE Terminology	40
Appendix C. Peer Review Disposition	41
Appendix D. Excluded Studies	47

TABLES

Table 1. Eligibility Criteria	. 3
Table 2. Evidence Profile (n = 19)	
Table 3. Study Characteristics	
Table 4. GRADE Evidence Profile: Unselected Populations	28
1	
Table 5. Evidence Gaps and Future Research	

FIGURES

Figure 1. PRISMA Literature Flow Diagram ²⁹	7
Figure 2. Pattern of Discharge Disposition Status for Patients Hospitalized with COVID-19	20
Figure 3. Discharge Disposition Status Reported Across Studies	22
Figure 4. Hospital Readmission and ED Utilization Reported Across Studies	23
Figure 5. Risk of Bias Ratings for Included Studies	25
Figure 6. Risk of Bias Assessment Across Included Studies	26

ABSTRACT

Objectives: SARS-CoV-2 (COVID-19) was declared a pandemic by the World Health Organization in March 2020. At its peak, more than 26 of every 100,000 adult Americans were hospitalized for COVID-19. The objective for this review was to determine short- and longerterm health care utilization following a COVID-19-related hospitalization.

Methods: We followed standard systematic review methodology adapted for living reviews. Living reviews are continually updated, incorporating new evidence as it becomes available. In conjunction with an expert medical librarian, we originally searched MEDLINE, Embase, and the Covid-19 Portfolio server from NIH iCite. For this update, we searched MEDLINE (via Ovid) through February 4, 2021 and conducted surveillance through December 10th, 2021. Eligible studies reported on hospital discharge disposition or post-acute care utilization in adults hospitalized for COVID-19. We abstracted relevant study characteristics and outcomes, assessed risk of bias using existing measures, and used GRADE to assess the certainty of evidence. We synthesized eligible studies narratively.

Results: We identified 19 eligible cohort studies (132,004 patients) conducted in Europe, Asia, and the United States that reported infections incurred early in the pandemic. Surveillance resulted in no significant changes to the outcomes. Based on median values from the included studies, participants were 62 years of age; 30% White, 26% Black, 27% Hispanic, 4% Asian, and 10% other racial/ethnic groups; and stayed 7.8 days in hospital. The pre-hospitalization living situation was reported infrequently. Risk of bias was assessed as low in 12 studies, unclear in 5 studies, and high in 2 studies. Although most patients were discharged home, a substantial proportion were discharged to a skilled nursing facility (median 14.1%; range 8.1% to 19.8%; n=7 studies). For those discharged home (median 80.9%; n=13), home health services were commonly utilized (median 24.2%, n = 3), and were highest in studies that defined these services broadly. A small portion of patients were discharged to hospice (median 3.2%, n=4). Discharge to rehabilitation facilities was reported infrequently, was aggregated with other disposition status, and these composite outcomes varied across studies. After discharge, a median of 4.9% of patients (n=8 studies; range 2.0% to 19.9%) were readmitted to the hospital and a median of 3.6% (n=3; range 3.2% to 7.4%) had an emergency department visit. A VA study using national data reported the highest rate of readmission (19.9%), although this study collected readmission rates for longer than most other studies. Respiratory distress, thrombotic episodes, and COVID-19 were the most common reasons for readmission. Other outcomes were reported infrequently. Study heterogeneity precluded meta-analysis, and the certainty of evidence was moderate.

Conclusions: A substantial proportion of adults with COVID-19 post-hospitalization required care in a skilled nursing or utilized home health services post-discharge. However, short-term readmission rates were modest, and we were unable to assess patients' pre-hospitalization living situation (home, nursing home, *etc*). These data suggest that health care systems will need post-acute care services, including home health services and rehabilitation capacity to support patients' needs following discharge. These conclusions are tempered by moderate certainty of evidence, changes in the dominant COVID-19 variants, and evolving treatment approaches.

BACKGROUND

SARS-CoV-2 (COVID-19) was declared a pandemic by the World Health Organization in March 2020.¹ Early research efforts focused on identifying the virus's clinical manifestations and optimizing treatment approaches to reduce the mortality rate.² These efforts made substantial advances that improved the survival rate,³ thus increasing the number of survivors who may be suffering from sequelae of COVID-19 illness. COVID-19 has a variety of presentations ranging from asymptomatic infection to severe acute respiratory distress with multiple organ failure, and in some instances, to chronic long-COVID symptoms.^{2,4-6} Severe illness that leads to hospitalization is more common in older patients and those with underlying conditions.⁷ These are also the patients more likely to be higher health care users and to experience functional limitations.^{8,9}

Studies performed early in the pandemic found that a substantial proportion of patients hospitalized with COVID-19 experience persistent symptoms up to 6 months after discharge, including residual weakness, reduced aerobic capacity, pain, joint stiffness, confusion, nausea, and fatigue.¹⁰⁻¹⁴ These symptoms have been correlated with reduced physical function and disability leading to increased health care need in patients with acute respiratory distress syndrome (ARDS), a common symptom of COVID-19.¹⁵⁻¹⁷ Past research has shown that hospitalizations are associated with declines in physical function, increased utilization of post-acute care, falls, and short-term mortality in a variety of patients and diagnoses.¹⁸⁻²⁰

Physical function is the ability to perform activities of daily living (ADLs) and to reside in the community independently.²¹ Patients hospitalized with COVID-19 are at risk for functional impairments due to the symptoms of COVID-19 combined with the decline in function that commonly occurs during and after hospitalization. Early research suggests that COVID-19 causes functional impairments most often linked to dysfunction of the nervous and pulmonary systems.¹¹⁻¹⁴ Those declines in physical function may lead to increased health care utilization resulting from reduced functional independence and inability to perform ADLs.

As of August 2021, prior to the emergence of Omicron, over 35 million Americans have been infected with SARS-CoV-2.²² Given the incomplete uptake of COVID-19 vaccinations, the emergence of SARS-CoV-2 variants, and the potential for vaccinations to wane in effectiveness, a large number of Americans are at risk for long COVID or important functional impairment, particularly following more severe illness requiring hospitalization. Patients with ongoing health care and rehabilitation needs could further stress the US health care system.^{18-20,23-27} Currently there is limited understanding of how COVID-19 influences patients' outcomes after discharge from hospitalization, including the frequency and duration of post-acute services and health care needs related to functional limitations or impairments.

The primary objective of this living review is to determine the prevalence of short-term (< 3 months) and long-term (\geq 3 months) health care utilization in adults discharged after COVID-19 hospitalization. Understanding how COVID-19 hospitalizations influence patients' downstream medical use can assist health systems, including the VA, and rehabilitation departments in preparing to care for these patients. Treatment to reduce functional impairments targeting the symptoms correlated with hospitalization for COVID-19 have the potential to improve patient's quality of life and avoid adverse health outcomes including rehospitalization as observed in other patients after hospitalization with non-COVID-19 diagnoses.^{18-20,27}



KEY QUESTION

The key question (KQ) for this review is:

Among adults hospitalized with COVID-19 and discharged, what is the prevalence of short-term (< 3 months) and long-term (\geq 3 months) health care use?

METHODS

This is the first update to a living review requested by national VA operations leadership that is managing COVID-19 clinical care procedures and policies. We developed a protocol in conjunction with our operations partners using methodology adapted from existing guidance on rapid reviews.²⁸ We registered our protocol with PROSPERO (CRD42020215229). We followed PRISMA 2020 reporting guidelines for systematic reviews.²⁹

SEARCH STRATEGY

We conducted the search of this living review in MEDLINE (via Ovid) and Embase (via Elsevier) databases on September 2, 2020. The MEDLINE (via Ovid) search was updated February 4, 2021 (Appendix A). Search strategies were developed with an expert librarian (SC) and utilized both database-specific subject headings and keywords. We also reviewed posted evidence syntheses on PROSPERO for recent and ongoing reviews related to COVID-19 and the bibliographies of published reviews.³⁰⁻³² To identify emerging literature, we adapted our search strategy for preprint server collections from the NIH iCite COVID-19 Portfolio.³³ Searches were not limited by date or language. We consider this a major update to the original report which was based on a literature search through September 2020. For surveillance we 1) conducted a search for other systematic reviews (December 10, 2021), 2) reviewed the bibliography of reviews and any larger, eligible primary studies into our results and discussion.

INCLUSION/EXCLUSION CRITERIA

Study selection was based on the eligibility criteria listed in Table 1. For this update, we limited studies to those with $n \ge 200$ to prioritize studies with more precise estimates of outcomes. We also excluded studies limited to patients with a specific clinical condition (*eg*, post-transplant) who were hospitalized for COVID-19 because of their narrow focus. We contacted authors for additional information when the study description was insufficient to determine eligibility.

Study Characteristic	Inclusion Criteria	Exclusion Criteria
Population	Adults hospitalized with a diagnosis of COVID-19 (<i>ie</i> , SARs-CoV-2)	 Animal studies Pediatric populations Simulated patients Patients with specific conditions (<i>eg</i>, post-transplant)

Table 1. Eligibility Criteria



Study Characteristic	Inclusion Criteria	Exclusion Criteria		
Exposure	Diagnosis of COVID-19, defined as laboratory confirmed cases, laboratory or clinical diagnosis if $\geq 80\%$ were laboratory confirmed, or ICD-10 codes	 All other illness, including other SARS infections 		
Comparator	None	None		
Outcomes	Prevalence of post-acute care health care services such as skilled nursing facility, inpatient rehabilitation, occupational therapy, physical therapy, primary care, emergency room/urgent care, home health; and durable medical equipment use (<i>eg</i> , walkers) post-acute hospitalization	 Mental health status Mental health care needs 		
Setting	Post-acute hospital setting (<i>eg</i> , skilled nursing facility, home, emergency department, outpatient setting)	None		
Timing	Post-discharge window through longest outcome assessment	Pre-discharge status		
Countries	OECD ^a countries	Non-OECD countries		
Designs ^b	 Cross-sectional studies with n ≥ 200 Retrospective or prospective cohort studies with n ≥ 200 	 Case-control Case reports Case series Guidelines Narrative reviews Systematic or mapping reviews Qualitative studies Other designs not suited to 		

^a Organization for Economic Co-operation and Development (2019) includes Australia, Austria, Belgium, Canada, Chile, Czech Republic, Denmark, Estonia, Finland, France, Germany, Greece, Hungary, Iceland, Ireland, Israel, Italy, Japan, Korea, Latvia, Lithuania, Luxembourg, Mexico, Netherlands, New Zealand, Norway, Poland, Portugal, Slovak Republic, Slovenia, Spain, Sweden, Switzerland, Turkey, United Kingdom, United States. ^b We took a best-evidence approach and prioritized inclusion of comparative prevalence studies.

SCREENING PROCESS

We used DistillerSR (Evidence Partners, Manotick, Ontario, Canada), a web-based software, to screen titles and abstracts for identified citations, then full-text articles for inclusion. Citations were screened by 2 reviewers at both the title-and-abstract and full-text levels. At title and abstract, if either reviewer included the citation, it was passed along to full text. At full text, both reviewers had to agree on inclusion or exclusion. Disagreements were discussed and resolved at full team meetings or by a third reviewer. At all steps of eligibility determination, investigators maintained an open dialogue to clarify eligibility criteria.

DATA COLLECTION

We collected the following study characteristics: author/year, location, clinical setting, study date, number of patients, patient characteristics, the highest level of care received, the occurrence of intubation during hospitalization, duration of hospitalization, medical comorbidities (*eg*,



underlying pulmonary or cardiac disease, obesity, diabetes). We then abstracted outcomes including hospital discharge disposition (*eg*, to home, rehabilitation facility or palliative care), discharge services (*eg*, home oxygen and other durable medical equipment, home health care), and post-discharge medical utilization (*eg*, emergency department visits, hospital readmission). For studies reporting outcomes for all hospitalized patients, we extracted data only for those discharged alive, excluding those who died during hospitalization or who remained hospitalized.

RISK OF BIAS ASSESSMENT

Risk of bias (ROB) assessment was done independently by 2 investigators. Disagreements were resolved by consensus after discussion between the 2 investigators or, when needed, by arbitration of a third investigator.

For this update, we assessed ROB for each study using a modified Joanna Briggs Institute (JBI) checklist for cohort studies. We adopted this checklist because it was a better fit to the identified studies than the ROB instrument (*ie*, Leboeuf-Yde and Lauritsen) used in the original report.^{34,35} The JBI tool consists of 11 items that address exposure and outcome measurement, strategies to address confounding, adequacy of follow-up and the appropriateness of statistical analyses. We adapted this checklist to add an item addressing participant sampling and by adding guidance specific to COVID-19 studies. When assessing the representativeness of the study population, we considered age, sex, comorbidity rates, and indicators of COVID-19 severity (*eg*, proportion requiring ICU care). Considering these criteria, we assigned a summary risk of bias score (low, moderate, or high) to individual studies.

SYNTHESIS

We developed summary tables for data from the primary studies to evaluate the similarity in designs and study populations and to describe the pattern of outcomes reporting. Because we extracted summary data from studies (*eg*, mean age) and did not have access to the primary data, we describe study characteristics for the median study (*eg*, the median average age reported across studies). We include new data on all outcomes except for home oxygen use, where no new data were reported. When studies reported prevalence estimates without 95% confidence intervals (95% CI), we calculated the 95% CI using the Wilson method utilizing the numerator and denominator counts.³⁶ Next, we determined the feasibility of quantitative synthesis (*ie*, meta-analysis) to estimate summary effects. We planned to aggregate outcomes when there were at least 3 studies with the same outcome but concluded that studies were too heterogeneous for meaningful meta-analysis. Studies varied importantly by illness severity (*eg*, oxygen requirement, intensive care unit stay), and patients' comorbid medical conditions. Further, 1 large study³⁷ included data from ~25% of US hospitals and we could not confirm that these data did not overlap with data reported in other studies.

We narratively synthesized studies, reporting medians and the range of values for eligible outcomes. We emphasized evidence from higher-quality studies with more precise estimates of effect and data from VHA hospitals because of their relevance to our stakeholders. A narrative synthesis focuses on documenting and identifying patterns in outcome effects across conditions and interventions. We analyzed potential reasons for inconsistency in treatment effects across studies by evaluating differences in the study population, outcome definitions, and ROB. We computed a certainty of evidence using the Grading of Recommendations Assessment, Development and Evaluation (GRADE) approach.³⁸ A summary rating of high, moderate, low, or very low certainty of evidence was assigned after discussion by 2 investigators. Although the GRADE process typically assigns an initial rating of low certainty of evidence to estimates from observational designs, GRADE allows for, and we used, an initial rating of moderate certainty because observational designs are the best match to our study questions. Key GRADE terminology is defined in Appendix B.

LIVING REVIEW

This is the first report update from this living review. We plan to update our review approximately every 3 months through August 2022, or until our conclusions are supported by moderate certainty of evidence and we do not expect new evidence to substantially change our conclusions. Our data synthesis plan may change if future evidence allows. Surveillance was conducted by searching for other relevant systematic reviews or large studies that fit our criteria. Surveillance findings are indicated in the results.

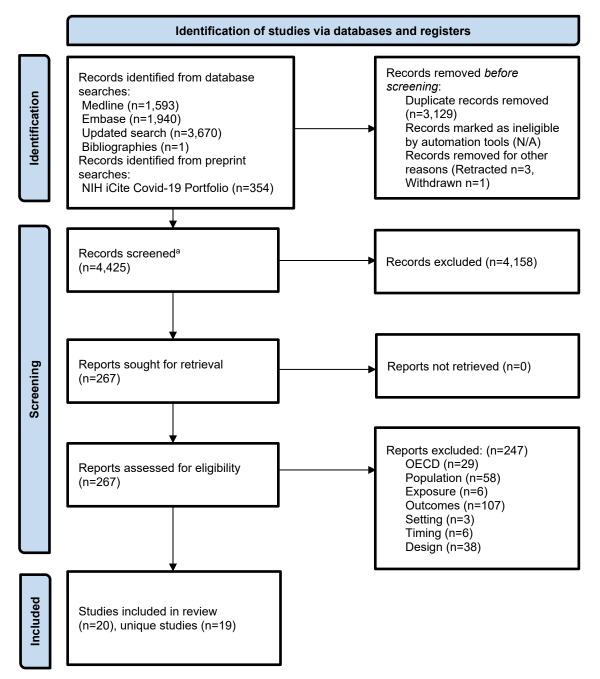
PEER REVIEW

A draft version of this report was reviewed by technical experts and clinical leadership. A transcript of their comments and our responses is in Appendix C.

RESULTS

We identified 4,425 articles through searches of MEDLINE (via Ovid), Embase, and the NIH iCite COVID-19 Portfolio server (Figure 1). After applying inclusion and exclusion criteria to titles and abstracts, 267 articles remained for full-text review. Of these, 19 unique studies were retained for data abstraction and 247 were excluded (Appendix D). All studies were cohort studies conducted in the United States, Europe, or Asia; 18 were retrospective, and 1 was a prospective cohort study. One study was conducted in the VA.

Figure 1. PRISMA Literature Flow Diagram²⁹



^a Search results from Medline (1,531), Embase (581), updated Medline search (1,967), manually identified (1), and preprints (345) were combined.



The 19 eligible studies (Table 2) reported on cohorts hospitalized early in the COVID-19 pandemic. Enrolled patients were generally older adults (median age 62; range 55 to 70) and most frequently male (median 44% female; range 5% to 78%). Comorbidities associated with poor outcomes when reported to occur are as follows: hypertension 41%, obesity 36%, and diabetes mellitus 27%. The proportion receiving intensive care varied from 7% to 54.8%, and 1 additional study was limited to patients who were tracheally intubated³⁹ suggesting important differences in illness severity across studies. Discharge disposition and hospital readmission were the most commonly reported outcomes.

None of the identified studies measured longer-term health care utilization (*ie*, \ge 3 months) after discharge. Nine studies reported on over 1,000 patients, and 1 low ROB study conducted by the CDC³⁷ reported on >100,000 patients, yielding precise estimates for reported outcomes. One study reported readmission rates from the Department of Veterans Affairs Health Care System.⁴⁰

Study Characteristic	Results		
Study designs ^a			
Prospective cohort	1 study		
Retrospective cohort	18 studies		
Countries	USA: 14 studies		
	Europe: 3 studies		
	Asia: 2 studies		
Patients enrolled, total	132,004		
Median (range)	1062 (200, 106543)		
Enrollment timing			
• By May 31, 2020	16 studies		
• By July 20, 2020	3 studies		
Major eligibility criteria			
Hospitalization ^b	17 studies		
Survived to discharge	1 study		
• IMV	1 study		
Patient characteristics ^c			
 Mean age (median study, range) 	62 (56, 70) (16 studies)		
• Female % (median study, range)	44.1% (4.9%, 78.2%)		
• Race % (n=14) (median study, range)	White: 30% (11%, 54%)		
	Black: 26% (7%, 87%)		
	Hispanic: 27% (4%, 68%)		
	Asian: 4% (1%, 13%)		
	Other: 10% (3%, 31%)		
ICU stay % (median study, range)	21.6% (7%, 100%) (16 studies)		
• Length of stay (median study days, range)	7.8 (5, 17) (16 studies)		
Common comorbidities (median, range)			

Table 2. Evidence Profile (n = 19)



Study Characteristic	Results			
o Hypertension	41.3% (4%, 76.7%) (15 studies)			
 Obesity 	35.8% (1%, 93%) (11 studies)			
 Diabetes mellitus 	26.5% (2%, 43.9%) (16 studies)			
 Immunocompromised 	2.9% (0.6%, 13%) (6 studies)			
 Chronic kidney disease 	9.9% (0.6%, 29.5%) (12 studies)			
Follow-up duration for hospital readmission (days) ^d	Median 30 (range 14 to 62) (7 studies)			
Outcomes reported				
Discharge disposition: Home	14 studies			
 Discharge disposition: SNF 	8 studies			
Discharge disposition: Hospice	4 study			
Readmission	8 studies			
ED visit	3 studies			
Home health	3 studies			
Mobility aids	1 study			
Other	12 studies			
Risk of bias	12 studies low			
	5 studies unclear			
	2 studies high			

^a!ncludes studies classified as "observational".

^bOne study⁴¹ included ambulatory (5.7%) or hospitalized (94.3%) patients.

^cStudies report medians/means for the study participants; thus, we report the median (IQR) of these average values. ^dEight studies report hospital readmission but only 7 reported the follow-up duration.

Abbreviations. ED = emergency department; IMV=invasive mechanical ventilation; ICU = Intensive care unit; SNF = Skilled Nursing Facility

KEY QUESTION: Among adults hospitalized with COVID-19 and discharged, what is the prevalence of short-term (< 3 months) and long-term (≥ 3 months) health care use?

Key Points

- Nineteen cohort studies, conducted early in the pandemic, reported on 132,004 patients discharged after hospitalization for COVID-19.
- Most patients were discharged home, but a substantial proportion of patients were discharged to either a skilled nursing facility (median 14.1%; range 8.1% to 19.8%) or rehabilitation facility. Discharge to rehabilitation facilities was reported in aggregate with other disposition statuses, and thus rates for rehabilitation facilities alone are not available.
- Home health care services were used commonly after discharge (median 24.2%; range 11.5% to 24.7%), but the services varied importantly across studies and were highest in studies that defined these services broadly. After discharge, 4.9% (range 2.0% to 19.9%) of patients were readmitted to the hospital during a median of 30-day (range 14 to 62) follow-up. A VA study using a national database reported a high 60-day readmission rate (19.9%).



• After discharge, 3.6% (range 3.2% to 7.4%) of patients had an emergency department visit.

Study Characteristics

To contextualize the reported outcomes and understand their applicability to current cohorts, we examined studies for detailed descriptions of illness severity and treatment regimens in addition to patient demographics, comorbidities, and level of care. These data were inconsistently reported. The median proportion of patients intubated was 13.0% (range 5.1% to 100%), but extracorporeal membrane oxygenation use, supplemental oxygen use, and efficacious drug treatments such as remdesivir, convalescent plasma, and monoclonal antibodies were reported infrequently. Six studies reported use of systemic steroids, ranging from 8.8% to 78.1%. Detailed study characteristics are reported in Table 3.

Table 3. Study Characteristics

Study Data Source Country	Cohort Study N Enrollment Dates	Eligibility Criteria	Demographics	Comorbidities (%)	Level of care: ICU % Intubated %	Outcomes (Timing)	Risk of Bias Funding Conflicts
Atalla, 2021 ⁴² EHR: 1	Retrospective cohort N=339; 279	Hospitalized PCR Positive	Median Age: 61 (IQR 49 to 74) Women: 43.7%	CKD: 10.6% DM2: 33.3% BMI>30: 39.8%	ICU: 33% Intubated: 18.9%	-Hospital readmission to same hospital	Low risk of bias Funding: None
hospital	Dates:	COVID-19	Race: White: 42.8%	HTN: 45.4% Immunocompromised:		(30 days after	reported
USA	3/1/2020- 4/19/2020		Black: 16.2% Hispanic: 37.2% Asian: 1.2% Other: 2.7% Admitted from SNF: NR	NR		discharge)	Conflicts: None reported
Bahl, 2020 ⁴³	Retrospective cohort	Hospitalized	Median Age: 59 (IQR 45 to 70)	CKD: 3.7% DM2: 26.7%	ICU: 14.4% Intubated:	-Skilled nursing facility	Low risk of bias
EHR: 8 hospitals in regional	N=1,461; 1,134 Dates:	PCR Positive COVID-19	Women: 48% Race: White: 27.1%	BMI>30: 59.7% HTN: 48.6% Immunocompromised:	7.9%	-Discharged home	Funding: None reported
system USA	3/1/2020- 3/31/2020		Black: 65.2% Hispanic: NR Asian: 1.4%	0.6%		-Hospice	Conflicts: None reported
			Other: 6.3% Admitted from SNF: NR			(At discharge)	
Donnelly, 2021 ⁴⁰	Retrospective cohort	Hospitalized	Median Age: 70 (IQR 62 to 76)	CKD: NR DM2: NR	ICU: 22.3% Intubated:	-Hospital readmission to	Low risk of bias
VA Corporate	N=1,775; 1,775	Diagnosed during	Women: 4.9% Race:	BMI>30: NR HTN: NR	5.1%	VA hospitals	Funding: VA HSR&D
Data Warehouse: 132 VA hospitals	Dates: Admitted 3/1/20- 6/1/2020	hospitalization or -14 to +7 days following hospitalization	White: 43.8% Black: 50.2% Hispanic: NR Asian: NR	Immunocompromised: NR		(60 days after discharge)	Conflicts: None appear pertinent

Study Data Source Country	Cohort Study N Enrollment Dates	Eligibility Criteria	Demographics	Comorbidities (%)	Level of care: ICU % Intubated %	Outcomes (Timing)	Risk of Bias Funding Conflicts
USA			Other: 6.0% Admitted from SNF: NR				
Fernandes, 2021 ⁴⁴ Discharge summaries (unstructured free text): 2 hospitals USA	Retrospective cohort N=1,737; 1,494 Dates: 3/10/2020- 6/30/2020	Hospitalized Positive COVID- 19 test	Median Age: 62 (18.2 SD) Women: 45.4% Race: White: 44.6% Black: 16.4% Hispanic: 4.0% Asian: 3.9% Other: 31.0% Admitted from SNF: NR	CKD: NR DM2: NR BMI>30: NR HTN: NR Immunocompromised: NR	ICU: NR Intubated: NR	 -Inpatient rehabilitation -Skilled nursing facility -Discharged home (At discharge) 	Low risk of bias Funding: Glenn foundation for Medical Research and American Federation for Aging Research; American Academy for Sleep Medicine, Football Players Health Study, Department of Defense through subcontract
Frontera, 2021 ⁴⁵ Prospectively collected data using case report forms, EHR review,	Retrospective cohort N=4,491; 3,489 Dates: 3/10/2020- 5/20/2020	NA PCR Positive COVID-19	Mean Age: 64 (Not calculable) Women: 41.9% Race: White: 47.1% Black: 15.7% Hispanic: NR Asian: 7%	CKD: 11.1% DM2: 26.2% BMI>30: NR HTN: 38.1% Immunocompromised: NR	ICU: 21.8% Intubated: 22%	-Acute inpatient rehab or subacute rehab -Skilled nursing facility	High risk of bias Funding: NIH grants and University of Pittsburgh CTSI award

COVID-19 Post-hospitalization Health Care Utilization

Evidence Synthesis Program

Study Data Source Country	Cohort Study N Enrollment Dates	Eligibility Criteria	Demographics	Comorbidities (%)	Level of care: ICU % Intubated %	Outcomes (Timing)	Risk of Bias Funding Conflicts
ICD10 codes: 4 hospitals			Other: 30.2% Admitted from SNF: NR			-Discharged home	Conflicts: None reported
USA						-Long-term acute care hospital	
						(At discharge)	
Fumagalli, 2020 ⁴⁶	Retrospective cohort N=516, 314	Hospitalized PCR Positive	Mean Age: 64 (12 SD) Women: 34.3% Race: NR	CKD: NR DM2: 27.8% BMI>30: NR	ICU: NR Intubated: 10.9%	-Skilled nursing facility	Unclear risk of bias
Electronic chart: 2 hospitals	Dates: 2/22/2020-	COVID-19	Admitted from SNF: NR	HTN: 29.6% Immunocompromised: NR		-Discharged home	Funding: None reported
Italy	4/10/2020					(At discharge)	Conflicts: None reported
Hyman, 2020 ³⁹	Retrospective cohort	NR	Median Age: 65 (IQR 56 to 72)	CKD: 9.2% DM2: 23.7%	ICU: 100.0% Intubated:	Skilled nursing facility	Low risk of bias
	N=755; 234	PCR Positive	Women: 36%	BMI>30: 49.5%	100.0%		Funding:
EHR: 5 hospitals	Dates: 1/30/2020-	COVID-19	Race: White: 19.7% Black: 23.6%	HTN: 33.1% Immunocompromised:		-Discharged home	Institute for Critical Care Medicine, Icahn
USA	4/30/2020		Hispanic: 29.8% Asian: 5%	NR		-Discharged to other/unknown	SOM Mt Sinai, NY
			Other: 21.9% Admitted from SNF: NR			(At discharge)	Conflicts: None reported
Jeon, 2020 ⁴¹	Retrospective cohort	Hospitalized (94.3%) or ambulatory	Categorical Age: 0-19: 431	CKD: 0.6% DM2: 8%	ICU: NR Intubated:	-Hospital readmission to	Unclear risk of bias
Claims data: All hospitals	N=7,590; 7,157	5.7%	20-39: 2629 40-64: 3165 >=65: 1365	BMI>30: NR HTN: 12.7%	NR	any hospital (Timepoint NR)	Funding:



COVID-19 Post-hospitalization Health Care Utilization

Evidence Synthesis Program

Study Data Source Country	Cohort Study N Enrollment Dates	N Eligibility Ilment Criteria Demographics Comorbidities (%) ICU % Intubated 9					Risk of Bias Funding Conflicts
Korea	Dates: before 5/15/2020	Laboratory confirmed COVID-19 from the Korea CDC	Women: 59.2%% Race: NR Admitted from SNF: NR	Immunocompromised: NR			A grant from Kyung Hee University and a grant from the Korean Health Technology R&D Project through the Korean Health Industry Development Institute (KHIDI), funded by the Ministry of Health and Welfare, Republic of Korea
							reported
Johnson, 2020 ⁴⁷	Retrospective cohort	Hospitalized	Mean Age: 69.6 (14.1 SD)	CKD: NR DM2: NR	ICU: 54.8% Intubated:	-Discharged home	High risk of bias
Cleveland Clinic	N=312; 290 Dates:	Positive COVID 19 test	Women: 45.8% Race: White: 45.8%	BMI>30: NR HTN: NR Immunocompromised:	NR	-Hospice	Funding: None reported
research data registry: Any of 11 hospitals in	Discharged by 6/10/2020		Black: 41% Hispanic: NR Asian: NR	NR		-Skilled nursing facility or rehab	Conflicts: None reported
health care system			Other: 5.1% Admitted from SNF: NR			(At discharge)	
USA							

Study Data Source Country	Cohort Study N Enrollment Dates	Eligibility Criteria	Demographics	Comorbidities (%)	Level of care: ICU % Intubated %	Outcomes (Timing)	Risk of Bias Funding Conflicts
Lavery, 2020 ³⁷ Premier Healthcare Database (EHR and administrative data): 865 medical facilities USA	Retrospective cohort N=126,137; 106,543 Dates: 3/2020- 7/2020	Hospitalized ICD10 U07.1 (COVID-19- Virus identified) or B97.29	Categorical Age: age<18: 0.9% 18-49: 24.7% 50-64: 28.1% 65-74: 20.2% >=75: 26% Women: 47.9% Race: White: 39% Black: 23.2% Hispanic: 21.3% Asian: 2.9% Other: 10.3% Admitted from SNF: 4.7%	CKD: 21.0% DM2: 27% BMI>30: 27% HTN: NR Immunocompromised: NR	ICU: 15% Intubated: 13%	-Skilled nursing facility -Discharged home -Home health -Hospice -Hospital readmission to same hospital (60 days after discharge)	Low risk of bias Funding: CDC Conflicts: None reported
Loerinc, 2021 ⁴⁸ EHR: 1 hospital USA	Retrospective cohort N=310; 310 Dates: 3/26/2020- 4/21/2020	Hospitalized PCR Positive COVID-19	Median Age: 58 (Range 23 to 99) Women: 51.0% Race: White: 18.4% Black: 69.0% Hispanic: 3.9% Asian: NR Other: 8.7% Admitted from SNF: NR	CKD: 18.7% DM2: 18.7% BMI>30: 44.5% HTN: 64.5% Immunocompromised: 3.8%	ICU: 21.6% Intubated: 13.5%	-Skilled nursing facility -Discharged home -Home health -ED visit -Hospital readmission to same hospital (30 days after discharge)	Low risk of bias Funding: None reported Conflicts: None reported

Study Data Source Country	Cohort Study N Enrollment Dates	Eligibility Criteria	Demographics	Comorbidities (%)	Level of care: ICU % Intubated %	Outcomes (Timing)	Risk of Bias Funding Conflicts
Matsunaga, 2020 ⁴⁹	Observational N=2,638; 2,000	Hospitalized Positive COVID-	Median Age: 56 (IQR 46 to 71) Women: 41.1%	CKD: NR DM2: 16.7% BMI>30: 5.5%	ICU: 10.7% Intubated: 8.4%	-Discharged home	Unclear risk of bias
Nationwide inpatient registry:277 health care facilities	Dates: 3/2/2020- 7/7/2020	19 test	Race: NR Admitted from SNF: NR	HTN: 15.0% Immunocompromised: 3.7%		-Long-term care facility	Funding: Health and Labor Sciences Research Grant
Japan							Conflicts: Reported but not relevant
Parra, 2020 ^{50,51}	Retrospective cohort	Hospitalized	Median Age: 64 (IQR 54 to 75) Women: 36%	CKD: NR DM2: 2%	ICU: 7% Intubated:	-Readmission to same hospital	Unclear risk of bias
EHR: 1 hospital	N=1368; 1368 discharged	Laboratory confirmed COVID-19	Race: NR Admitted from SNF: NR	BMI>30: 1% HTN: 4% Immunocompromised: 2%	NR	(3 weeks after discharge)	Funding: None reported
Spain	Dates: 2/26/2020- 4/20/2020						Conflicts: One author reported advisory for Gilead and educational activity for MSD, outside the submitted work
Roberts, 2020 ⁵¹	Retrospective cross-sectional	Hospitalized	Median Age: 61.9 (NR)	CKD: NR DM2: 33.5%	ICU: 27.4% Intubated:	-Discharged home	Low risk of bias
EHR and data registry: 2	N=230; 230	Positive test via ICD10 COVID	Women: 78.2% Race: White: 16.1%	BMI>30: 19.6% HTN: 46.5% Immunocompromised:	48.3%	-Skilled nursing facility or rehab	Funding: None reported
hospitals within health care system	Dates: 1/1/2020- 4/30/2020		Black: 16.1% Hispanic: 67.8% Asian: NR	NR		(At discharge)	Conflicts: None reported

Study Data Source Country	Cohort Study N Enrollment Dates	Eligibility Criteria	Demographics	Comorbidities (%)	Level of care: ICU % Intubated %	Outcomes (Timing)	Risk of Bias Funding Conflicts
USA			Other: NR Admitted from SNF: 19.5%				
Rodriguez- Nava 2021 ⁵²	Retrospective cohort	Hospitalized	Median Age: 66.5 (IQR 56 to 75)	CKD: 6.1% DM2: 43.9%	ICU: 23.6% Intubated:	-Discharged home	Low risk of bias
Data source not described:	N=313; 200 Dates:	PCR Positive COVID-19	Women: 44.8% Race: White: 32.5%	BMI>30: 35.8% HTN: 67.5%	15.1%	-Hospice	Funding: None reported
1 hospital	3/1/2020- 5/25/2020		Black: 33% Hispanic: 16%	Immunocompromised: 1.9%		-Long-term acute care center	Conflicts: None reported
USA			Asian: 8.5% Other: 9.9% Admitted from SNF:			(At discharge)	
Shah, 2020 ⁵³	Retrospective cohort	Hospitalized	Median Age: 60 (IQR 50 to 70)	CKD: 13.50% DM2: 39.3%	ICU: 12.1% Intubated:	-Discharged home	Low risk of bias
EHR: 3 hospitals in community health system	N=522; 430 discharged	PCR Positive COVID-19	Women: 61% Race: White: 10.7% Black: 87.2%	BMI>30: 93% HTN: 76.7% Immunocompromised: 13%	7.4%	-Discharged SNF (At discharge)	Funding: None reported Conflicts: None
USA	Dates: 3/2/2020- 5/6/2020		Other: NR Admitted from SNF: NR	1370			reported
Somani, 2020 ⁵⁴	Retrospective cohort	Hospitalized	Median Age: 65.9 (IQR 55 to 77)	CKD: 5% DM2: 15%	ICU: 18.5% Intubated:	-Readmission to any of 5 hospitals	Unclear risk of bias
EHR: 5 hospitals	N=2864; 2864 discharged	PCR Positive COVID-19	Women: 42% Race: White: 23.8% Black: 28.4%	BMI>30: NR HTN: 23% Immunocompromised: NR	10.3%	-ED visit (14 days after discharge)	Funding: NIH Conflicts: Yes
USA	Dates: 2/27/2020- 4/12/2020		Hispanic: 27.3% Asian: 4.0% Other: 13.6%			.,	(Renalytix Al and Pensieve Health; Consulting fees

Study Data Source Country	Cohort Study N Enrollment Dates	Eligibility Criteria	Demographics	Comorbidities (%)	Level of care: ICU % Intubated %	Outcomes (Timing)	Risk of Bias Funding Conflicts	
			Admitted from SNF: NR				from AstraZeneca, Reata, GLG Conulting, BioVie, Goldfinch bio; Monogram Orthopedics)	
Vilches- Moraga,	Observational N=831; 831	Hospitalized	Age < 65 y.o.: 37.9% Women: 44.4%	CKD: 29.5% DM2: 24.7%	ICU: NR Intubated:	-Skilled nursing facility	Low risk of bias	
2020 ⁵⁵ Data source	Dates: 2/27/2020-	Positive COVID- 19 test or clinical	Race: NR Admitted from SNF: 7.8%	BMI>30: NR HTN: 47.9% Immunocompromised:	NR	- Discharged home	Funding: None reported	
not reported: Network of 12 UK and 1	6/10/2020	diagnosis based on signs, symptoms and		NR		-Home health	Conflicts: None reported	
Italian site Italy and UK		supporting radiology (per author 5.5% of				-Intermediate care		
		participants)				-Residential care		
						-Sheltered care		
						(At discharge)		
Yeo, 2021 ⁵⁶	Retrospective cohort	Hospitalized	Mean Age: 56.5 (16.6 SD)	CKD: 6.3% DM2: 25.8%	ICU: NR Intubated:	-Discharged home	Low risk of bias	
EHR: 1 hospital	N=1,062; 1,062 Dates:	PCR Positive COVID-19	Women: 40.5% Race: White: 18.4%	BMI>30: 34.4% HTN: 41.3%	NR	-Skilled nursing facility or rehab	Funding: None reported	
USA	3/13/2020- 4/9/2020		Black: 7.3% Hispanic: 46% Asian: 13.2%	Immunocompromised: NR		-ED visit (Median 62 days (IQR 55, 68)	Conflicts: None reported	

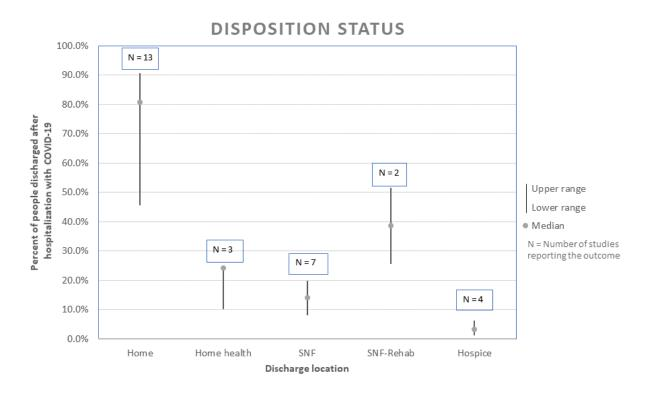
Study Data Source Country	Cohort Study N Enrollment Dates	Eligibility Criteria	Demographics	Comorbidities (%)	Level of care: ICU % Intubated %	Outcomes (Timing)	Risk of Bias Funding Conflicts
			Other: 15.1% Admitted from SNF: NR			-Hospital readmission to same hospital (Median 62 days (IQR 55, 68)	

^a Comorbidity reported for entire sample, not only those with a known discharge status.

Abbreviations: BMI=body mass index; CKD=chronic kidney disease; D/C=discharged; DM2=diabetes mellitus type 2; ED=emergency department; EHR=electronic health record; HTN=hypertension; ICU=intensive care unit; IQR=interquartile range; NHLBI=National Heart, Lung, and Blood Institute; NIH=National Institutes of Health; NR=not reported; ROB=risk of bias; SNF=skilled nursing facility; y.o.=years old

Discharge Disposition Status

Figure 2 shows the overall discharge disposition pattern. Almost all studies reported discharge to home, with fewer studies reporting other dispositions. Discharge to palliative care was not reported by any study, but discharge to hospice was reported in 4 studies. The only study conducted in the VHA did not report disposition status.





The most common disposition was discharge home; 13 studies reported this outcome.^{37,43-49,51-} ^{53,55,56} The percentage of patients discharged home differed substantially from 45.5% to 90.6% (median = 80.9%) (Figure 3). We examined studies with exceptionally high or low discharge to home rates to explore study design features (eg, eligibility criteria) or patient characteristics that could be associated with this outcome. Some variability was explained by differences in outcome definition. For example, the largest study³⁷ reported discharge to home separately from discharge to home with home health services while other studies included those discharged with home health services in the discharge to home status. Studies that had low discharge to home rates^{47,55} had the longest length of stay or restricted those eligible to older adults or those with frailty. Three studies reported post-hospitalization home health services.^{37,48,55} The percentage of patients discharged with these services ranged from 11.5% to 24.7% (median 24.2%). A multicenter European study reported the highest use of home health services (24.7%); over onehalf of the patients had mild frailty prior to admission as assessed by the Clinical Frailty Scale.⁵⁵ We included discharge to "intermediate care" in this study,⁵⁵ as their definition of services received was consistent with home health care. The rate of home health use in Loerinc et al included any home service: physical therapy/occupational therapy (13.5%), nursing care (5.2%), and/or home oxygen (13.2%), with some patients receiving more than 1 service (totals

>24.2%).⁴⁸ Other studies reporting this outcome did not explicitly include home oxygen or durable medical equipment use.

Seven studies reported the number of patients discharged to a skilled nursing facility,^{37,43-46,48,55} with the percentage ranging from 8.1% to 19.8% (median 14.1%). We included "nursing care" reported by Vilches-Moraga,⁵⁵ as their definition of services received was consistent with the level of care received at a skilled nursing facility. Two studies reported the composite category of patients discharged to a skilled nursing or rehabilitation facility (SNF-rehab).^{47,56} The number of patients utilizing SNF-rehab after discharge was substantial, ranging from 25.5% to 51.7% (median 38.6%). Several other studies reported on discharge dispositions similar to skilled nursing facilities or rehab but were treated separately due to their definition or grouping of the outcome. Roberts⁵¹ reported discharges to "SNF, another acute care institution, inpatient rehab, long-term care hospital," and Matsunaga⁴⁹ reported discharges to "long-term care facility".

Four studies reported rates of discharge to hospice care. The percentages of patients receiving this care were relatively low ranging from 1.2% to 6.2% (median 3.2%).^{37,43,47,52}

One study³⁹ that included only high severity patients—those requiring endotracheal intubation was analyzed separately. Hyman³⁹ reported the second lowest rate of patients discharged home (51.7%), comparable to the study limited to patients evaluated by a physical therapist and who had a high hospital length of stay.⁴⁷ Other disposition status for this high severity study were: discharge to a skilled nursing facilities (47.2%), or other/unknown (5.6%).

Percent [95% CI] 84.3% [82.1, 86.3] 70.4% [68.1, 72.7] 80.9% [79.6, 82.2] 86.9% [82.8, 90.2] 45.5% [39.9, 51.3] 72.0% [71.7, 72.3] 90.6% [86.9, 93.4] 88.1% [86.6, 89.4] 71.7% [65.6, 77.2] 90.0% [82.2, 93.4] 87.0% [83.5, 89.8] 54.5% [51.0, 57.9] 74.5% [71.8, 77.0]

Figure 3. Discharge Disposition Status Reported Across Studies

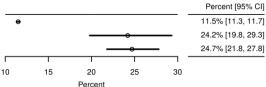
Discharged Home^a

Author, Year	Outcome	Country	ICU	ROB	Events	N							
Bahl, 2020	Home	USA	14.4%	Low	956	1134						-	
Fernandes, 2021	Home	USA	NR	Low	1052	1494				-	-		
Fronterra, 2021	Home	USA	21.8%	High	2749	3397						•	
Fumagalli, 2020	Home	Italy	NR	Unclear	273	314							
Johnson, 2020	Home	USA	54.8%	High	132	290			-				
Lavery, 2020	Home	USA	15.0%	Low	76698	106543					θ		
Loerinc, 2021	Home	USA	21.6%	Low	281	310							•
Matsunaga, 2020	Home	Japan	10.7%	Unclear	1762	2000						-	
Roberts, 2020	Home	USA	27.4%	Low	165	230				_	—		
Rodriguez-Nava, 2021	Home	USA	23.6%	Low	189	210							•
Shah, 2020	Home	USA	12.1%	Low	374	430							
Vilches-Moraga, 2020	Home	UK, Italy	NR	Low	433	795							
Yeo, 2021	Home	USA	NR	Low	791	1062							
									1		1	1	
							35	45	55	65	75	85	

5 55 65 Percent

Discharged with Home Health^b

Author, Year	Outcome	Country	ICU	ROB	Events	N	
Lavery, 2020	Home Health	USA	15.0%	Low	12223	106543	•
Loerinc, 2021	Home Health	USA	21.6%	Low	75	310	
Vilches-Moraga, 2020	Home Health	UK, Italy	NR	Low	196	795	



95

Discharged to Skilled Nursing Facility

Author, Year	Outcome	Country	ICU	ROB	Events	Ν						Percent [95% CI]
Bahl, 2020	SNF	USA	14.4%	Low	164	1134	_					14.5% [12.5, 16.6]
Fernandes, 2021	SNF	USA	NR	Low	296	1494						19.8% [17.9, 21.9]
Fronterra, 2021	SNF	USA	21.8%	High	479	3397						14.1% [13.0, 15.3]
Fumagalli, 2020	SNF	Italy	NR	Unclear	41	314						13.1% [9.8, 17.2]
Lavery, 2020	SNF	USA	15.0%	Low	16339	106543			•			15.3% [15.1, 15.6]
Loerinc, 2021	SNF	USA	21.6%	Low	25	310	_					8.1% [5.5, 11.6]
Vilches-Moraga, 2020	SNF	UK, Italy	NR	Low	74	795						9.3% [7.5, 11.5]
								1	1	1		
							5	10	15	20	25	

0 15 Percent

Discharged to Hospice

Author, Year	Outcome	Country	ICU	ROB	Events	Ν		Percent [95% CI]
Bahl, 2020	Hospice	USA	14.4%	Low	14	1134		1.2% [0.7, 2.1]
Johnson, 2020	Hospice	USA	54.8%	High	8	290		2.8% [1.4, 5.3]
Lavery, 2020	Hospice	USA	15.0%	Low	3807	106543	÷	3.6% [3.5, 3.7]
Rodriguez-Nava, 2021	Hospice	USA	23.6%	Low	13	210		6.2% [3.7, 10.3]
								1
							0 5	0
							Percent	

^a Discharged home plot shows combined discharge and discharge to home health data for Lavery et al.³⁷ ^b Discharged to home health plot shows combined home health and discharged to intermediate care for Vilches-Moraga et al.⁵⁵

Hospital Readmission and Emergency Department Utilization

Eight studies,^{37,40-42,48,50,54,56} including 1 from the VHA,⁴⁰ reported the proportion of patients who were readmitted to the hospital after an index COVID-19 hospitalization. The percentage of patients readmitted to the hospital ranged from 2.0% to 19.9% (median 4.9%; Figure 4). Readmission outcomes were assessed from 14 to 60 days; 1 study⁵⁶ followed patients longer



(median 62 days, IQR 55 to 68). The highest readmission rate (19.9%) was reported in a VA study using 60-day outcome data from 132 VA hospitals. The most common readmission diagnosis in Veterans in this cohort were COVID-19 (30.2%), sepsis (8.5%), pneumonia (3.1%), heart failure (3.1%). The COVID-19 survivors had lower readmission rates than matched Veteran survivors of pneumonia (26.1% vs 31.7%, p = 0.006) and heart failure (13.9% vs 8.8%; p < 0.001). Four other studies reported reasons for readmission with varying degrees of granularity.^{42,48,54,56} Generally, these studies found that respiratory distress, thrombotic episodes and COVID-19 were the principal readmission diagnoses. The largest study,³⁷ reporting from 865 US medical facilities, also reported a readmission rate higher than the median study (8.9%). Like the VA study, this study reported 60-day readmission rates, which likely contributes to the higher rate. Emergency room admission was reported in 3 studies (n=4,236 patients) ranging from 3.2% to 7.4% (median 3.6%).^{48,54,56}

Figure 4. Hospital Readmission and ED Utilization Reported Across Studies

Author, Year	Outcome	Country	ICU	ROB	Events	N							Percent [95% CI]
Atalla, 2021	Readmission	USA	33.0%	Low	19	279							6.8% [4.4, 10.4]
Donnelly, 2021	Readmission	USA	22.3%	Low	354	1775							19.9% [18.2, 21.9]
Jeon, 2020	Readmission	Korea	10.5%	Unclear	328	7157		÷					4.6% [4.1, 5.1]
Lavery, 2020	Readmission	USA	15.0%	Low	9504	106543			θ				8.9% [8.8, 9.1]
Loerinc, 2021	Readmission	USA	21.6%	Low	16	310			_				5.2% [3.2, 8.2]
Parra, 2020	Readmission	Spain	7.0%	Unclear	61	1368		 -					4.5% [3.5, 5.7]
Somani, 2020	Readmission	USA	18.5%	Unclear	56	2864	+						2.0% [1.5, 2.5]
Yeo, 2021	Readmission	USA	NR	Low	48	1062		 -					4.5% [3.4, 5.9]
								1	1	1	1		
							0	5	10	15	20	25	
									Per	cent			
Emergency D	epartment Uti	lization											
Author, Year	Outcome	Country	ICU	ROB	Events	N							Percent [95% CI]
Loerinc, 2021	ED visit	USA	21.6%	Low	10	310		_	0	_			3.2% [1.8, 5.8]
Somani, 2020	ED visit	USA	18.5%	Unclear	103	2864							3.6% [3.0, 4.3]
Yeo, 2021	ED visit	USA	NR	Low	79	1062						-	7.4% [6.0, 9.2]
										-			
							0			5		10	

Surveillance

Our surveillance methods identified another systematic review protocol⁵⁷ and 2 other systematic reviews^{31,32} that were published addressing COVID-19 hospital readmissions. Although both reviews conducted searches more recently than our report (March 2021 and August 2021), neither identified any additional studies meeting our eligibility criteria. In addition to these systematic reviews, we identified 2 large studies that examined rehospitalization in patients before the Delta wave, published after our search date, that are relevant to our research question.

The first study examined the rate of organ dysfunction after COVID-19 hospitalization while also collecting readmission rates using claims data.⁵⁸ The authors found that 29.4% of patients were readmitted out of 47,780 individuals hospitalized for COVID-19 in the UK at a mean of 140 days follow-up. To compare their results to the VA study described above, authors restricted follow-up to 60 days and found a readmission rate of 23%, similar to the 19.9% readmission rate reported by Donnelly.⁴⁰ The second study, by Verna et al,⁵⁹ examined factors related to 30-day




COVID-19 readmission and inpatient mortality in almost 30,000 patients drawn from claims data in 40 states. Authors found that of all patients hospitalized for COVID-19, only 3.6% of patients were readmitted.

Risk of Bias

The overall ROB assessment along with the 12 domain criteria are summarized in Figures 5 and 6. Twelve studies^{37,39,40,42-44,48,51-53,55,56} were rated low ROB, 5 studies^{41,46,49,50,54} were unclear ROB,⁵⁴ and 2 studies^{45,47} had high ROB. Two studies, reported as either a research letter⁴⁰ or a Morbidity and Mortality Weekly Report,³⁷ lacked some of the detail of full-length journal publications. The approach to population sampling and follow-up were frequently considered to be sources of bias because of concerns about representativeness of study populations and loss to follow-up. Specifically, we assessed ROB as elevated when studies collected data from a single hospital. Similarly, we assessed ROB as elevated when studies had incomplete follow-up or did not report the numbers lost to follow-up, did not address missing data, or did not report adequate follow-up times for the readmission or ED use to occur. Since these studies were non-comparative, some elements of the JBI checklist, such as confounding factors, were not applicable.





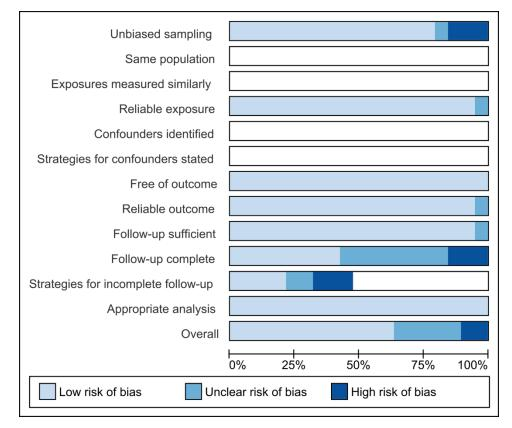


Figure 6. Risk of Bias Assessment Across Included Studies

DISCUSSION

Most patients hospitalized with COVID-19 were discharged home without post-hospitalization rehabilitation services or skilled nursing care. However, a substantial minority were discharged to a skilled nursing facility, a rehabilitation center, or home with home health services. Shortterm hospital readmission rates were modest but lower than typically observed for common debilitating medical illnesses such as congestive heart failure⁶⁰ or pneumonia, another acute infectious illness.⁶¹ Respiratory distress, thrombotic episodes, and COVID-19 were the most common reasons for readmission. A national VA study had the highest readmission rate, suggesting Veterans may be at greater risk of readmission compared to non-Veterans, although hospitalization was tracked for a longer period than most other included studies. This study did not measure readmissions to non-VA hospitals, suggesting that readmissions rates may have been higher than reported. Veterans using the VHA also tend to be male, older, and have more comorbidities, predisposing them to higher risk of rehospitalization.⁷⁻⁹ Veterans and other higher-risk patients may require ongoing monitoring or tailored rehabilitation and medical care plans post-discharge to reduce their risk of rehospitalization. Health care systems, particularly the VA, will need post-acute care services, including home health and rehabilitation capacity to support patients' needs following discharge and to reduce rehospitalization rates.

Other outcomes, including oxygen and durable medical equipment use, were reported infrequently, and no studies reported utilization at longer-term time points (*ie*, longer than 3 months after discharge). Each study enrolled patients early in the pandemic. Three of the studies were conducted in Europe, which experienced high rates of COVID-19 early in the pandemic compared to the United States.⁶² Treatments (corticosteroids, remdesivir, patient positioning) were poorly reported and have advanced since the studies included in this report—and will continue to advance with time. Similarly, there was marked heterogeneity in patient comorbidities, reasons for readmission, factors associated with readmission, and follow-up time frames across studies. Over the course of the pandemic, improved knowledge about COVID-19 treatments including new antiviral development, vaccinations, and patient management have likely reduced hospital length of stay and improved survivorship. Increased survivorship has the potential to lead to an increased need for post-acute health care, but more recent studies are needed.

Since the publication of our original report, the number of studies has increased substantially and so have our ratings of the certainty of evidence. Certainty of evidence is rated moderate to high for all outcomes except home health and home oxygen (Table 4). Two outcome categories (palliative care and mobility aids) were not reported. Inconsistency was a concern for some outcomes due to unexplained variability in the outcomes reported. The small number of studies did not support statistical analysis for publication bias.

Outcome	Number of Studies (Patients)	ROB/Quality	Inconsistency	Indirectness	Imprecision	Publication Bias	Median Effect Size/Outcome (Range)	Certainty of the Body of Evidence
Discharged home	13 (118,301)	Not serious	Serious	Not serious	Not Serious	Undetected	Median 80.9% (45.5%, 90.6%)	⊕⊕⊕⊖ Moderate
Home health	4 (107,648)	Not serious	Serious	Not serious	Not Serious	Undetected	Median 24.2%; (11.5%, 24.7%)	⊕OOO Low
Home oxygen	1 (310)	Not serious	Not Serious	Not serious	Serious	Undetected	NA	⊕⊖⊖⊖ Low
Skilled nursing facility	7 (114,079)	Not serious	Not Serious	Not serious	Not Serious	Undetected	Median 14.1% (8.1%, 19.8%)	⊕⊕⊕⊕ High
Hospice	4 (108,117)	Not serious	Not serious	Not serious	Not serious	Undetected	Median 3.2% (1.2%, 6.2%)	⊕⊕⊕⊕ High
Readmission to hospital	8 (121,358)	Not serious	Serious	Not serious	Not Serious	Undetected	Median 4.9% (2.0%, 19.9%)	⊕⊕⊕⊖ Moderate
ED visits	3 (4,236)	Not serious	Not serious	Not serious	Serious	Undetected	Median 3.6% (3.2%, 7.4%)	⊕⊕⊕⊖ Moderate

OUR FINDINGS IN CONTEXT WITH OTHER STUDIES AND EVOLVING LITERATURE

Since our original report, another systematic review protocol⁵⁷ and 2 other systematic reviews^{31,32} were published addressing COVID-19 hospital readmissions. The reviews failed to meet many of the AMSTAR-2 quality criteria and did not identify additional studies that met our eligibility criteria. In contrast, our review adheres closely to the AMSTAR-2 quality criteria and the PRISMA 2020 reporting guidelines.²⁹ Our literature surveillance also identified 2 large studies published after our search date that are relevant to our research question. These 2 studies add to the growing literature exploring outcomes after COVID-19 hospitalization but only explore rehospitalization rates. If these data had been included in our summary estimates, they would have affected median outcomes minimally ($\leq 0.03\%$).

CLINICAL AND POLICY CONTEXT

COVID-19 hospitalization leads to the use of common post-acute medical services. Our review suggests that health systems should plan for a measurable demand for post-acute care in a skilled nursing or rehabilitation facility, around 14% of patients. Since these care facilities house many of our most vulnerable patients, policies to avoid introduction of COVID-19, including introduction by those transferred from hospital, will need careful attention. Relatively low readmission rates are good news since hospitals have been near or at capacity during "peak COVID-19" (November 2020 to February 2021). Further, readmission for other illnesses is associated with higher mortality rates than the index hospitalization, making prevention of readmission, suggesting that the VA may face a larger portion of patients being readmitted compared to the civilian population.

High rates of medical utilization after COVID-19 hospitalization can lead to increased health care costs. Although not an objective for this review, some studies attempted to identify patient factors related to outcomes. In the VA study,⁴⁰ older age was associated with readmission in an analysis that did not control for other risk factors. In the large CDC study,³⁷ discharge to a SNF or requiring home health services were independently associated with readmission. Older age, and certain chronic medical comorbidities, were also associated with higher readmission rates. A published systematic review protocol (PROSPERO CRD42021232324)⁵⁷ aims to identify factors related to readmission after an index hospitalization. If studies identify a consistent set of risk factors for readmission or develop a predictive model, it could help health systems target resources to those at highest risk and intervene to prevent readmission. The VA and other health systems should consider treatments after hospitalization to address COVID-related symptoms and potentially reduce avoidable health care utilization and rehospitalization. Interventions including but not limited to home health care, medication, assistive devices, and respiratory, physical, or occupational therapy could reduce the risk of future medical utilization including rehospitalizations. For example, ample evidence suggests that exercise-based interventions focused on functional limitations can reduce rehospitalization rates in other patients, which may translate to patients who have suffered from a COVID-19 hospitalization.^{18-20,27}

APPLICABILITY

Of the included studies, 15 were conducted in the United States, 3 in Europe, and 2 in Asia with health systems generally applicable to our health system. While the health systems are generally similar, variability in availability of resources due to a range of factors such as insurance, infrastructure, and COVID-19 infection rates are likely to affect service utilization across different health systems. We identified 1 VA study that reported 60-day readmission rates higher than other studies.⁴⁰ This study's cohort examined Veterans who were hospitalized for COVID-19 and appeared to have similar characteristics to other Veteran cohorts.⁷⁻⁹ Compared to the other studies included, the VA study had older patients, a higher rate of comorbidities, and a much higher rate of male patients—all characteristics associated with hospitalization and likely part of the reason for the disparity in rehospitalization rates between Veterans and other patient populations.⁷⁻⁹ The VA serves a population with higher comorbidities who may have greater needs post-hospitalization. As a result, some of the included studies may not be fully generalizable to the VA population.

These studies were all conducted early in the pandemic. COVID-19 treatments and patient management strategies have evolved since then including the development and implementation of vaccines and anti-viral medications, which might affect our outcomes in uncertain ways (*eg*, some might have milder illness and less need for services, others who might have died will now survive and potentially need higher-level services after discharge). At the time these studies were performed, staffing shortages were common and the delivery of home-based care was abruptly changing. The use of telehealth, visiting staff, and mobile phone applications for support rapidly expanded, which, depending on availability of resources, could impact home health use post-discharge. In addition, decisions to admit and/or transfer to SNF-rehab facilities are partially dependent upon bed availability, which may have been more limited than usual when these studies were conducted. The median age of enrolled patients was 62, and 44.1% were women. Since the VA serves a higher proportion of men, and men tend to have worse COVID-19 outcomes, results from these studies may be skewed to better outcomes than we might observe in Veterans.

LIMITATIONS IN BODY OF EVIDENCE

Cohort studies are the appropriate design to address our question. However, we noted a few common design limitations, including that most studies were retrospective designs, samples may not have been representative of the overall population of patients hospitalized for COVID-19 infection, and utilization outcomes were short term. Few studies reported the proportion of patients admitted from a SNF or other supported care living arrangements (*eg*, assisted living). Readmission and ED visit outcomes were typically captured only if the patient returned to the discharge hospital; thus, these rates may be systematically underestimated. Misclassification of disposition status is also possible if studies did not use consistent definitions to classify health care institutions (*eg*, as a skilled nursing facility). There was significant variability in studies' reporting of outcomes, and often patient characteristics or outcomes of interest were not reported. For example, discharge to skilled curing facilities, Hispanic and Asian race, and some comorbidities were frequently not reported. Some outcomes of interest were addressed infrequently (*eg*, home health) or not at all (*eg*, durable medical equipment). Further, it is possible that outcomes may vary depending on vaccination status, but these studies occurred prior to the first COVID-19 vaccine approval.

LIMITATIONS OF REVIEW

This is a currently evolving literature and we only captured studies from early cohorts (*eg*, patient enrollment occurred between March and July 2020). Given that this is a nascent field, searching and identifying eligible studies is challenging because disposition status is often reported in studies designed for other purposes. It is possible that we may have missed some potentially relevant studies as a result, and our search is current only through February 2021. In addition, GRADE ratings were developed for reviews and guidelines that examine alternative management strategies or interventions and are not ideally suited to non-comparative studies. Also, GRADE ratings are more challenging to make in the absence of summary estimates from meta-analysis. Although we applied the GRADE concepts to evaluate the certainty of evidence, these ratings should be considered somewhat cautiously.

KNOWLEDGE GAPS/KEY UNANSWERED QUESTIONS/NEXT STEPS FOR RESEARCH

Organized by PICOTS, we outline knowledge gaps and study designs to address these gaps (Table 5). In addition, the VHA now has substantial experience with COVID-19. The VHA could address key gaps in knowledge by using its talented HSR&D investigators and sophisticated databases to build on the study by Donnelly et al⁴⁰ and examine a broader array of outcomes in Veterans cared for in the VHA. Although beyond the scope of this review, our estimates of post-acute care service needs could be used to project post-acute care services needed for the VA population. Operational partners also identified a need to understand if the post-hospital needs for patients with COVID-19 differed in quantity, duration, or mix of services than matched patients hospitalized for non-COVID-19 indications.

Evidence Gap	Reason	Type of Studies to Consider
Population		
 Samples with newer variants of SARS-CoV-2 Samples with current guideline concordant care, including those with breakthrough infections 	Insufficient Information	 Cross-sectional Prospective cohort Retrospective cohor
Interventions		
 Studies did not consistently report medication/treatment used during hospitalization, including dosage Studies did not report rehabilitation services provided during hospitalization Few studies specified the type, frequency, and dose of home-based health services post-hospitalization <i>Comparators</i> 	Insufficient Information	 Cross-sectional Prospective cohort Retrospective cohor
N/A		
Outcomes		
• Limited information on functional outcomes at the time of discharge	Insufficient Information	 Cross-sectional Prospective cohort Retrospective cohort

Table 5. Evidence Gaps and Future Research



Evidence Gap	Reason	Type of Studies to Consider
 No information on the duration of stay or outcomes of patients discharged to health care institutions (<i>eg</i>, skilled nursing facility) 		
 Emphasis was on short-term utilization 		
 Incomplete recording for several studies 		
 Only 1 study reported use of physical or occupational therapy services post-discharge 		
Setting		
 All enrollment time periods occurred early in the pandemic 	Insufficient Information	Cross-sectionalProspective cohortRetrospective cohort

CONCLUSIONS

There is substantial and growing research exploring the rates of health care utilization after hospitalization for COVID-19. There is moderate-certainty evidence that after COVID-19 hospitalization a substantial portion of patients will require further medical care and services including hospice, rehospitalization, skilled nursing or rehabilitation facility admission. Although the certainty of evidence is lower, about 1 in 8 patients will require home health care. Reassuringly, short-term readmission rates appear modest, although they were higher in 1 national study of Veterans. These findings strongly suggest that policy makers and health systems should prepare rehabilitation, home health, and medical services for patients after hospitalization for COVID-19.

REFERENCES

- Valencia DN. Brief Review on COVID-19: The 2020 Pandemic Caused by SARS-CoV-2. Cureus.12(3): e7386. doi:10.7759/cureus.7386 (March 24, 2020).
- Chen N, Zhou M, Dong X, et al. Epidemiological and clinical characteristics of 99 cases of 2019 novel coronavirus pneumonia in Wuhan, China: a descriptive study. *Lancet*. 2020;395(10223):507-513.
- 3. Centers for Disease Control and Prevention (CDC). Trends in Number of COVID-19 Cases and Deaths in the US Reported to CDC, by State/Territory. Available at: <u>https://covid.cdc.gov/covid-data-tracker/#trends_dailytrends</u>. Accessed November 20, 2020.
- 4. Mandal S, Barnett J, Brill SE, et al. 'Long-COVID': a cross-sectional study of persisting symptoms, biomarker and imaging abnormalities following hospitalisation for COVID-19. *Thorax*. 2020;10:10.
- 5. Long COVID: let patients help define long-lasting COVID symptoms. *Nature*. 2020;586(7828):170.
- 6. Simpson R, Robinson L. Rehabilitation After Critical Illness in People With COVID-19 Infection. *Am J Phys Med Rehabil*. 2020;99(6):470-474.
- 7. Garg S, Kim L, Whitaker M, et al. Hospitalization Rates and Characteristics of Patients Hospitalized with Laboratory-Confirmed Coronavirus Disease 2019 — COVID-NET, 14 States, March 1–30, 2020. *MMWR Morb Mortal Wkly Rep.* 2020;69:458-464.
- 8. National Center for Health Statistics. *Health, United States, 2016: With Chartbook on Long-term Trends in Health.* Hyattsville (MD): National Center for Health Statistics (US); 2017.
- 9. Freid VM, Bernstein AB, Bush MA. Multiple chronic conditions among adults aged 45 and over: trends over the past 10 years. *NCHS Data Brief*. 2012(100):1-8.
- Tenforde MW, Kim SS, Lindsell CJ, et al. Symptom Duration and Risk Factors for Delayed Return to Usual Health Among Outpatients with COVID-19 in a Multistate Health Care Systems Network — United States, March–June 2020. MMWR Morb Mortal Wkly Rep 2020;69:993-998. DOI: <u>http://dx.doi.org/10.15585/mmwr.mm6930e1</u>.
- 11. McLoughlin BC, Miles A, Webb TE, et al. Functional and cognitive outcomes after COVID-19 delirium. *European Geriatric Medicine*. 2020;14:14.
- 12. Halpin SJ, McIvor C, Whyatt G, et al. Postdischarge symptoms and rehabilitation needs in survivors of COVID-19 infection: A cross-sectional evaluation. *Journal of Medical Virology*. 2020;30:30.



- 13. Li Y, Han X, Alwalid O, et al. Baseline characteristics and risk factors for short-term outcomes in 132 COVID-19 patients with diabetes in Wuhan China: A retrospective study. *Diabetes Research & Clinical Practice*. 2020;166:108299.
- 14. Fuglebjerg NJU, Jensen TO, Hoyer N, et al. Silent hypoxia in patients with SARS CoV-2 infection before hospital discharge. *International Journal of Infectious Diseases*. 2020;99:100-101.
- 15. Luyt CE, Combes A, Becquemin MH, et al. Long-term outcomes of pandemic 2009 influenza A(H1N1)-associated severe ARDS. *Chest*. 2012;142(3):583-592.
- 16. Hui DS, Joynt GM, Wong KT, et al. Impact of severe acute respiratory syndrome (SARS) on pulmonary function, functional capacity and quality of life in a cohort of survivors. *Thorax.* 2005;60(5):401-9.
- 17. Herridge MS, Tansey CM, Matté A, et al. Functional disability 5 years after acute respiratory distress syndrome. *N Engl J Med.* 2011;364(14):1293-304.
- 18. Meira D, Lavoura P, Ferreira D, et al. Impact of hospitalization in the functionality and quality of life of adults and elderlies. *European Respiratory Journal*. 2015;46(suppl 59):PA3547.
- 19. Ehlenbach WJ, Larson EB, Curtis JR, et al. Physical Function and Disability After Acute Care and Critical Illness Hospitalizations in a Prospective Cohort of Older Adults. *J Am Geriatr Soc.* 2015;63(10):2061-9.
- 20. Duan-Porter W, Vo TN, Ullman K, et al. Hospitalization-Associated Change in Gait Speed and Risk of Functional Limitations for Older Adults. *J Gerontol A Biol Sci Med Sci*. 2019;74(10):1657-1663.
- 21. Garber CE, Greaney ML, Riebe D, et al. Physical and mental health-related correlates of physical function in community dwelling older adults: a cross sectional study. *BMC Geriatr.* 2010;10:6.
- 22. Johns Hopkins Coronavirus Resource Center. Available at: <u>https://coronavirus.jhu.edu/map.html</u>. Accessed August 5, 2021.
- 23. Karunananthan S, Moodie EEM, Bergman H, et al. The association between physical function and proximity to death in older adults: a multilevel analysis of 4,150 decedents from the Cardiovascular Health Study. *Ann Epidemiol*. 2019;35:59-65.e5.
- 24. Cheng Y, Goodin AJ, Pahor M, et al. Healthcare Utilization and Physical Functioning in Older Adults in the United States. *J Am Geriatr Soc.* 2020;68(2):266-271.
- 25. Smee DJ, Anson JM, Waddington GS, et al. Association between Physical Functionality and Falls Risk in Community-Living Older Adults. *Current gerontology and geriatrics research*. 2012;2012:864516-864516.

- 26. Muder RR, Brennen C, Swenson DL, et al. Pneumonia in a long-term care facility. A prospective study of outcome. *Arch Intern Med.* 1996;156(20):2365-70.
- 27. Ahmed H, Patel K, Greenwood DC, et al. Long-term clinical outcomes in survivors of severe acute respiratory syndrome and Middle East respiratory syndrome coronavirus outbreaks after hospitalisation or ICU admission: A systematic review and meta-analysis. *Journal of Rehabilitation Medicine*. 2020;52(5):jrm00063.
- 28. Cochrane. Cochrane's work on Rapid Reviews in response to COVID-19. Available at: <u>https://www.cochrane.org/cochranes-work-rapid-reviews-response-covid-19</u>. Accessed October 16, 2020.
- 29. Page MJ, McKenzie JE, Bossuyt PM, et al. The PRISMA 2020 statement: an updated guideline for reporting systematic reviews. *BMJ*. 2021;372:n71.
- 30. Subramaniam A, Zuberav A, Wengritzky R, et al. 'Code-95' rapid response calls for patients under airborne precautions in the COVID-19-era: a cross-sectional survey of healthcare worker perceptions. *Intern Med J.* 2021;51(4):494-505.
- 31. Ramzi ZS. Hospital readmissions and post-discharge all-cause mortality in COVID-19 recovered patients; A systematic review and meta-analysis. *Am J Emerg Med*. 2022;51:267-279.
- 32. Sotoodeh Ghorbani S, Taherpour N, Bayat S, et al. Epidemiologic characteristics of cases with reinfection, recurrence, and hospital readmission due to COVID-19: A systematic review and meta-analysis. *J Med Virol.* 2022;94(1):44-53.
- 33. National Institutes of Health. Office of Portfolio Analysis. iCite. Available at: <u>https://icite.od.nih.gov/</u>. Accessed August 13, 2021.
- Hoy D, Brooks P, Woolf A, et al. Assessing risk of bias in prevalence studies: modification of an existing tool and evidence of interrater agreement. *J Clin Epidemiol*. 2012;65(9):934-9.
- 35. Moola S, Munn Z, Tufanaru C, et al. Chapter 7: Systematic reviews of etiology and risk. In: Aromataris E, Munn Z, eds. *JBI Manual for Evidence Synthesis*: JBI; 2020.
- 36. Wilson EB. Probable Inference, the Law of Succession, and Statistical Inference. *Journal* of the American Statistical Association. 1927;22(158):209-212.
- 37. Lavery AM, Preston LE, Ko JY, et al. Characteristics of Hospitalized COVID-19 Patients Discharged and Experiencing Same-Hospital Readmission United States, March-August 2020. *MMWR Morbidity & Mortality Weekly Report*. 2020;69(45):1695-1699.
- 38. Hultcrantz M, Rind D, Akl EA, et al. The GRADE Working Group clarifies the construct of certainty of evidence. *J Clin Epidemiol*. 2017;87:4-13.

- 39. Hyman JB, Leibner ES, Tandon P, et al. Timing of Intubation and In-Hospital Mortality in Patients With Coronavirus Disease 2019. *Critical Care Explorations*. 2020;2(10):e0254.
- 40. Donnelly JP, Wang XQ, Iwashyna TJ, et al. Readmission and Death After Initial Hospital Discharge Among Patients With COVID-19 in a Large Multihospital System. *JAMA*. 2021;325(3):304-306.
- 41. Jeon WH, Seon JY, Park SY, et al. Analysis of Risk Factors on Readmission Cases of COVID-19 in the Republic of Korea: Using Nationwide Health Claims Data. *International Journal of Environmental Research & Public Health [Electronic Resource]*. 2020;17(16):12.
- 42. Atalla E, Kalligeros M, Giampaolo G, et al. Readmissions among patients with COVID-19. *International Journal of Clinical Practice*. 2020:e13700.
- 43. Bahl A, Van Baalen MN, Ortiz L, et al. Early predictors of in-hospital mortality in patients with COVID-19 in a large American cohort. *Internal & Emergency Medicine*. 2020;15(8):1485-1499.
- 44. Fernandes M, Sun H, Jain A, et al. Classification of the Disposition of Patients Hospitalized with COVID-19: Reading Discharge Summaries using Natural Language Processing. *JMIR Medical Informatics*. 2020;12:12.
- 45. Frontera JA, Sabadia S, Lalchan R, et al. A Prospective Study of Neurologic Disorders in Hospitalized Patients With COVID-19 in New York City. *Neurology*. 2021;96(4):e575e586.
- 46. Fumagalli C, Rozzini R, Vannini M, et al. Clinical risk score to predict in-hospital mortality in COVID-19 patients: a retrospective cohort study. *BMJ Open*. 2020;10(9):e040729.
- 47. Johnson JK, Lapin B, Green K, et al. Frequency of Physical Therapist Intervention Is Associated With Mobility Status and Disposition at Hospital Discharge for Patients With COVID-19. *Physical Therapy*. 2021;101(1):04.
- 48. Loerinc LB, Scheel AM, Evans ST, et al. Discharge characteristics and care transitions of hospitalized patients with COVID-19. *Healthcare*. 2020;9(1):100512.
- 49. Matsunaga N, Hayakawa K, Terada M, et al. Clinical epidemiology of hospitalized patients with COVID-19 in Japan: Report of the COVID-19 REGISTRY JAPAN. *Clinical Infectious Diseases*. 2020;28:28.
- 50. Parra LM, Cantero M, Morras I, et al. Hospital Readmissions of Discharged Patients with COVID-19. *International journal of general medicine*. 2020;13:1359-1366.
- 51. Roberts P, Wertheimer J, Park E, et al. Identification of Functional Limitations and Discharge Destination in Patients With COVID-19. *Archives of Physical Medicine & Rehabilitation*. 2020;02:02.



- 52. Rodriguez-Nava G, Yanez-Bello MA, Trelles-Garcia DP, et al. Clinical characteristics and risk factors for mortality of hospitalized patients with COVID-19 in a community hospital: A retrospective cohort study. *Mayo Clinic Proceedings. Innovations, Quality & Outcomes.* 2020;05:05.
- 53. Shah P, Owens J, Franklin J, et al. Demographics, comorbidities and outcomes in hospitalized Covid-19 patients in rural southwest Georgia. *Annals of Medicine*. 2020:1-7.
- 54. Somani SS, Richter F, Fuster V, et al. Characterization of Patients Who Return to Hospital Following Discharge from Hospitalization for COVID-19. *Journal of General Internal Medicine*. 2020;19:19.
- 55. Vilches-Moraga A, Price A, Braude P, et al. Increased care at discharge from COVID-19: The association between pre-admission frailty and increased care needs after hospital discharge; a multicentre European observational cohort study. *BMC Medicine*. 2020;18(1):408.

56. Yeo I, Baek S, Kim J, et al. Assessment of Thirty-Day Readmission Rate, Timing, Causes, and Predictors after Hospitalization with COVID-19. *Journal of Internal Medicine*. 2021;16:16.

- 57. AlSayegh A, Gassan AA, Bajpai RC, et al. Readmission after index hospital discharge among patients with COVID-19: Protocol for a systematic review and meta-analysis. *Health science reports*. 2021;4(4):e417-e417.
- 58. Ayoubkhani D, Khunti K, Nafilyan V, et al. Post-covid syndrome in individuals admitted to hospital with covid-19: retrospective cohort study. *BMJ*. 2021;372:n693.
- 59. Verna EC, Landis C, Brown RS, Jr., et al. Factors Associated with Readmission in the US Following Hospitalization with COVID-19. *Clin Infect Dis.* 2021.
- 60. Ziaeian B, Fonarow GC. The Prevention of Hospital Readmissions in Heart Failure. *Prog Cardiovasc Dis.* 2016;58(4):379-85.
- 61. Centers for Medicare and Medicaid Services. Hospital quality initiative: Outcome measures. Available at <u>https://www.cms.gov/Medicare/Quality-Initiatives-Patient-Assessment-Instruments/HospitalQualityInits/OutcomeMeasures</u>. Accessed August 5, 2021.
- 62. Signorelli C, Odone A. Age-specific COVID-19 case-fatality rate: no evidence of changes over time. *Int J Public Health*. 2020;65(8):1435-1436.
- 63. Grade Handbook. Available at: <u>https://gdt.gradepro.org/app/handbook/handbook.html#h.ygojbnr1bi5y</u>. Accessed December 17, 2021.

APPENDIX A. SEARCH STRATEGIES

Database: MEDLINE (via Ovid, MEDLINE Original Search date: 9/2/2020

Search Set	Search Strategy	
#1 COVID-19 terms	Coronavirus/ or Coronavirus Infections/ or Betacoronavirus/ or (coronavirus or coronaviruses or coronaviridae or coronavirinae or "corona virus" or "corona viruses" or betacoronavirus or betacoronaviruses or betacoronaviridae or betacoronavirinae or SARS-CoV or SARScov or SARS-CoV-2 or SARS-CoV2 or sarscov2 or SARS2 or COVID-19 or "COVID 19" or COVID19 or 2019nCov or 2019-nCoV or nCov or "CoV 2" or CoV-2 or COV2).ti,ab,kw. or ((wuhan or hubei or huanan) and ("severe acute respiratory" or pneumonia or pneumoniae)).ti,ab,kw.	64,292
#2 Discharge terms	Patient Discharge/ or (discharge or discharged or post-acute or postacute or post-covid or postcovid or "post covid").ti,ab,kw. or ((post or following or after or aftercare) adj2 (inpatient or inpatients or hospital or hospitalization or hospitalisation or ICU or "intensive care" or "critical care" or CCU or stepdown or "step down")).ti,ab,kw.	278,912
#3 Functional outcome terms	((function or functions or functional or functioning) adj2 (outcome or outcomes or sequelae or impairment or impairments)).ti,ab,kw.	75,064
#4	2 or 3	349,713
#5	1 and 4	1,676
#6	limit 5 to yr="2019 -Current"	1,593

Search update: 2/4/2021

Ovid MEDLINE(R) ALL 1946 to February 01, 2021

Search Set	n Search Strategy	
#1 COVID-19 terms	Coronavirus/ or Coronavirus Infections/ or Betacoronavirus/ or (coronavirus or coronaviruses or coronaviridae or coronavirinae or "corona virus" or "corona viruses" or betacoronavirus or betacoronaviruses or betacoronaviridae or betacoronavirinae or SARS-CoV or SARScov or SARS-CoV-2 or SARS-CoV2 or sarscov2 or SARS2 or COVID-19 or "COVID 19" or COVID19 or 2019nCov or 2019-nCoV or nCov or "CoV 2" or CoV-2 or COV2).ti,ab,kw. or ((wuhan or hubei or huanan) and ("severe acute respiratory" or pneumonia or pnemonias or pneumoniae)).ti,ab,kw.	113,469
#2 Discharge terms	Patient Discharge/ or (discharge or discharged or post-acute or postacute or post-covid or postcovid or "post covid").ti,ab,kw. or ((post or following or after or aftercare) adj2 (inpatient or inpatients or hospital or hospitalization or hospitalisation or ICU or "intensive care" or "critical care" or CCU or stepdown or "step down").ti,ab,kw.	291,211
#3 Functional outcome terms	((function or functions or functional or functioning) adj2 (outcome or outcomes or sequelae or impairment or impairments)).ti,ab,kw.	78,589
#4	2 or 3	365,286
#5	1 and 4	3,753
#6	limit 5 to yr="2019 -Current"	3,670

K (

Database: Embase (via Elsevier)

Original search date: 9/2/2020

Note: search from the Results page

Search Set	Search Strategy	Results		
#1	'coronaviridae'/de OR 'coronavirinae'/de OR 'betacoronavirus'/de OR 'sars-related coronavirus'/exp OR 'severe acute respiratory syndrome coronavirus 2'/exp OR 'coronavirus infection'/exp OR 'coronavirus disease 2019'/exp OR coronavirus:ti,ab,kw OR coronaviruses:ti,ab,kw OR coronaviridae:ti,ab,kw OR coronaviruse:ti,ab,kw OR 'corona virus':ti,ab,kw OR 'corona viruses':ti,ab,kw OR betacoronavirus:ti,ab,kw OR betacoronaviruses:ti,ab,kw OR betacoronaviridae:ti,ab,kw OR betacoronaviruses:ti,ab,kw OR OR 'sars cov':ti,ab,kw OR sarscov:ti,ab,kw OR 'sars cov 2':ti,ab,kw OR 'sars cov2':ti,ab,kw OR sarscov2:ti,ab,kw OR sars2:ti,ab,kw OR 'covid 19':ti,ab,kw OR covid19:ti,ab,kw OR 2019ncov:ti,ab,kw OR '2019 ncov':ti,ab,kw OR ncov:ti,ab,kw OR 'cov 2':ti,ab,kw OR cov2:ti,ab,kw OR ((wuhan:ti,ab,kw OR hubei:ti,ab,kw OR huanan:ti,ab,kw) AND ('severe acute respiratory':ti,ab,kw OR pneumonia:ti,ab,kw OR pnemonias:ti,ab,kw OR pneumoniae:ti,ab,kw))			
#2	'hospital discharge'/exp OR discharge:ti,ab,kw OR discharged:ti,ab,kw OR 'post acute':ti,ab,kw OR postacute:ti,ab,kw OR 'post-covid':ti,ab,kw OR 'post covid':ti,ab,kw OR postcovid:ti,ab,kw OR ((post OR following OR after OR aftercare) NEAR/2 (inpatient OR inpatients OR hospital OR hospitalization OR hospitalisation OR icu OR 'intensive care' OR 'critical care' OR ccu OR stepdown OR 'step down')):ti,ab,kw	498,829		
#3	'functional outcome'/exp or ((function or functions or functional or functioning) NEAR/2 (outcome or outcomes or sequelae or impairment or impairments)):ti,ab,kw	111,561		
#4	#2 OR #3	602,420		
#5	#1 AND #4	2,231		
#6	#5 AND (2019:py OR 2020:py OR 2021:py)	1,940		

APPENDIX B. GRADE TERMINOLOGY

Certainty of evidence: the extent to which one can be confident that the true effect of an intervention lies on one side of a specified threshold, or within a chosen range.

Inconsistency: refers to unexplained heterogeneity of results.

Imprecision: In general, results are imprecise when studies include relatively few patients and few events and thus have a wide confidence interval (CI) around the estimate of the effect.

Directness: Direct evidence consists of research that directly compares the interventions which we are interested in, delivered to the populations in which we are interested, and measures the outcomes important to patients. Authors of systematic reviews and guideline panels making recommendations should consider the extent to which they are uncertain about the applicability of the evidence to their relevant question.

Terminology cited from the GRADE Handbook.⁶³

APPENDIX C. PEER REVIEW DISPOSITION

Reviewer Number	Comment	Response					
Are the objectives, scope, and methods for this review clearly described?							
3	Yes						
5	Yes						
7	Yes						
8	Yes						
10	Yes						
12	Yes						
13	Yes						
Is there any in	dication of bias in our synthesis of the evidence?						
3	No						
5	No						
7	No						
8	No						
10	No						
12	No						
13	No						
Are there any	published or unpublished studies that we may have overlooked?						
3	No						
5	No						
7	Yes - Ayoubkhani D, Khunti K, Nafilyan V, Maddox T, Humberstone B, Diamond I, et al. Post-covid syndrome in individuals admitted to hospital with covid-19: retrospective cohort study. The BMJ. 2021;372:n693.	Acknowledged, thank you.					
8	No						
10	No						
12	No						
13	No						

3		
5	This review is an excellent update to the previous version. I have only minor comments:1. Figure 2 is a bit hard to read without zooming in very closely. It would be useful to have this in a higher quality format.	We were able to replace with a higher quality image.
	2. Bottom of page 19 - the word "ranged" was repeated twice in the last paragraph.	Thank you. Corrected.
	3. It might be beneficial to include an appendix with descriptions of the GRADE criteria (e.g. what do "indirectness" and "inconsistency" mean in the context of the GRADE criteria?). Perhaps there is a table or checklist in the source material that would explain these concepts to readers who are not familiar with the criteria.	We added an appendix that defines the key GRADE terms.
7	Some Comments:	Acknowledged, thank you.
	Thank you for this thorough review of evidence on hospital readmissions among those hospitalized for COVID. The methods are clearly laid out with sufficient details about the inclusion and exclusion criteria. I expect to cite this review in an upcoming paper we are revising on a related topic.	
	I share below some areas for clarification and possible editing: 1. For the summary of the studies in the table and text, I think it is important to clarify for each of the included studies whether they assessed readmissions at any institution or whether it was limited to the original institution. Some studies included ascertainment of hospital readmissions across multiple sites or systems of care (e.g., Jeon, et al; Matsunaga et al), whereas others were limited to within one system or one database. Among the US studies for example, in the Donnelly study readmissions to VA hospitals were assessed, however readmissions outside of the VA health system were not included, such as under Medicare covered care. Similarly, even for the large CDC study (Lavery, et al) the readmissions ascertained were limited to those occurring in the one of the 865 healthcare institutions that comprised the Premier database.	The study characteristics table has been updated with the number of hospitals reported in each study. For studies reporting readmissions, we added details to the table about how readmissions data was collected (<i>eg</i> , same hospital, any of hospitals). We also highlight incomplete ascertainment of readmission and ED visits as a limitation of the literature
	2. Another aspect to clarify for each of the included studies is whether the data source was truly electronic health records or a data warehouse or repository that included electronic health records. This distinction is important because individual electronic health records are a different source of information than a set of curated electronic health records (i.e., as in a warehouse or repository). For example, in the Donnelly study it is relying on the electronic health record data that is contained in the large national CDW. Similarly, it is the case in the Hyman et al study that while in Table 3 it is listed as "EHR" for the data source, in fact they appeared to have	Details about the data source have been added to the study characteristics table when reported by the literature.

relied on the large corpus of information in EPIC information system across five hospitals in the Mount Sinai health system. I also think that explicating the data source in more detail matters because it speaks to the ability of the research community to be able to summarize this important information. The access to such stores of information has made it possible for most of these studies to get to a publishable form in a relatively short timeframe. The availability of data in curated repositories in these health systems has made it possible to report on such outcomes quickly.	
3. On the other hand, it is surprising that the only study that used claims data was the one reported from Korea. No US studies included in this review appeared to have relied on health insurance claims data and no studies from Europe relied on multi-institutional health system data. Given the wealth of information for example in the UK National Health System, I am surprised that there is not one study addressing hospital readmission. One study by Ayoubkhani et al 2021 (Ayoubkhani D, Khunti K, Nafilyan V, Maddox T, Humberstone B, Diamond I, et al. Post-covid syndrome in individuals admitted to hospital with covid-19: retrospective cohort study. The BMJ. 2021;372:n693.) conducted in the UK was included in another systematic review, although it was not accepted for publication until March 15, which was after the ESP cut-off date. Given that this review will be appearing after some other systemic reviews that went beyond Feb 2021, it is important to emphasize this cutoff for the search in the discussion and limitations. This is also important because I suspect that more US studies relying on large datasets from insurance claims, which have likely been delayed by insurer billing adjudications, will be appearing in the next several months.	We now discuss and cite related systematic reviews. We also reviewed the bibliographies of these reviews for additional eligible studies; none were identified. The section, "Limitations of Review" has been revised to clearly identify the Feb 2021 search date as a limitation. We also have added text in the discussion regarding the Ayoubkhani et al 2021 study and its use of claims data.
4. One other aspect that I think should be mentioned in the discussion is the potential for misclassification of discharge disposition and possibly hospital readmissions as well. It seems possible that there may be differences across countries and even across US health systems whether a health care institution is an acute care facility or a rehabilitation center or a long-term care facility. In other words, were individuals readmitted for acute care rather than a rehabilitation or long-term care facility? If this definition of a hospital readmissions was not consistent across studies/countries, then deriving a hospital readmission rate could be misleading. In the end, that people initially hospitalized with COVID still needed additional care beyond that which could be offered at their home is what is important.	Thank you for this observation. We now address this limitation in the discussion.
5. By now you may be aware of the recent review published in the Journal of Emergency Medicine which included 29 US studies. While the inclusion/exclusion criteria differed from the current ESP review, it might be worth acknowledging in the ESP review. It seems the biggest difference was that the current ESP review excluded studies that focused on specific conditions and included studies beyond	Thank you. Yes, we are aware of this review, 1 additional review, and a published protocol. They are now cited and discussed.

	the Feb 2021 cut-off of the ESP review. (See: Ramzi ZS. Hospital readmissions and post-discharge all-cause mortality in COVID-19 recovered patients; A systematic review and meta-analysis. Am J Emerg Med. 2021 Nov 6;51:267-279. doi: 10.1016/j.ajem.2021.10.059. Epub ahead of print. PMID: 34781153; PMCID: PMC8570797)	
8	Objective is to determine short-term and long-term health care (hc) utilization in adults after discharge both short -term and long-term (>= 3 months). Of note, none of the studies that met study inclusion criteria measured long-term health care utilization.	Acknowledged.
	Methods in the full text are clear and excellent. Table 1 on page 3 and 4 is clear. The Outcomes study characteristics are well-suited to the objective of studying health care utilization The Setting in Table 1 does not list locations of residence other than home or skilled nursing facility (SNF), for example, assisted living facility and residential care; however, it provides the settings that is does list as examples rather than as a comprehensive list. The method for assessing Risk of Bias is good.	Acknowledged.
	Results. Table 2 page 9 line 10 reports Follow-up duration, reporting 7 studies. It is not clear if these means that only 7 studies provided follow-up information? Without follow-up information, how can health care utilization be determined?	Many studies reported only the disposition status and did not report longitudinal outcomes (<i>ie</i> , ED visits, hospital readmission). Eight studies reported hospital readmission, but only 7 specified the follow-up duration. We changed the study characteristic descriptor and added a footnote to the table to clarify this point.
	Table 2 Outcomes reported line 16 reported 8 studies reported Readmission, and only 3 studies reported ED visits, and only 3 studies reported use of home health.	The data reported in Table 2 is correct and consistent with the data reported in the results and Figures 3 and 4.
	Key Points page 9 lines 42-44 report percents of patients discharged to SNF and mentions rehabilitation facility but does not report the percent.	Discharge to rehabilitation facilities was reported in aggregate with other disposition statuses, and thus rates for rehabilitation facilities alone are not available. The text has been modified to clarify this point.
	Discussion. Page 23 lines 14 -25. In addition to stating (appropriately) the possibility that Veterans may be at more risk for readmission than non-Veteran patients, it should also be made clearer that the follow-up period for Veterans was longer than for most other studies, which would allow for capture of more re-admissions. The	Discussion revised to reiterate that the VA study used a longer follow-up period.

	report notes appropriately the reasons that Veterans may be at higher risk (age, male, comorbidities).	
	Discussion. Page 23 lines 32 – 50. The review appropriately notes that there have been changes in treatments and potential increases in survivorship, and this good result may lead to a need for additional post-acute care.	Acknowledged.
	Re any possibly overlooked publications? We do not have complete knowledge of all publication in this area so hard to say. This is a forced choice question with binary response options and cannot submit the review without answering. Anything published since feb 2021 was not reviewed. It seems likely that there have been relevant publications since then that would have been found in a search and considered for inclusion.	Acknowledged. We took steps to identify any missed publications, identify and discuss any large studies published since Feb 2021, and emphasize the potential for missed studies as a limitation.
	Summary comments: The overall methods are excellent. It is helpful to have the list of studies together with the characteristics of the studies.	Thank you.
	Unfortunately the limits of the published studies limit the extent to which the results can be used for health care system planning. Despite the large number of individuals included in the studies taken together, very few studies reported on key outcomes of importance for planning health care resources for post-acute care for a large health care system. For example, none of the studies reported long-term (>=3 months) follow-up, including what percent of patients admitted from home/community and discharged to SNF became SNF-long stayers, and how that compares with other acute care admissions from home/community. The question remains unanswered whether patients acutely hospitalized with COVID-19 will require substantially more long-term outpatient and inpatient care than patients of similar age and comorbidity who are acutely hospitalized for other conditions.	We identified one large UK study, published after our search was completed, that reports longer-term outcomes. This study has been summarized briefly in the discussion.
	As the review notes in the section on Knowledge Gaps page 26 Lines 45-50, VHA could examine a number of the key questions in more detail using VHA data. Table 5 on pages $26 - 27$ points the way to future studies.	Acknowledged.
10	This was quite well done!! Proper registration w/ PROSPERO; PRISM-guided methods; GRADE recommendations; assessment of ROB; acknowledgement of limitations.	Acknowledged, thank you.
	The open question of course is what is the breadth and depth of post-COVID disability and how do we plan for it. Did any of these studies look at the duration and outcomes of non-home hospital disposition? Ideally these studies would give us a sense of what proportion of patients who, prior to COVID hospitalization, lived at home but following COVID hospitalization required prolonged rehabilitation (however that might be defined) or who could no longer live safely at home. You	No, studies did not report the duration or outcomes of patients discharge to SNF, rehabilitation centers and other health care institutions. We've added this idea to the future research section.

	might identify this as a limitation of the available data / make a recommendation that future studies capture these longer-term outcomes	
12	wondering why % use of home health isn't mentioned on pg 1 line 30-31 or page 9 line 46? In both of these sections, rates of admission to long term care and readmission rates are mentioned. Pg 17 lines 34-35 does mention this; admittedly there was a large variation. I admit to looking forward to finding this info!	The rates of home health utilization has been added to the abstract and key points.
13	This is a well written and thorough synthesis of evidence of post covid-10 health care utilization. This update includes 3 additional articles since the last review. Recommendations remain the same.	Acknowledged.

APPENDIX D. EXCLUDED STUDIES

	Exclusion Reason						
Study	Not OECD	Not population	Not exposure	Not outcome	Not setting	Not timing	Not design
Abrashkin, 2021 ¹		Х					
Al Kasab, 2020 ²				Х			
Albani, 2021 ³				Х			
Alcázar-Navarrete, 2020 ⁴							Х
Allenbach, 2020 ⁵				Х			
An, 2021 ⁶	Х						
Andersen, 2021 ⁷				Х			
Andrenelli, 2020 ⁸							Х
Anthonius Lim, 20209							Х
Arnold, 2020 ¹⁰		Х					
Azar, 2020 ¹¹				Х			
Banda, 2020 ¹²		Х					
Bangash, 2020 ¹³							Х
Bassi, 2020 ¹⁴				Х			
Bellan, 2021 ¹⁵				Х			
Belli, 2020 ¹⁶		Х					
Benussi, 2020 ¹⁷				Х			
Berdahl, 2020 ¹⁸		Х					
Bhattacharya, 2020 ¹⁹	Х						
Bickton, 2021 ²⁰							Х
Blazey-Martin, 2020 ²¹				Х			
Bolotova, 2020 ²²		Х					
Borgen, 2020 ²³							Х
Borobia, 2020 ²⁴				Х			
Bowles, 2020 ²⁵		Х					

	Exclusion Reason									
Study	Not OECD	Not population	Not exposure	Not outcome	Not setting	Not timing	Not design			
Bravata, 2021 ²⁶						Х				
Burn, 2020 ²⁷				Х						
Calles, 2020 ²⁸				Х						
Candan, 2020 ²⁹							Х			
Cantador, 2020 ³⁰				Х						
Cao, 2020 ³¹	Х									
Caramello, 2020 ³²		Х								
Carlucci, 2020 ³³				Х						
Ceravolo, 2020 ³⁴							Х			
Chamorro-de-Vega, 2021 ³⁵				Х						
Chang, 2020 ³⁶				Х						
Chen, 2020 ³⁷			Х							
Chen, 2020 ³⁸				Х						
Chen, 2020 ³⁹	Х									
Chew, 2020 ⁴⁰				Х						
Chilimuri, 2020 ⁴¹				Х						
Chinnadurai, 202042				Х						
Choron, 202043				Х						
Christie, 202044		Х								
Cobb, 2020 ⁴⁵				Х						
Corsi, 2020 ⁴⁶				Х						
Curci, 2020 ⁴⁷						Х				
Curci, 2020 ⁴⁸							Х			
d'Alessandro, 202149				Х						
Daher, 2021 ⁵⁰		Х								
Dang, 2020 ⁵¹				Х						
Davido, 2020 ⁵²							Х			

Study	Exclusion Reason									
	Not OECD	Not population	Not exposure	Not outcome	Not setting	Not timing	Not design			
de Havenon, 2021 ⁵³		Х								
de Havenon, 2020 ⁵⁴		Х								
De Lorenzo, 2020 ⁵⁵				Х						
Demeco, 2020 ⁵⁶							Х			
Dhakal, 2020 ⁵⁷		Х								
Dhelr, 2020 ⁵⁸		Х								
Dillon, 2020 ⁵⁹				Х						
Docherty, 2020 ⁶⁰				Х						
Duan, 2020 ⁶¹	Х									
Durmus, 2020 ⁶²				Х						
Dziewas, 202063		Х								
Eastin, 2020 ⁶⁴	Х									
Ebert, 2020 ⁶⁵				Х						
Emmerson, 2020 ⁶⁶				Х						
Enzmann, 2020 ⁶⁷				Х						
Ettman, 2020 ⁶⁸		Х								
Falvey, 2020 ⁶⁹							Х			
Ferrando, 2020 ⁷⁰				Х						
Field, 2020 ⁷¹						Х				
Filardo, 2020 ⁷²				Х						
Flatharta, 2020 ⁷³		Х								
Fond, 2020 ⁷⁴			Х							
Forlano, 2020 ⁷⁵				Х						
Fried, 2020 ⁷⁶				Х						
Frija-Masson, 2020 ⁷⁷				Х						
Fuglebjerg, 2020 ⁷⁸				Х						
Garrigues, 2020 ⁷⁹					Х					

	Exclusion Reason									
Study	Not OECD	Not population	Not exposure	Not outcome	Not setting	Not timing	Not design			
Gluckman, 2020 ⁸⁰		Х								
Goertz, 2020 ⁸¹				Х						
Goicoechea, 2020 ⁸²				Х						
Gonzalez-Castro, 2020 ⁸³							Х			
Gordon, 2020 ⁸⁴			Х							
Grasselli, 2020 ⁸⁵				Х						
Grasselli, 2020 ⁸⁶				Х						
Grutters, 2020 ⁸⁷							Х			
Gupta, 2020 ⁸⁸				Х						
Gustavson, 2020 ⁸⁹							Х			
Gutenbrunner, 2020 ⁹⁰		Х								
Gutiérrez Rodríguez, 2020 ⁹¹				Х						
Ha, 2020 ⁹²	Х									
Hagg, 2020 ⁹³		Х								
Halpin, 2020 ⁹⁴				Х						
Hayek, 2020 ⁹⁵				Х						
Hernandez-Biette, 2020 ⁹⁶		Х								
Hewitt, 2020 ⁹⁷				Х						
Higgins, 2020 ⁹⁸		Х								
Huang, 2020 ⁹⁹	Х									
Huang, 2020 ¹⁰⁰				Х						
Imam, 2020 ¹⁰¹				Х						
Ito, 2021 ¹⁰²				Х						
Jacobs, 2020 ¹⁰³		Х								
James, 2020 ¹⁰⁴		Х								
Javanian, 2021 ¹⁰⁵	Х									
Jehi, 2020 ¹⁰⁶		Х								

Study	Exclusion Reason									
	Not OECD	Not population	Not exposure	Not outcome	Not setting	Not timing	Not design			
Jiang, 2020 ¹⁰⁷							X			
Jiang, 2020 ¹⁰⁸				Х						
Kemp, 2020 ¹⁰⁹		Х								
Kilaru, 2020 ¹¹⁰		Х								
Kim, 2020 ¹¹¹							Х			
King, 2020 ¹¹²				Х						
Kissling, 2020 ¹¹³							Х			
Klok, 2020 ¹¹⁴							Х			
Knights, 2020 ¹¹⁵		Х								
Knopp, 2020 ¹¹⁶				Х						
Kundi, 2020 ¹¹⁷				Х						
Kurth, 2020 ¹¹⁸							Х			
Larsson, 2021 ¹¹⁹		Х								
Laszkowska, 2020 ¹²⁰				Х						
Leigh, 2020 ¹²¹				Х						
Leijte, 2020 ¹²²			Х							
Lendorf, 2020 ¹²³		Х								
Lenka, 2020 ¹²⁴				Х						
Levine, 2020 ¹²⁵				Х						
Li, 2020 ¹²⁶		Х								
Li, 2020 ¹²⁷				Х						
Li, 2020 ¹²⁸	Х				1					
Li, 2020 ¹²⁹	Х									
Liotta, 2020 ¹³⁰				Х						
Liu, 2020 ¹³¹		Х								
Liu, 2020 ¹³²				Х						
Liu, 2020 ¹³³	Х				1					

	Exclusion Reason									
Study	Not OECD	Not population	Not exposure	Not outcome	Not setting	Not timing	Not design			
Long, 2020 ¹³⁴							Х			
Lopez-Barbeito, 2020 ¹³⁵		X								
Ludwig, 2020 ¹³⁶				Х						
Magro, 2021 ¹³⁷				Х						
Mahale, 2020 ¹³⁸	Х									
Maldonado, 2020 ¹³⁹		Х								
Mallow, 2020 ¹⁴⁰				Х						
Mandal, 2020 ¹⁴¹				Х						
Mandora, 2021 ¹⁴²		Х								
Mangia, 2021 ¹⁴³				Х						
Marbach, 2020 ¹⁴⁴		Х								
Marengoni, 2020 ¹⁴⁵						Х				
Martinez-Garcia, 2020 ¹⁴⁶				Х						
McDonough, 2020 ¹⁴⁷		Х								
McLoughlin, 2020 ¹⁴⁸				Х						
McWilliams, 2021 ¹⁴⁹		Х								
Mei, 2020 ¹⁵⁰				Х						
Mendes, 2021 ¹⁵¹		Х								
Mendez, 2020 ¹⁵²				Х						
Michel, 2020 ¹⁵³							Х			
Mishra, 2020 ¹⁵⁴				Х						
Mo, 2020 ¹⁵⁵				Х						
Mody, 2020 ¹⁵⁶			Х							
Mohamed Hussein, 2020 ¹⁵⁷				Х						
Moreno-Perez, 2021 ¹⁵⁸				Х						
Morgan, 2021 ¹⁵⁹							Х			
Negrini, 2021 ¹⁶⁰							Х			

Study	Exclusion Reason									
	Not OECD	Not population	Not exposure	Not outcome	Not setting	Not timing	Not design			
Network, 2021 ¹⁶¹				Х						
Nie, 2021 ¹⁶²	Х									
Nusair, 2020 ¹⁶³				Х						
O'Brien, 2020 ¹⁶⁴				Х						
Ogedegbe, 2020 ¹⁶⁵				Х						
Palich, 2021 ¹⁶⁶		Х								
Pancera, 2020 ¹⁶⁷							Х			
Paranjpe, 2020 ¹⁶⁸				Х						
Patel, 2020 ¹⁶⁹					Х					
Pellaud, 2020 ¹⁷⁰						Х				
Pinto, 2020 ¹⁷¹		Х								
Poussardin, 2020 ¹⁷²				Х						
Puchner, 2021 ¹⁷³				Х						
Rahmani, 2020 ¹⁷⁴	Х									
Ramani, 2020 ¹⁷⁵							Х			
Ramos-Araque, 2021 ¹⁷⁶		Х								
Rashidi, 2020 ¹⁷⁷	Х									
Rasidovic, 2020 ¹⁷⁸		Х								
Reforma, 2020 ¹⁷⁹		Х								
Renelus, 2020 ¹⁸⁰				Х						
Rivera-Izquierdo, 2020 ¹⁸¹				Х						
Rivera-Lillo, 2020 ¹⁸²							Х			
Rodriguez-Garcia, 2021 ¹⁸³		Х								
Rokadiya, 2020 ¹⁸⁴							Х			
Rosen, 2020 ¹⁸⁵				Х						
Roth, 2020 ¹⁸⁶							Х			
Rovere Querini, 2020 ¹⁸⁷				Х						

Study		Exclusion Reason									
	Not OECD	Not population	Not exposure	Not outcome	Not setting	Not timing	Not design				
Russell, 2020 ¹⁸⁸		Х									
Sagarra-Romero, 2020 ¹⁸⁹			Х								
Sakai, 2020 ¹⁹⁰						Х					
Sami, 2020 ¹⁹¹	Х										
Santeusanio, 2021 ¹⁹²		Х									
Sauvant, 2020 ¹⁹³							Х				
Schiavone, 2021 ¹⁹⁴				Х							
Scialpi, 2020 ¹⁹⁵							Х				
Sharma, 2020 ¹⁹⁶	Х										
Sharma, 2020 ¹⁹⁷		Х									
Sharp, 2020 ¹⁹⁸		Х									
Shaw, 2020 ¹⁹⁹							Х				
Shi, 2020 ²⁰⁰				Х							
Sigfrid, 2020 ²⁰¹				Х							
Simpson, 2020 ²⁰²							Х				
Singh, 2020 ²⁰³		Х									
Snipelisky, 2020 ²⁰⁴				Х							
Sohn, 2020 ²⁰⁵				Х							
Soleimani, 2020 ²⁰⁶	Х										
Somani, 2020 ²⁰⁷				Х							
Song, 2020 ²⁰⁸				Х							
Spruit, 2020 ²⁰⁹							Х				
Sun, 2020 ²¹⁰							Х				
Temperoni, 2021 ²¹¹		Х									
Thomson, 2020 ²¹²					Х						
Thornton, 2020 ²¹³		Х									
Torres-Castro, 2021 ²¹⁴							Х				

	Exclusion Reason									
Study	Not OECD	Not population	Not exposure	Not outcome	Not setting	Not timing	Not design			
Townsend, 2020 ²¹⁵		Х								
Uyaroglu, 2020 ²¹⁶				Х						
Vallecillo, 2020 ²¹⁷		Х								
van den Borst, 2020 ²¹⁸		Х								
Vanhems, 2021 ²¹⁹				Х						
Vitacca, 2020 ²²⁰				Х						
Vizcaychipi, 2020 ²²¹				Х						
Wang, 2020 ²²²				Х						
Wang, 2020 ²²³	Х									
Wang, 2020 ²²⁴	Х									
Wang, 2020 ²²⁵	Х									
Wang, 2020 ²²⁶				Х						
Weerahandi, 2020 ²²⁷		Х								
Wilson, 2020 ²²⁸							Х			
Wu, 2020 ²²⁹				Х						
Wu, 2020 ²³⁰				Х						
Xing, 2020 ²³¹				Х						
Xu, 2020 ²³²	Х									
Yan, 2020 ²³³	Х									
Yan, 2020 ²³⁴				Х						
Yang, 2020 ²³⁵		Х								
Yang, 2020 ²³⁶				Х						
Yang, 2020 ²³⁷				Х						
Ye, 2021 ²³⁸							Х			
Yu, 2020 ²³⁹	Х									
Yue, 2020 ²⁴⁰	Х									
Zhang, 2020 ²⁴¹				Х						

		Exclusion Reason								
Study	Not OECD	Not population	Not exposure	Not outcome	Not setting	Not timing	Not design			
Zhang, 2020 ²⁴²	Х									
Zhang, 2020 ²⁴³	Х									
Zhao, 2020 ²⁴⁴				Х						
Zheng, 2020 ²⁴⁵		Х								
Zhong, 2020 ²⁴⁶	Х									
Zuccaro, 2021 ²⁴⁷				Х						

REFERENCES TO APPENDIX D

- 1. Abrashkin KA, Zhang J, Poku A. Acute, Post-acute, and Primary Care Utilization in a Home-Based Primary Care Program During COVID-19. *Gerontologist*. 2021;61(1):78-85.
- 2. Al Kasab S, Almallouhi E, Alawieh A, et al. International experience of mechanical thrombectomy during the COVID-19 pandemic: insights from STAR and ENRG. J Neurointerv Surg. 2020;25:25.
- **3.** Albani F, Fusina F, Granato E, et al. Corticosteroid treatment has no effect on hospital mortality in COVID-19 patients. *Sci Rep.* 2021;11(1):1015.
- 4. Alcázar-Navarrete B, Molina París J, Martín Sánchez FJ. Management and Follow up of Respiratory Patients in the Post-COVID-19 Era: Are We Ready Yet? *Arch Bronconeumol.* 2020.
- 5. Allenbach Y, Saadoun D, Maalouf G, et al. Development of a multivariate prediction model of intensive care unit transfer or death: A French prospective cohort study of hospitalized COVID-19 patients. *PLoS ONE [Electronic Resource]*. 2020;15(10):e0240711.
- 6. An YW, Song S, Li WX, et al. Liver function recovery of COVID-19 patients after discharge, a follow-up study. *Int J Med Sci.* 2021;18(1):176-186.
- Andersen KM, Mehta HB, Palamuttam N, et al. Association Between Chronic Use of Immunosuppresive Drugs and Clinical Outcomes From Coronavirus Disease 2019 (COVID-19) Hospitalization: A Retrospective Cohort Study in a Large US Health System. *Clin Infect Dis.* 2021;07:07.
- **8.** Andrenelli E, Negrini F, De Sire A, et al. Systematic rapid living review on rehabilitation needs due to Covid-19: update to May 31st 2020. *Eur J Phys Rehabil Med.* 2020;16:16.
- **9.** Anthonius Lim M, Pranata R. Letter to the editor regarding 'The challenging battle of mankind against COVID-19 outbreak: Is this global international biological catastrophe the beginning of a new era?' Is telehealth the future of orthopaedic and rehabilitation in post-COVID-19 era? *Journal of Orthopaedic Surgery*. 2020;28(3):2309499020947840.
- **10.** Arnold DT, Hamilton FW, Milne A, et al. Patient outcomes after hospitalisation with COVID-19 and implications for follow-up: results from a prospective UK cohort. *Thorax.* 2020;03:03.
- **11.** Azar KMJ, Shen Z, Romanelli RJ, et al. Disparities In Outcomes Among COVID-19 Patients In A Large Health Care System In California. *Health Aff (Millwood)*. 2020;39(7):1253-1262.
- **12.** Banda JM, Singh GV, Alser O, Prieto Alhambra D. Long-term patient-reported symptoms of COVID-19: an analysis of social media data. 2020.
- **13.** Bangash MN, Owen A, Alderman JE, Chotalia M, Patel JM, Parekh D. COVID-19 recovery: potential treatments for post-intensive care syndrome. *The Lancet Respiratory Medicine*. 2020;8(11):1071-1073.



- **14.** Bassi GL, Suen J, Barnett AG, et al. The COVID-19 Critical Care Consortium observational study: Design and rationale of a prospective, international, multicenter, observational study. 2020.
- **15.** Bellan M, Soddu D, Balbo PE, et al. Respiratory and Psychophysical Sequelae Among Patients With COVID-19 Four Months After Hospital Discharge. *JAMA Network Open*. 2021;4(1):e2036142.
- **16.** Belli S, Balbi B, Prince I, et al. Low physical functioning and impaired performance of activities of daily life in COVID-19 patients who survived hospitalisation. *Eur Respir J.* 2020;56(4):10.
- Benussi A, Pilotto A, Premi E, et al. Clinical characteristics and outcomes of inpatients with neurologic disease and COVID-19 in Brescia, Lombardy, Italy. *Neurology*. 2020;95(7):e910-e920.
- **18.** Berdahl CT, Glennon NC, Henreid AJ, Torbati SS. The safety of home discharge for lowrisk emergency department patients presenting with coronavirus-like symptoms during the COVID-19 pandemic: A retrospective cohort study. *Journal of the American College of Emergency Physicians open.* 2020;17:17.
- **19.** Bhattacharya R, Ghosh R, Kulshrestha M, Chowdhury S, Mukherjee R, Ray I. Observational Study on Clinical Features, Treatment and Outcome of COVID 19 in a tertiary care Centre in India- a retrospective case series. 2020.
- **20.** Bickton FM, Chisati E, Rylance J, Morton B. An improvised pulmonary tele-rehabilitation programme for post-acute COVID-19 patients would be feasible and acceptable in a low-resource setting: a case report. *American Journal of Physical Medicine & Rehabilitation*. *Publish Ahead of Print*. 2021;02:02.
- **21.** Blazey-Martin D, Barnhart E, Gillis J, Jr., Vazquez GA. Primary Care Population Management for COVID-19 Patients. *J Gen Intern Med.* 2020;27:27.
- **22.** Bolotova O, Yoo J, Chaudhri I, et al. Safety, tolerability, and outcomes of losartan use in patients hospitalized with SARS-CoV-2 infection: A feasibility study. *PLoS ONE [Electronic Resource]*. 2020;15(12):e0244708.
- **23.** Borgen I, Romney MC, Redwood N, et al. From Hospital to Home: An Intensive Transitional Care Management Intervention for Patients with COVID-19. *Population Health Management*. 2020;14:14.
- 24. Borobia AM, Carcas AJ, Arnalich F, et al. A Cohort of Patients with COVID-19 in a Major Teaching Hospital in Europe. *Journal of Clinical Medicine*. 2020;9(6):04.
- 25. Bowles KH, McDonald M, Barron Y, Kennedy E, O'Connor M, Mikkelsen M. Surviving COVID-19 After Hospital Discharge: Symptom, Functional, and Adverse Outcomes of Home Health Recipients. *Ann Intern Med.* 2020;24:24.
- 26. Bravata DM, Perkins AJ, Myers LJ, et al. Association of Intensive Care Unit Patient Load and Demand With Mortality Rates in US Department of Veterans Affairs Hospitals During the COVID-19 Pandemic. *JAMA Network Open.* 2021;4(1):e2034266.



- 27. Burn E, Tebe C, Fernandez Bertolin S, et al. The natural history of symptomatic COVID-19 in Catalonia, Spain: a multi-state model including 109,367 outpatient diagnoses, 18,019 hospitalisations, and 5,585 COVID-19 deaths among 5,627,520 people. 2020.
- **28.** Calles A, Aparicio MI, Alva M, et al. Outcomes of COVID-19 in Patients With Lung Cancer Treated in a Tertiary Hospital in Madrid. *Front Oncol.* 2020;10:1777.
- **29.** Candan SA, Elibol N, Abdullahi A. Consideration of prevention and management of longterm consequences of post-acute respiratory distress syndrome in patients with COVID-19. *Physiotherapy Theory & Practice*. 2020;36(6):663-668.
- **30.** Cantador E, Nunez A, Sobrino P, et al. Incidence and consequences of systemic arterial thrombotic events in COVID-19 patients. *J Thromb Thrombolysis*. 2020;09:09.
- **31.** Cao J, Tu WJ, Cheng W, et al. Clinical Features and Short-term Outcomes of 102 Patients with Coronavirus Disease 2019 in Wuhan, China. *Clin Infect Dis.* 2020;71(15):748-755.
- **32.** Caramello V, Maciotta A, De Salve AV, et al. Clinical characteristics and management of COVID-19 patients accessing the emergency department in a hospital in Northern Italy in March and April 2020. *Epidemiol Prev.* 2020;44(5-6 Suppl 2):208-215.
- **33.** Carlucci PM, Ahuja T, Petrilli C, Rajagopalan H, Jones S, Rahimian J. Zinc sulfate in combination with a zinc ionophore may improve outcomes in hospitalized COVID-19 patients. *J Med Microbiol.* 2020;69(10):1228-1234.
- **34.** Ceravolo MG, Arienti C, De Sire A, et al. Rehabilitation and Covid-19: the Cochrane Rehabilitation 2020 rapid living systematic review. *Eur J Phys Rehabil Med.* 2020;24:24.
- **35.** Chamorro-de-Vega E, Rodriguez-Gonzalez CG, Manrique-Rodriguez S, et al. Clinical course of severe patients with COVID-19 treated with tocilizumab: report from a cohort study in Spain. *Expert Rev Clin Pharmacol.* 2021:1-12.
- **36.** Chang D, Saleh M, Gabriels J, et al. Inpatient Use of Ambulatory Telemetry Monitors for COVID-19 Patients Treated With Hydroxychloroquine and/or Azithromycin. *J Am Coll Cardiol*. 2020;75(23):2992-2993.
- **37.** Chen KY, Li T, Gong FH, Zhang JS, Li XK. Predictors of Health-Related Quality of Life and Influencing Factors for COVID-19 Patients, a Follow-Up at One Month. *Frontiers in psychiatry Frontiers Research Foundation*. 2020;11:668.
- **38.** Chen R, Gao Y, Chen M, et al. Impaired pulmonary function in discharged patients with COVID-19: more work ahead. *Eur Respir J.* 2020;56(1):07.
- **39.** Chen SL, Xu H, Feng HY, et al. Epidemiological and Clinical Findings of Short-Term Recurrence of Severe Acute Respiratory Syndrome Coronavirus 2 Ribonucleic Acid Polymerase Chain Reaction Positivity in 1282 Discharged Coronavirus Disease 2019 Cases: A Multicenter, Retrospective, Observational Study. *Open Forum Infectious Diseases*. 2020;7(10):ofaa432.
- **40.** Chew MS, Blixt P, Ahman R, et al. Characteristics and outcomes of patients admitted to Swedish intensive care units for COVID-19 during the first 60 days of the 2020 pandemic: a registry-based, multicenter, observational study. 2020.



- **41.** Chilimuri S, Sun H, Alemam A, et al. Predictors of Mortality in Adults Admitted with COVID-19: Retrospective Cohort Study from New York City. *The Western Journal of Emergency Medicine*. 2020;21(4):779-784.
- **42.** Chinnadurai R, Ogedengbe O, Agarwal P, et al. Older age and frailty are the chief predictors of mortality in COVID-19 patients admitted to an acute medical unit in a secondary care setting- a cohort study. *BMC Geriatr.* 2020;20(1):409.
- **43.** Choron RL, Butts CA, Bargoud C, et al. Fever in the ICU: A Predictor of Mortality in Mechanically Ventilated COVID-19 Patients. *J Intensive Care Med.* 2020:885066620979622.
- 44. Christie B. Covid-19: 338 patients with the virus were discharged from Scottish hospitals to care homes. *BMJ*. 2020;371:m4225.
- **45.** Cobb NL, Sathe NA, Duan KI, et al. Comparison of Clinical Features and Outcomes in Critically Ill Patients Hospitalized with COVID-19 versus Influenza. *Annals of the American Thoracic Society*. 2020;13:13.
- **46.** Corsi G, Nava S, Barco S. [A novel tool to monitor the individual functional status after COVID-19: the Post-COVID-19 Functional Status (PCFS) scale]. *G Ital Cardiol.* 2020;21(10):757.
- **47.** Curci C, Pisano F, Bonacci E, et al. Early rehabilitation in post-acute COVID-19 patients: data from an Italian COVID-19 rehabilitation unit and proposal of a treatment protocol. A cross-sectional study. *Eur J Phys Rehabil Med.* 2020;15:15.
- **48.** Curci C, Pisano F, Negrini F, De Sire A. Which are the main assessment tools of functional capacity in post-acute COVID-19 patients admitted to Rehabilitation Units? *Eur J Phys Rehabil Med.* 2020;16:16.
- **49.** d'Alessandro M, Bergantini L, Cameli P, et al. Serial KL-6 measurements in COVID-19 patients. *Intern Emerg Med.* 2021;16:16.
- **50.** Daher A, Balfanz P, Aetou M, et al. Clinical course of COVID-19 patients needing supplemental oxygen outside the intensive care unit. *Sci Rep.* 2021;11(1):2256.
- **51.** Dang JZ, Zhu GY, Yang YJ, Zheng F. Clinical characteristics of coronavirus disease 2019 in patients aged 80 years and older. *The Journal of Integrative Medicine*. 2020;10:10.
- **52.** Davido B, Seang S, Tubiana R, de Truchis P. Post-COVID-19 chronic symptoms: a postinfectious entity? *Clin Microbiol Infect.* 2020;23:23.
- **53.** de Havenon A, Ney JP, Callaghan B, et al. Impact of COVID-19 on Outcomes in Ischemic Stroke Patients in the United States. *J Stroke Cerebrovasc Dis.* 2021;30(2):105535.
- **54.** de Havenon A, Yaghi S, Mistry EA, et al. Endovascular thrombectomy in acute ischemic stroke patients with COVID-19: prevalence, demographics, and outcomes. *J Neurointerv Surg.* 2020;12(11):1045-1048.

- **55.** De Lorenzo R, Conte C, Lanzani C, et al. Residual clinical damage after COVID-19: A retrospective and prospective observational cohort study. *PLoS ONE [Electronic Resource]*. 2020;15(10):e0239570.
- **56.** Demeco A, Marotta N, Barletta M, et al. Rehabilitation of patients post-COVID-19 infection: a literature review. *J Int Med Res.* 2020;48(8):300060520948382.
- 57. Dhakal B, D'Souza A, Chhabra S, Hari P. Multiple myeloma and COVID-19. *Leukemia*. 2020;34(7):1961-1963.
- **58.** DheIr H, S SI, Yaylaci S, et al. Clinical course of COVID-19 disease in immunosuppressed renal transplant patients. *Turkish Journal of Medical Sciences*. 2020;13:13.
- **59.** Dillon K, Hook C, Coupland Z, Avery P, Taylor H, Lockyer A. Pre-hospital lowest recorded oxygen saturation independently predicts death in patients with COVID-19. *British Paramedic Journal*. 2020;5(3):59-65.
- **60.** Docherty AB, Harrison EM, Green CA, et al. Features of 16,749 hospitalised UK patients with COVID-19 using the ISARIC WHO Clinical Characterisation Protocol. 2020.
- **61.** Duan C, Zhang S, Wang J, Qian W, Han C, Hou X. Immuno-Inflammatory Characteristics in Low Severity COVID-19 Patients with Digestive Symptoms. *Gastroenterol Res Pract.* 2020;2020:1063254.
- **62.** Durmus E, Guneysu F. Evaluation of re-hospitalized COVID-19 patients in a hospital. *Rev Assoc Med Bras.* 2020;66(12):1690-1695.
- **63.** Dziewas R, Warnecke T, Zürcher P, Schefold JC. Dysphagia in COVID-19 –multilevel damage to the swallowing network? *Eur J Neurol.* 2020;27(9):e46-e47.
- 64. Eastin C, Eastin T. Clinical Characteristics of Coronavirus Disease 2019 in China: Guan W, Ni Z, Hu Y, et al. N Engl J Med. 2020 Feb 28 [Online ahead of print] DOI: 10.1056/NEJMoa2002032. *J Emerg Med.* 2020;58(4):711-712.
- **65.** Ebert TJ, Dugan S, Barta L, Gordon B, Nguyen-Ho C, Pagel PS. Clinical Features of COVID-19 Infection in Patients Treated at a Large Veterans Affairs Medical Center. *WMJ*. 2020;119(4):248-252.
- **66.** Emmerson C, Adamson JP, Turner D, et al. Risk factors for outbreaks of COVID-19 in care homes following hospital discharge: a national cohort analysis. 2020.
- **67.** Enzmann MO, Erickson MP, Grindeland CJ, Lopez SMC, Hoover SE, Leedahl DD. Treatment and preliminary outcomes of 150 acute care patients with COVID-19 in a rural health system in the Dakotas. *Epidemiol Infect.* 2020;148:e124.
- **68.** Ettman CK, Abdalla SM, Cohen GH, Sampson L, Vivier PM, Galea S. Prevalence of Depression Symptoms in US Adults Before and During the COVID-19 Pandemic. *JAMA Network Open.* 2020;3(9):e2019686.
- **69.** Falvey JR, Krafft C, Kornetti D. The Essential Role of Home- and Community-Based Physical Therapists During the COVID-19 Pandemic. *Phys Ther.* 2020;100(7):1058-1061.



- **70.** Ferrando C, Mellado-Artigas R, Gea A, et al. Patient characteristics, clinical course and factors associated to ICU mortality in critically ill patients infected with SARS-CoV-2 in Spain: A prospective, cohort, multicentre study. *Revista Espanola de Anestesiologia y Reanimacion.* 2020;13:13.
- 71. Field RE, Afzal I, Dixon J, Patel VR, Sarkar P, Marsh JE. Cohort profile: Preliminary experience of 500 COVID-19 postive cases at a South West London District General Hospital. 2020.
- 72. Filardo TD, Khan MR, Krawczyk N, et al. Comorbidity and clinical factors associated with COVID-19 critical illness and mortality at a large public hospital in New York City in the early phase of the pandemic (March-April 2020). *PLoS ONE [Electronic Resource]*. 2020;15(11):e0242760.
- **73.** Flatharta TO, Mulkerrin EC. Back to Basics: Giant Challenges to Addressing Isaac's "Geriatric Giants" Post COVID-19 Crisis. *Journal of Nutrition, Health & Aging.* 2020;24(7):705-707.
- 74. Fond G, Pauly V, Leone M, et al. Disparities in Intensive Care Unit Admission and Mortality Among Patients With Schizophrenia and COVID-19: A National Cohort Study. *Schizophr Bull.* 2020;22:22.
- **75.** Forlano R, Mullish BH, Mukherjee SK, et al. In-hospital mortality is associated with inflammatory response in NAFLD patients admitted for COVID-19. *PLoS ONE [Electronic Resource]*. 2020;15(10):e0240400.
- **76.** Fried MW, Crawford JM, Mospan AR, et al. Patient Characteristics and Outcomes of 11,721 Patients with COVID19 Hospitalized Across the United States. *Clin Infect Dis.* 2020;28:28.
- 77. Frija-Masson J, Debray MP, Gilbert M, et al. Functional characteristics of patients with SARS-CoV-2 pneumonia at 30 days post-infection. *Eur Respir J*. 2020;56(2):08.
- **78.** Fuglebjerg NJU, Jensen TO, Hoyer N, Ryrso CK, Madsen BL, Harboe ZB. Silent hypoxia in patients with SARS CoV-2 infection before hospital discharge. *Int J Infect Dis.* 2020;99:100-101.
- **79.** Garrigues E, Janvier P, Kherabi Y, et al. Post-discharge persistent symptoms and health-related quality of life after hospitalization for COVID-19. *J Infect*. 2020;24:24.
- **80.** Gluckman TJ, Wilson MA, Chiu ST, et al. Case Rates, Treatment Approaches, and Outcomes in Acute Myocardial Infarction During the Coronavirus Disease 2019 Pandemic. *JAMA Cardiology*. 2020;07:07.
- **81.** Goertz YMJ, Van Herck M, Delbressine JM, et al. Persistent symptoms 3 months after a SARS-CoV-2 infection: the post-COVID-19 syndrome? *Erj Open Research*. 2020;6(4).
- **82.** Goicoechea M, Sanchez Camara LA, Macias N, et al. COVID-19: clinical course and outcomes of 36 hemodialysis patients in Spain. *Kidney Int.* 2020;98(1):27-34.
- **83.** Gonzalez-Castro A, Garcia de Lorenzo A, Escudero-Acha P, Rodriguez-Borregan JC. Postintensive care syndrome after SARS-CoV-2 pandemic. *Med Intensiva*. 2020;27:27.



- **84.** Gordon WJ, Henderson D, DeSharone A, et al. Remote Patient Monitoring Program for Hospital Discharged COVID-19 Patients. *Appl Clin Inform.* 2020;11(5):792-801.
- **85.** Grasselli G, Greco M, Zanella A, et al. Risk Factors Associated With Mortality Among Patients With COVID-19 in Intensive Care Units in Lombardy, Italy. *JAMA Internal Medicine*. 2020;15:15.
- **86.** Grasselli G, Zangrillo A, Zanella A, et al. Baseline Characteristics and Outcomes of 1591 Patients Infected With SARS-CoV-2 Admitted to ICUs of the Lombardy Region, Italy. *JAMA*. 2020;04:06.
- **87.** Grutters LA, Majoor KI, Mattern ESK, Hardeman JA, van Swol CFP, Vorselaars ADM. Home telemonitoring makes early hospital discharge of COVID-19 patients possible. *J Am Med Inform Assoc.* 2020;15:15.
- **88.** Gupta S, Hayek SS, Wang W, et al. Factors Associated With Death in Critically Ill Patients With Coronavirus Disease 2019 in the US. *JAMA Internal Medicine*. 2020;07:15.
- **89.** Gustavson AM, Danilovich MK, Lessem R, Falvey JR. Addressing Rehabilitation Needs During a Pandemic: Solutions to Reduce Burden on Acute and Post-Acute Care. *J Am Med Dir Assoc.* 2020;21(7):995-997.
- **90.** Gutenbrunner C, Stokes EK, Dreinhofer K, et al. Why Rehabilitation must have priority during and after the COVID-19-pandemic: A position statement of the Global Rehabilitation Alliance. *J Rehabil Med.* 2020;52(7):jrm00081.
- **91.** Gutiérrez Rodríguez J, Montero Muñoz J, Jiménez Muela F, Guirola García-Prendes C, Martínez Rivera M, Gómez Armas L. Variables associated with mortality in a selected sample of patients older than 80 years and with some degree of functional dependence hospitalized for COVID-19 in a Geriatrics Service. *Revista Espanola de Geriatria y Gerontologia.* 2020.
- **92.** Ha TH, Ruano G, Lewis J. Comparison of epidemiological characteristics of COVID-19 patients in Vietnam. 2020.
- **93.** Hagg S, Jylhava J, Wang Y, et al. Age, Frailty, and Comorbidity as Prognostic Factors for Short-Term Outcomes in Patients With Coronavirus Disease 2019 in Geriatric Care. *J Am Med Dir Assoc.* 2020;21(11):1555-1559.e1552.
- **94.** Halpin SJ, McIvor C, Whyatt G, et al. Postdischarge symptoms and rehabilitation needs in survivors of COVID-19 infection: A cross-sectional evaluation. *J Med Virol*. 2020;30:30.
- **95.** Hayek SS, Brenner SK, Azam TU, et al. In-hospital cardiac arrest in critically ill patients with covid-19: multicenter cohort study. *BMJ*. 2020;371:m3513.
- **96.** Hernandez-Biette A, Sanz-Santos J, Boix-Palop L, Navarro Rolon A, Martinez-Palau M, de la Sierra Iserte A. Risk factors for later hospitalization of patients discharged from an emergency department with nonsevere COVID-19 symptoms. *Emergencias*. 2020;32(6):413-415.

- **97.** Hewitt J, Carter B, Vilches-Moraga A, et al. The effect of frailty on survival in patients with COVID-19 (COPE): a multicentre, European, observational cohort study. *The Lancet Public Health.* 2020;5(8):e444-e451.
- **98.** Higgins V, Sohaei D, Diamandis EP, Prassas I. COVID-19: from an acute to chronic disease? Potential long-term health consequences. *Crit Rev Clin Lab Sci.* 2020:1-23.
- **99.** Huang Y, Tan C, Wu J, et al. Impact of coronavirus disease 2019 on pulmonary function in early convalescence phase. *Respir Res.* 2020;21(1):163.
- **100.** Huang Z, Cao J, Yao Y, et al. The effect of RAS blockers on the clinical characteristics of COVID-19 patients with hypertension. *Annals of Translational Medicine*. 2020;8(7):430.
- **101.** Imam Z, Odish F, Armstrong J, et al. Independent Correlates of Hospitalization in 2040 Patients with COVID-19 at a Large Hospital System in Michigan, United States. *J Gen Intern Med.* 2020;35(8):2516-2517.
- **102.** Ito J, Seo R, Kawakami D, et al. Clinical characteristics and outcomes of critically ill patients with COVID-19 in Kobe, Japan: a single-center, retrospective, observational study. *J Anesth.* 2021;23:23.
- **103.** Jacobs LG, Gourna Paleoudis E, Lesky-Di Bari D, et al. Persistence of symptoms and quality of life at 35 days after hospitalization for COVID-19 infection. *PLoS ONE [Electronic Resource]*. 2020;15(12):e0243882.
- **104.** James MK, Kishore M, Lee SW. Demographic and Socioeconomic Characteristics of COVID-19 Patients Treated in the Emergency Department of a New York City Hospital. *J Community Health.* 2020;22:22.
- **105.** Javanian M, Bayani M, Shokri M, et al. Risk factors for mortality of 557 adult patients with COVID 19 in Babol, Northern Iran: a retrospective cohort study. *Bratisl Lek Listy*. 2021;122(1):34-38.
- **106.** Jehi L, Ji X, Milinovich A, et al. Development and validation of a model for individualized prediction of hospitalization risk in 4,536 patients with COVID-19. *PLoS ONE [Electronic Resource]*. 2020;15(8):e0237419.
- **107.** Jiang F, Deng L, Zhang L, Cai Y, Cheung CW, Xia Z. Review of the Clinical Characteristics of Coronavirus Disease 2019 (COVID-19). *J Gen Intern Med.* 2020;35(5):1545-1549.
- **108.** Jiang Y, He S, Zhang C, et al. Clinical characteristics of 60 discharged cases of 2019 novel coronavirus-infected pneumonia in Taizhou, China. *Annals of Translational Medicine*. 2020;8(8):547.
- **109.** Kemp HI, Corner E, Colvin LA. Chronic pain after COVID-19: implications for rehabilitation. *Br J Anaesth*. 2020.
- **110.** Kilaru AS, Lee K, Snider CK, et al. Return Hospital Admissions Among 1419 Covid-19 Patients Discharged from Five US Emergency Departments. *Acad Emerg Med.* 2020;27:27.

- **111.** Kim SY, Kumble S, Patel B, et al. Managing the Rehabilitation Wave: Rehabilitation Services for COVID-19 Survivors. *Arch Phys Med Rehabil*. 2020;101(12):2243-2249.
- **112.** King CS, Sahjwani D, Brown AW, et al. Outcomes of mechanically ventilated patients with COVID-19 associated respiratory failure. *PLoS ONE [Electronic Resource]*. 2020;15(11):e0242651.
- **113.** Kissling S, Rotman S, Gerber C, et al. Collapsing glomerulopathy in a COVID-19 patient. *Kidney Int.* 2020;98(1):228-231.
- **114.** Klok FA, Boon G, Barco S, et al. The Post-COVID-19 Functional Status scale: a tool to measure functional status over time after COVID-19. *Eur Respir J.* 2020;56(1):07.
- **115.** Knights H, Mayor N, Millar K, et al. Characteristics and outcomes of patients with COVID-19 at a district general hospital in Surrey, UK. *Clin Med (Northfield II)*. 2020;24:24.
- **116.** Knopp P, Miles A, Webb TE, et al. Presenting features of COVID-19 in older people: relationships with frailty, inflammation and mortality. *Eur Geriatr Med.* 2020;30:30.
- **117.** Kundi H, Cetin EHO, Canpolat U, et al. The role of Frailty on Adverse Outcomes Among Older Patients with COVID-19. *J Infect.* 2020;81(6):944-951.
- **118.** Kurth F, Roennefarth M, Thibeault C, et al. Studying the pathophysiology of coronavirus disease 2019: a protocol for the Berlin prospective COVID-19 patient cohort (Pa-COVID-19). *Infection.* 2020;48(4):619-626.
- **119.** Larsson E, Brattstrom O, Agvald-Ohman C, et al. Characteristics and outcomes of patients with COVID-19 admitted to ICU in a tertiary hospital in Stockholm, Sweden. *Acta Anaesthesiol Scand.* 2021;65(1):76-81.
- **120.** Laszkowska M, Faye AS, Judith, et al. Disease Course and Outcomes of COVID-19 Among Hospitalized Patients With Gastrointestinal Manifestations. *Clin Gastroenterol Hepatol.* 2020;30:30.
- **121.** Leigh AE, McCall J, Burke RV, Rome R, Raines AM. Predictors of functional dependence after COVID-19: A retrospective examination among veterans. *Am J Phys Med Rehabil.* 2020;12:12.
- **122.** Leijte WT, Wagemaker NMM, van Kraaij TDA, et al. [Mortality and re-admission after hospitalization with COVID-19]. *Ned Tijdschr Geneeskd*. 2020;164(11):19.
- **123.** Lendorf ME, Boisen MK, Kristensen PL, et al. Characteristics and early outcomes of patients hospitalised for COVID-19 in North Zealand, Denmark. *Dan Med J.* 2020;67(9):12.
- **124.** Lenka J, Chhabria MS, Sharma N, et al. Clinical characteristics and outcomes of critically ill patients with COVID-19 in a tertiary community hospital in upstate New York. 2020.
- **125.** Levine DM, Lipsitz SR, Co Z, Song W, Dykes PC, Samal L. Derivation of a Clinical Risk Score to Predict 14-Day Occurrence of Hypoxia, ICU Admission, and Death Among Patients with Coronavirus Disease 2019. *J Gen Intern Med.* 2020;03:03.
- **126.** Li J, Qi M, Werner RM. Assessment of Receipt of the First Home Health Care Visit After Hospital Discharge Among Older Adults. *JAMA Network Open.* 2020;3(9):e2015470.



- **127.** Li J, Wei X, Tian W, et al. Clinical features of discharged COVID-19 patients with an extended SARS-CoV-2 RNA positive signal in respiratory samples. *Virus Res.* 2020;286:198047.
- **128.** Li R, Tian J, Yang F, et al. Clinical characteristics of 225 patients with COVID-19 in a tertiary Hospital near Wuhan, China. *J Clin Virol.* 2020;127.
- **129.** Li Z, Zheng C, Duan C, et al. Rehabilitation needs of the first cohort of post-acute COVID-19 patients in Hubei, China. *European journal of physical & rehabilitation medicine*. 2020;56(3):339-344.
- **130.** Liotta EM, Batra A, Clark JR, et al. Frequent neurologic manifestations and encephalopathy-associated morbidity in Covid-19 patients. *Annals of Clinical & Translational Neurology*. 2020;7(11):2221-2230.
- **131.** Liu CH, Stevens C, Conrad RC, Hahm HC. Evidence for elevated psychiatric distress, poor sleep, and quality of life concerns during the COVID-19 pandemic among U.S. young adults with suspected and reported psychiatric diagnoses. *Psychiatry Res.* 2020;292:113345.
- **132.** Liu J, Zhang S, Wu Z, et al. Clinical outcomes of COVID-19 in Wuhan, China: a large cohort study. *Annals of Intensive Care*. 2020;10(1):99.
- **133.** Liu K, Zhang W, Yang Y, Zhang J, Li Y, Chen Y. Respiratory rehabilitation in elderly patients with COVID-19: A randomized controlled study. *Complement Ther Clin Pract.* 2020;39:101166.
- **134.** Long L, Zeng X, Zhang X, et al. Short-term outcomes of COVID-19 and risk factors for progression. *Eur Respir J.* 2020;318(6).
- **135.** Lopez-Barbeito B, Garcia-Martinez A, Coll-Vinent B, et al. Factors associated with revisits by patients with SARS-CoV-2 infection discharged from a hospital emergency department. *Emergencias.* 2020;32(6):386-394.
- **136.** Ludwig M, Jacob J, Basedow F, Andersohn F, Walker J. Clinical outcomes and characteristics of patients hospitalized for Influenza or COVID-19 in Germany. *Int J Infect Dis.* 2020;103:316-322.
- **137.** Magro B, Zuccaro V, Novelli L, et al. Predicting in-hospital mortality from Coronavirus Disease 2019: A simple validated app for clinical use. *PLoS ONE [Electronic Resource]*. 2021;16(1):e0245281.
- **138.** Mahale N, Rajhans P, Godavarthy P, et al. A Retrospective Observational Study of Hypoxic COVID-19 Patients Treated with Immunomodulatory Drugs in a Tertiary Care Hospital. *Indian J Crit Care Med.* 2020;24(11):1020-1027.
- **139.** Maldonado M, Ossorio M, Del Peso G, et al. COVID-19 incidence and outcomes in a home dialysis unit in Madrid (Spain) at the height of the pandemic. *Nefrologia*. 2020;05:05.
- 140. Mallow PJ, Belk KW, Topmiller M, Hooker EA. Outcomes of Hospitalized COVID-19 Patients by Risk Factors: Results from a United States Hospital Claims Database. *Journal of Health Economics & Outcomes Research*. 2020;7(2):165-174.

- **141.** Mandal S, Barnett J, Brill SE, et al. 'Long-COVID': a cross-sectional study of persisting symptoms, biomarker and imaging abnormalities following hospitalisation for COVID-19. *Thorax.* 2020;10:10.
- **142.** Mandora E, Comini L, Olivares A, et al. Patients recovering from COVID-19 pneumonia in sub-acute care exhibit severe frailty: Role of the nurse assessment. *J Clin Nurs*. 2021;12:12.
- **143.** Mangia LRL, Soares MB, de Souza TSC, De Masi RDJ, Scarabotto PC, Hamerschmidt R. Objective evaluation and predictive value of olfactory dysfunction among patients hospitalized with COVID-19. *Auris Nasus Larynx*. 2021;23:23.
- 144. Marbach JA, Alhassani S, Chong AY, MacPhee E, Le May M. A Novel Protocol for Very Early Hospital Discharge following STEMI. *Can J Cardiol.* 2020;22:22.
- **145.** Marengoni A, Zucchelli A, Vetrano DL, et al. Beyond chronological age: Frailty and multimorbidity predict in-hospital mortality in patients with coronavirus disease 2019. *Journals of Gerontology Series A Biological Sciences & Medical Sciences*. 2020;20:20.
- **146.** Martinez-Garcia M, Bal-Alvarado M, Santos Guerra F, et al. Monitoring of COVID-19 patients by telemedicine with telemonitoring. *Rev Clin Esp.* 2020;05:05.
- 147. McDonough G, Khaing P, Treacy T, McGrath C, Yoo EJ. The Use of High-Flow Nasal Oxygen in the ICU as a First-Line Therapy for Acute Hypoxemic Respiratory Failure Secondary to Coronavirus Disease 2019. *Critical Care Explorations*. 2020;2(10):e0257.
- **148.** McLoughlin BC, Miles A, Webb TE, et al. Functional and cognitive outcomes after COVID-19 delirium. *Eur Geriatr Med.* 2020;14:14.
- 149. McWilliams D, Weblin J, Hodson J, Veenith T, Whitehouse T, Snelson C. Rehabilitation Levels in Patients with COVID-19 Admitted to Intensive Care Requiring Invasive Ventilation. An Observational Study. *Annals of the American Thoracic Society*. 2021;18(1):122-129.
- **150.** Mei Q, Li J, Du R, Yuan X, Li M, Li J. Assessment of patients who tested positive for COVID-19 after recovery. *The Lancet Infectious Diseases*. 2020;20(9):1004-1005.
- **151.** Mendes A, Herrmann FR, Genton L, et al. Incidence, characteristics and clinical relevance of acute stroke in old patients hospitalized with COVID-19. *BMC Geriatr.* 2021;21(1):52.
- **152.** Mendez R, Balanza Martinez V, Luperdi SC, et al. Short-term Neuropsychiatric Outcomes and Quality of Life in COVID-19 Survivors. 2020.
- **153.** Michel JP, Maggi S, Ecarnot F. Raising awareness of the needs of older COVID patients after hospital discharge. *Aging Clin Exp Res.* 2020;32(8):1595-1598.
- **154.** Mishra V, Burma AD, Das SK, Parivallal MB, Amudhan S, Rao GN. COVID-19-Hospitalized Patients in Karnataka: Survival and Stay Characteristics. *Indian J Public Health.* 2020;64(Supplement):S221-S224.
- **155.** Mo X, Jian W, Su Z, et al. Abnormal pulmonary function in COVID-19 patients at time of hospital discharge. *Eur Respir J.* 2020;55(6).



- **156.** Mody A, Lyons PG, Guillamet CV, et al. The Clinical Course of COVID-19 Disease in a US Hospital System: a Multi-state Analysis. *Am J Epidemiol*. 2020;22:22.
- **157.** Mohamed Hussein A, Galal I, Saad M, et al. Post-COVID-19 Functional Status: Relation to age, smoking, hospitalization and comorbidities. 2020.
- **158.** Moreno-Perez O, Merino E, Leon-Ramirez JM, et al. Post-acute COVID-19 Syndrome. Incidence and risk factors: a Mediterranean cohort study. *J Infect*. 2021;12:12.
- **159.** Morgan A. Long-term outcomes from critical care. *Surgery*. 2021;39(1):53-57.
- **160.** Negrini F, Ferrario I, Mazziotti D, et al. Neuropsychological Features of Severe Hospitalized Coronavirus Disease 2019 Patients at Clinical Stability and Clues for Postacute Rehabilitation. *Arch Phys Med Rehabil.* 2021;102(1):155-158.
- **161.** Network C-IGobotR, the C-ICUI. Clinical characteristics and day-90 outcomes of 4244 critically ill adults with COVID-19: a prospective cohort study. *Intensive Care Med.* 2021;47(1):60-73.
- **162.** Nie L, Dai K, Wu J, et al. Clinical characteristics and risk factors for in-hospital mortality of lung cancer patients with COVID-19: A multicenter, retrospective, cohort study. *Thoracic Cancer*. 2021;12(1):57-65.
- **163.** Nusair S. Abnormal carbon monoxide diffusion capacity in COVID-19 patients at time of hospital discharge. *Eur Respir J.* 2020;56(1):07.
- **164.** O'Brien H, Tracey MJ, Ottewill C, et al. An integrated multidisciplinary model of COVID-19 recovery care. *Ir J Med Sci.* 2020;07:07.
- **165.** Ogedegbe G, Ravenell J, Adhikari S, et al. Assessment of Racial/Ethnic Disparities in Hospitalization and Mortality in Patients With COVID-19 in New York City. *JAMA Network Open.* 2020;3(12):e2026881.
- **166.** Palich R, Wakim Y, Itani O, et al. Clinical, biological and radiological features, 4-week outcomes and prognostic factors in COVID-19 elderly inpatients. *Infect Dis Now*. 2021;18:18.
- **167.** Pancera S, Bianchi LNC, Porta R, Galeri S, Carrozza MC, Villafane JH. Feasibility of subacute rehabilitation for mechanically ventilated patients with COVID-19 disease: a retrospective case series. *Int J Rehabil Res.* 2020;14:14.
- **168.** Paranjpe I, Russak AJ, De Freitas JK, et al. Retrospective cohort study of clinical characteristics of 2199 hospitalised patients with COVID-19 in New York City. *BMJ Open*. 2020;10(11):e040736.
- **169.** Patel K, Straudi S, Yee Sien N, Fayed N, Melvin JL, Sivan M. Applying the WHO ICF Framework to the Outcome Measures Used in the Evaluation of Long-Term Clinical Outcomes in Coronavirus Outbreaks. *International Journal of Environmental Research & Public Health [Electronic Resource]*. 2020;17(18):05.

- **170.** Pellaud C, Grandmaison G, Pham Huu Thien HP, et al. Characteristics, comorbidities, 30day outcome and in-hospital mortality of patients hospitalised with COVID-19 in a Swiss area - a retrospective cohort study. *Swiss Med Wkly*. 2020;150:w20314.
- 171. Pinto M, Gimigliano F, De Simone S, Costa M, Bianchi AAM, Iolascon G. Post-Acute COVID-19 Rehabilitation Network Proposal: From Intensive to Extensive and Home-Based IT Supported Services. *International Journal of Environmental Research & Public Health [Electronic Resource]*. 2020;17(24):14.
- **172.** Poussardin C, Oulehri W, Isner ME, Mertes PM, Collange O. In-ICU COVID-19 patients' characteristics for an estimation in post-ICU rehabilitation care requirement. *Anaesthesia Critical Care & Pain Medicine*. 2020;39(4):479-480.
- **173.** Puchner B, Sahanic S, Kirchmair R, et al. Beneficial effects of multi-disciplinary rehabilitation in post-acute COVID-19 an observational cohort study. *Eur J Phys Rehabil Med.* 2021;15:15.
- **174.** Rahmani H, Davoudi-Monfared E, Nourian A, et al. Comparing outcomes of hospitalized patients with moderate and severe COVID-19 following treatment with hydroxychloroquine plus atazanavir/ritonavir. *Daru: Journal of Faculty of Pharmacy, Tehran University of Medical Sciences.* 2020;28:28.
- **175.** Ramani C, Davis EM, Kim JS, Provencio JJ, Enfield KB, Kadl A. Post-Intensive Care Unit COVID-19 Outcomes-a Case Series. *Chest.* 2020;21:21.
- **176.** Ramos-Araque ME, Siegler JE, Ribo M, et al. Stroke etiologies in patients with COVID-19: the SVIN COVID-19 multinational registry. *BMC Neurol.* 2021;21(1):43.
- **177.** Rashidi F, Barco S, Kamangar F, et al. Incidence of symptomatic venous thromboembolism following hospitalization for coronavirus disease 2019: Prospective results from a multi-center study. *Thromb Res.* 2020;198:135-138.
- **178.** Rasidovic D, Ahmed I, Thomas C, et al. Impact of COVID-19 on clinical outcomes for patients with fractured hip: a multicentre observational cohort study. *Bone & Joint Open*. 2020;1(11):697-705.
- **179.** Reforma LG, Duffy C, Collier AY, et al. A multidisciplinary telemedicine model for management of COVID-19 in obstetric patients. *American Journal of Obstetrics & Gynecology MFM*. 2020:100180.
- **180.** Renelus BD, Khoury NC, Chandrasekaran K, et al. Racial Disparities in COVID-19 Hospitalization and In-hospital Mortality at the Height of the New York City Pandemic. *Journal of Racial & Ethnic Health Disparities*. 2020;18:18.
- **181.** Rivera-Izquierdo M, Del Carmen Valero-Ubierna M, JL Rd, et al. Sociodemographic, clinical and laboratory factors on admission associated with COVID-19 mortality in hospitalized patients: A retrospective observational study. *PLoS ONE [Electronic Resource]*. 2020;15(6):e0235107.
- **182.** Rivera-Lillo G, Torres-Castro R, Fregonezi G, Vilaro J, Puppo H. Challenge for Rehabilitation After Hospitalization for COVID-19. *Arch Phys Med Rehabil.* 2020;101(8):1470-1471.



- **183.** Rodriguez-Garcia JL, Sanchez-Nievas G, Arevalo-Serrano J, Garcia-Gomez C, Jimenez-Vizuete JM, Martinez-Alfaro E. Baricitinib improves respiratory function in patients treated with corticosteroids for SARS-CoV-2 pneumonia: an observational cohort study. *Rheumatology*. 2021;60(1):399-407.
- **184.** Rokadiya S, Gil E, Stubbs C, Bell D, Herbert R. COVID-19: Outcomes of patients with confirmed COVID-19 re-admitted to hospital. *J Infect.* 2020;81(3):e18-e19.
- **185.** Rosen K, Patel M, Lawrence C, Mooney B. Delivering Telerehabilitation to COVID-19 Inpatients: A Retrospective Chart Review Suggests It Is a Viable Option. *HSS J.* 2020:1-7.
- **186.** Roth C, Berat N, Schnider A, Graf C. [Feedback on post COVID-19 rehabilitation]. *Rev Med Suisse*. 2020;16(703):1507-1510.
- **187.** Rovere Querini P, De Lorenzo R, Conte C, et al. Post-COVID-19 follow-up clinic: depicting chronicity of a new disease. *Acta Bio-Medica de l Ateneo Parmense*. 2020;91(9-S):22-28.
- **188.** Russell FM, Wang A, Ehrman RR, Jacobs J, Croft A, Larsen C. Risk factors associated with hospital admission in COVID-19 patients initially admitted to an observation unit. *Am J Emerg Med.* 2020;08:08.
- **189.** Sagarra-Romero L, Vinas-Barros A. COVID-19: Short and Long-Term Effects of Hospitalization on Muscular Weakness in the Elderly. *International Journal of Environmental Research & Public Health [Electronic Resource]*. 2020;17(23):24.
- **190.** Sakai T, Hoshino C, Yamaguchi R, Hirao M, Nakahara R, Okawa A. Remote rehabilitation for patients with COVID-19. *J Rehabil Med.* 2020;52(9):jrm00095.
- **191.** Sami R, Soltaninejad F, Amra B, et al. A one-year hospital-based prospective COVID-19 open-cohort in the Eastern Mediterranean region: The Khorshid COVID Cohort (KCC) study. 2020.
- **192.** Santeusanio AD, Menon MC, Liu C, et al. Influence of patient characteristics and immunosuppressant management on mortality in kidney transplant recipients hospitalized with coronavirus disease 2019 (COVID-19). *Clin Transplant*. 2021:e14221.
- **193.** Sauvant C, Bodet C, Moriclet T, et al. [Role of physical and rehabilitation medicine in the aftermath of SARS-CoV-2 disease]. *Rev Med Liege*. 2020;75(S1):153-158.
- **194.** Schiavone M, Gasperetti A, Mancone M, et al. Oral anticoagulation and clinical outcomes in COVID-19: An Italian multicenter experience. *Int J Cardiol.* 2021;323:276-280.
- **195.** Scialpi M, Piscioli I. Chest computed tomography in recovered and discharged COVID-19 patients. *Lung India*. 2020;37(4):349-350.
- **196.** Sharma AK, Ahmed A, Baig VN, et al. Characteristics and Outcomes of Hospitalized Young Adults with Mild Covid -19. *J Assoc Physicians India*. 2020;68(8):62-65.
- **197.** Sharma G, Volgman AS, Michos ED. Sex Differences in Mortality From COVID-19 Pandemic: Are Men Vulnerable and Women Protected? *JACC: Case Reports*. 2020;2(9):1407-1410.



- **198.** Sharp AL, Huang BZ, Broder B, et al. Identifying patients with symptoms suspicious for COVID-19 at elevated risk of adverse events: The COVAS score. *Am J Emerg Med.* 2020;05:05.
- **199.** Shaw B, Daskareh M, Gholamrezanezhad A. The lingering manifestations of COVID-19 during and after convalescence: update on long-term pulmonary consequences of coronavirus disease 2019 (COVID-19). *Radiologia Medica*. 2020;01:01.
- **200.** Shi P, Ren G, Yang J, et al. Clinical characteristics of imported and second-generation COVID-19 cases outside Wuhan, China: A multicenter retrospective study. 2020.
- **201.** Sigfrid L, Cevik M, Jesudason E, et al. What is the recovery rate and risk of long-term consequences following a diagnosis of COVID-19? A harmonised, global longitudinal observational study. 2020.
- **202.** Simpson R, Robinson L. Rehabilitation After Critical Illness in People With COVID-19 Infection. *Am J Phys Med Rehabil.* 2020;99(6):470-474.
- **203.** Singh SJ, Barradell AC, Greening NJ, et al. British Thoracic Society survey of rehabilitation to support recovery of the post-COVID-19 population. *BMJ Open.* 2020;10(12):e040213.
- **204.** Snipelisky D, Johnson R, Prasad R, Lakhani B, Ellington J. Characteristics and Outcomes Based on Perceived Illness Severity in SARS-CoV-2. *South Med J.* 2020;113(12):618-622.
- **205.** Sohn L, Lysaght M, Schwartzman WA, Simon SR, Goetz MB, Yoshikawa T. Establishment of a COVID-19 Recovery Unit in a Veterans Affairs Post-Acute Facility. *J Am Geriatr Soc.* 2020;18:18.
- **206.** Soleimani A, Kazemian S, Karbalai Saleh S, et al. Effects of Angiotensin Receptor Blockers (ARBs) on In-Hospital Outcomes of Patients With Hypertension and Confirmed or Clinically Suspected COVID-19. *Am J Hypertens*. 2020;33(12):1102-1111.
- **207.** Somani SS, Richter F, Fuster V, et al. Characterization of Patients Who Return to Hospital Following Discharge from Hospitalization for COVID-19. *J Gen Intern Med.* 2020;19:19.
- **208.** Song J, Hu W, Yu Y, et al. A Comparison of Clinical Characteristics and Outcomes in Elderly and Younger Patients with COVID-19. *Med Sci Monit*. 2020;26:e925047.
- **209.** Spruit MA, Holland AE, Singh SJ, Tonia T, Wilson KC, Troosters T. COVID-19: Interim Guidance on Rehabilitation in the Hospital and Post-Hospital Phase from a European Respiratory Society and American Thoracic Society-coordinated International Task Force. *Eur Respir J.* 2020;13:13.
- **210.** Sun T, Guo L, Tian F, et al. Rehabilitation of patients with COVID-19. *Expert Rev Respir Med.* 2020;15:15.
- **211.** Temperoni C, Grieco S, Pasquini Z, et al. Clinical characteristics, management and health related quality of life in young to middle age adults with COVID-19. *BMC Infect Dis.* 2021;21(1):134.

- **212.** Thomson RJ, Hunter J, Dutton J, et al. Clinical characteristics and outcomes of critically ill patients with COVID-19 admitted to an intensive care unit in London: A prospective observational cohort study. *PLoS ONE [Electronic Resource]*. 2020;15(12):e0243710.
- **213.** Thornton J. Covid-19: the challenge of patient rehabilitation after intensive care. *BMJ*. 2020;369:m1787.
- **214.** Torres-Castro R, Solis-Navarro L, Sitja-Rabert M, Vilaro J. Functional Limitations Post-COVID-19: A Comprehensive Assessment Strategy. *Arch Bronconeumol.* 2021;57 Suppl 1:7-8.
- **215.** Townsend L, Dyer AH, Jones K, et al. Persistent fatigue following SARS-CoV-2 infection is common and independent of severity of initial infection. 2020.
- **216.** Uyaroglu OA, Basaran NC, Ozisik L, et al. 30-Day Readmission Rate Of Covid-19 Patients Discharged From A Tertiary Care University Hospital In Turkey; An Observational, Single-Center Study. *Int J Qual Health Care*. 2020;26:26.
- **217.** Vallecillo G, Anguera M, Martin N, Robles MJ. Effectiveness of an Acute Care for Elders unit at a long-term care facility for frail older patients with COVID-19. *Geriatric Nursing*. 2020;14:14.
- **218.** van den Borst B, Peters JB, Brink M, et al. Comprehensive health assessment three months after recovery from acute COVID-19. *Clin Infect Dis.* 2020;21:21.
- **219.** Vanhems P, Gustin MP, Elias C, et al. Factors associated with admission to intensive care units in COVID-19 patients in Lyon-France. *PLoS ONE [Electronic Resource]*. 2021;16(1):e0243709.
- **220.** Vitacca M, Migliori GB, Spanevello A, Melazzini MG, Ambrosino N, network C-IMI. Management and outcomes of post-acute COVID-19 patients in Northern Italy. *Eur J Intern Med.* 2020;78:159-160.
- **221.** Vizcaychipi MP, Shovlin CL, McCarthy A, et al. Increase in COVID-19 inpatient survival following detection of Thromboembolic and Cytokine storm risk from the point of admission to hospital by a near real time Traffic-light System (TraCe-Tic). *Braz J Infect Dis.* 2020;18:18.
- **222.** Wang D, Hu B, Hu C, et al. Clinical Characteristics of 138 Hospitalized Patients With 2019 Novel Coronavirus-Infected Pneumonia in Wuhan, China. *JAMA*. 2020;07:07.
- **223.** Wang D, Yin Y, Hu C, et al. Clinical course and outcome of 107 patients infected with the novel coronavirus, SARS-CoV-2, discharged from two hospitals in Wuhan, China. *Crit Care.* 2020;24(1):188.
- **224.** Wang JY, Chang SY, Huang YW, Chang SC. Serology-positive but minimally symptomatic COVID-19 may still cause lung injury and lung function impairment. *Int J Tuberc Lung Dis.* 2020;24(6):568-569.
- **225.** Wang X, Xu H, Jiang H, et al. The Clinical Features and Outcomes of Discharged Coronavirus Disease 2019 Patients: A Prospective Cohort Study. *QJM*. 2020;22:22.

- **226.** Wang Z, Zheutlin A, Kao YH, et al. Hospitalised COVID-19 patients of the Mount Sinai Health System: a retrospective observational study using the electronic medical records. *BMJ Open.* 2020;10(10):e040441.
- **227.** Weerahandi H, Hochman KA, Simon E, et al. Post-discharge health status and symptoms in patients with severe COVID-19. *MedRxiv : the Preprint Server for Health Sciences*. 2020;14:14.
- 228. Wilson C. What comes after the ICU? New Scientist. 2020;246(3281):9.
- **229.** Wu J, Liu X, Liu J, et al. Coronavirus Disease 2019 Test Results After Clinical Recovery and Hospital Discharge Among Patients in China. *JAMA Network Open.* 2020;3(5):e209759.
- **230.** Wu Y, Hou B, Liu J, Chen Y, Zhong P. Risk Factors Associated With Long-Term Hospitalization in Patients With COVID-19: A Single-Centered, Retrospective Study. *Frontiers in Medicine*. 2020;7:315.
- **231.** Xing QQ, Dong X, Ren YD, et al. Liver Chemistries in Patients with COVID-19 Who Discharged alive or Died: A Meta-analysis. *Hepatology Communications*. 2020;21:21.
- **232.** Xu T, Huang R, Zhu L, et al. Epidemiological and clinical features of asymptomatic patients with SARS-CoV-2 infection. *J Med Virol*. 2020;28:28.
- **233.** Yan B, Song L, Guo J, Wang Y, Peng L, Li D. Association Between Clinical Characteristics and Short-Term Outcomes in Adult Male COVID-19 Patients With Mild Clinical Symptoms: A Single-Center Observational Study. *Frontiers in Medicine*. 2020;7:571396.
- **234.** Yan X, Han X, Peng D, et al. Clinical Characteristics and Prognosis of 218 Patients With COVID-19: A Retrospective Study Based on Clinical Classification. *Frontiers in Medicine*. 2020;7:485.
- **235.** Yang B, Li L, Wang GS. Lung Herniation Mimicking COVID-19. *Arch Bronconeumol.* 2020;56:35.
- **236.** Yang SS, Lipes J, Dial S, et al. Outcomes and clinical practice in patients with COVID-19 admitted to the intensive care unit in Montreal, Canada: a descriptive analysis. *CMAJ open*. 2020;8(4):E788-E795.
- **237.** Yang X, Yu Y, Xu J, et al. Clinical course and outcomes of critically ill patients with SARS-CoV-2 pneumonia in Wuhan, China: a single-centered, retrospective, observational study. *The Lancet Respiratory Medicine*. 2020;8(5):475-481.
- **238.** Ye S, Hiura G, Fleck E, et al. Hospital Readmissions After Implementation of a Discharge Care Program for Patients with COVID-19 Illness. *J Gen Intern Med.* 2021;14:14.
- **239.** Yu Z, Ke Y, Xie J, et al. Clinical characteristics on admission predict in-hospital fatal outcome in patients aged >=75 years with novel coronavirus disease (COVID-19): a retrospective cohort study. *BMC Geriatr.* 2020;20(1):514.
- **240.** Yue H, Bai X, Wang J, et al. Clinical characteristics of coronavirus disease 2019 in Gansu province, China. *Annals of Palliative Medicine*. 2020;9(4):1404-1412.



- **241.** Zhang G, Hu C, Luo L, et al. Clinical features and short-term outcomes of 221 patients with COVID-19 in Wuhan, China. *J Clin Virol*. 2020;127:104364.
- **242.** Zhang G, Hu C, Luo L, et al. Clinical features and outcomes of 221 patients with COVID-19 in Wuhan, China. 2020.
- 243. Zhang YT, Deng AP, Hu T, et al. [Clinical outcomes of COVID-19 cases and influencing factors in Guangdong province]. *Chung-Hua Liu Hsing Ping Hsueh Tsa Chih Chinese Journal of Epidemiology*. 2020;41(0):E057.
- **244.** Zhao W, Yu S, Zha X, et al. Clinical characteristics and durations of hospitalized patients with COVID-19 in Beijing: a retrospective cohort study. 2020.
- **245.** Zheng J, Zhou R, Chen F, et al. Incidence, clinical course and risk factor for recurrent PCR positivity in discharged COVID-19 patients in Guangzhou, China: A prospective cohort study. *PLoS Neglected Tropical Diseases [electronic resource]*. 2020;14(8):e0008648.
- **246.** Zhong ZF, Huang J, Yang X, et al. Epidemiological and clinical characteristics of COVID-19 patients in Hengyang, Hunan Province, China. *World Journal of Clinical Cases*. 2020;8(12):2554-2565.
- 247. Zuccaro V, Celsa C, Sambo M, et al. Competing-risk analysis of coronavirus disease 2019 in-hospital mortality in a Northern Italian centre from SMAtteo COvid19 REgistry (SMACORE). *Sci Rep.* 2021;11(1):113