<u>Evidence-based Synthesis Program</u>

QUERI

Interventions to Support Caregivers or Families of Patients with TBI, PTSD, or Polytrauma: A Systematic Review

February 2018

Prepared for: Department of Veterans Affairs Veterans Health Administration Quality Enhancement Research Initiative Health Services Research & Development Service Washington, DC 20420

Prepared by: Evidence-based Synthesis Program (ESP) Center Durham Veterans Affairs Healthcare System Durham, NC John W. Williams Jr., MD, MHSc, Director

Investigators:

Co-Investigators:

Megan E. Shepherd-Banigan, PhD, MPH Jennifer R. McDuffie, PhD Abigail Shapiro, PhD Mira Brancu, PhD Nina Sperber, PhD Neha N. Mehta, MD Courtney H. van Houtven, PhD John W. Williams Jr, MD, MHSc

Research Associate: Avishek Nagi, MS

Medical Editor: Liz Wing, MA



PREFACE

The VA Evidence-based Synthesis Program (ESP) was established in 2007 to provide timely and accurate syntheses of targeted health care topics of particular importance to clinicians, managers, and policymakers as they work to improve the health and health care of Veterans. QUERI provides funding for four ESP Centers, and each Center has an active University affiliation. Center Directors are recognized leaders in the field of evidence synthesis with close ties to the AHRQ Evidence-based Practice Centers. The ESP is governed by a Steering Committee comprised of participants from VHA Policy, Program, and Operations Offices, VISN leadership, field-based investigators, and others as designated appropriate by QUERI/HSR&D.

The ESP Centers generate evidence syntheses on important clinical practice topics. These reports help:

- Develop clinical policies informed by evidence;
- Implement effective services to improve patient outcomes and to support VA clinical practice guidelines and performance measures; and
- Set the direction for future research to address gaps in clinical knowledge.

The ESP disseminates these reports throughout VA and in the published literature; some evidence syntheses have informed the clinical guidelines of large professional organizations.

The ESP Coordinating Center (ESP CC), located in Portland, Oregon, was created in 2009 to expand the capacity of QUERI/HSR&D and is charged with oversight of national ESP program operations, program development and evaluation, and dissemination efforts. The ESP CC establishes standard operating procedures for the production of evidence synthesis reports; facilitates a national topic nomination, prioritization, and selection process; manages the research portfolio of each Center; facilitates editorial review processes; ensures methodological consistency and quality of products; produces "rapid response evidence briefs" at the request of VHA senior leadership; collaborates with HSR&D Center for Information Dissemination and Education Resources (CIDER) to develop a national dissemination strategy for all ESP products; and interfaces with stakeholders to effectively engage the program.

Comments on this evidence report are welcome and can be sent to Nicole Floyd, ESP CC Program Manager, at <u>Nicole.Floyd@va.gov</u>.

Recommended citation: Shepherd-Banigan ME, McDuffie JR, Shapiro A, Brancu M, Sperber N, Mehta NN, van Houtven CH, Williams JW Jr. Interventions to Support Caregivers or Families of Patients with TBI, PTSD, or Polytrauma: A Systematic Review. VA ESP Project #09-009; 2018.

This report is based on research conducted by the Evidence-based Synthesis Program (ESP) Center located at the **Durham VA Medical Center, Durham, NC**, funded by the Department of Veterans Affairs, Veterans Health Administration, Office of Research and Development, Quality Enhancement Research Initiative. The findings and conclusions in this document are those of the author(s) who are responsible for its contents; the findings and conclusions do not necessarily represent the views of the Department of Veterans Affairs or the United States government. Therefore, no statement in this article should be construed as an official position of the Department of Veterans Affairs. No investigators have any affiliations or financial involvement (*eg*, employment, consultancies, honoraria, stock ownership or options, expert testimony, grants or patents received or pending, or royalties) that conflict with material presented in the report.



STAKEHOLDERS AND TECHNICAL EXPERT PANEL

In designing the study questions and methodology at the outset of this report, the ESP consulted several technical and content experts. Broad expertise and perspectives were sought. Divergent and conflicting opinions are common and perceived as healthy scientific discourse that results in a thoughtful, relevant systematic review. Therefore, in the end, study questions, design, methodologic approaches, and/or conclusions do not necessarily represent the views of individual technical and content experts.

The list of stakeholders and members of the Technical Expert Panel (TEP) who provided input to this report follows.

Stakeholders

Margaret Kabat, LCSW-C National Director VA Caregiver Support Program

Shirley Glynn, PhD Program Manager VA National Family Services Evidence-Based Clinical Training Program

Technical Expert Panel

Josephine (Jo) Jacobs, PhD Health Economist Health Economics Resource Center

Joel Scholten, MD Associate Chief of Staff for Rehabilitation Services

Ranak Trivedi, PhD Research Health Science Specialist Center for Innovation to Implementation

Kł

CORRIGENDUM

In this updated report (February 13, 2018), we made the following changes:

- 1. Correctly attributed the findings on caregiver burden to Moriarty et al 2016 instead of Winter et al 2016. These publications reported results from the same study, but the findings about caregiver burden were published by Moriarty and colleagues.
- 2. As a result of study details published in Moriarty et al 2016, we updated the risk of bias of the overall study from unclear to low. This contributed to a change in the strength of evidence from low to moderate for the meta-analyses that included results published by Winter et al 2016: overall patient function, physical function, and caregiver psychological symptoms. These strength of evidence ratings have been updated.
- 3. We added Hanks et al 2012 to the meta-analysis for patient physical function after realizing that it had been erroneously omitted; we have updated the results from that meta-analysis throughout the report.

TABLE OF CONTENTS

PREFACEI
STAKEHOLDERS AND TECHNICAL EXPERT PANEL II
CORRIGENDUMIII
EXECUTIVE SUMMARY
Introduction1
Methods1
Data Sources and Searches1
Study Selection1
Data Abstraction and Quality Assessment
Data Synthesis and Analysis
Results
Results of Literature Search
Summary of Results for Key Questions
Strength of Evidence for Effects of Family Caregiving Interventions in TBI
Strength of Evidence for Effects of Family Caregiving Interventions in PTSD
Discussion
Key Findings and Strength of Evidence
Clinical and Policy Implications
Applicability
Limitations/Research Gaps/Future Research
Conclusions
EVIDENCE REPORT
INTRODUCTION7
Who Are the Family Caregivers?
Purpose of the Review
METHODS
Topic Development
Search Strategy
Study Selection
Data Abstraction
Quality Assessment

Impact of Family Caregiving	Evidence-based Synthesis Program
Data Synthesis	
Rating the Body of Evidence	
Peer Review	
RESULTS	
Report Organization	
Literature Flow	
Key Question 1: For which patient groups (<i>ie</i> , patients with stress disorder, traumatic brain injury, or polytrauma) that in that involve family members has the impact on care recipie	receive interventions
Key Points	
Detailed Findings for KQ 1	
Key Question 2: What effects do programs or strategies to a caregivers have on care recipient and caregiver outcomes?	
Key Points	
Detailed Findings for TBI	
Detailed Findings for PTSD	
Quality of Evidence for Key Question 2	
SUMMARY AND DISCUSSION	
Summary of Evidence by Key Question	
KQ 1—Assessment of the Impact on Care Recipient Ou	utcomes 37
KQ 2—Effects on Care Recipient and Caregiver Outcom	mes
Strength of Evidence	
Clinical and Policy Implications	
Limitations	
Publication Bias	
Study Quality	
Heterogeneity	
Applicability of Findings to the VA Population	
Research Gaps/Future Research	
Conclusion	
REFERENCES	

TABLES

Table 1. Inclusion and Exclusion Criteria.	. 10
Table 2. Strength of Evidence Required Domains	. 14

Table 3. Evidence Profile for Family Caregiving Studies (n=13)	. 18
Table 4. Summary of Findings for TBI Studies	. 23
Table 5. Summary of Findings for PTSD Studies	. 32
Table 6. Strength of Evidence for Effects of Family Caregiving Interventions in TBI	. 39
Table 7. Strength of Evidence for Effects of Family Caregiving Interventions in PTSD	. 39
Table 8. Highest-priority Evidence Gaps	. 43

FIGURES

Figure 1. Literature Flow Diagram	17
Figure 2. Frequency of Outcomes Reported in Caregivers and Care Recipients (left) and Care Recipients Only (right)	20
Figure 3. Forest Plot of Overall Functional Status for TBI Care Recipients	25
Figure 4. Forest Plot of Physical Functional Status for TBI Care Recipients	26
Figure 5. Forest Plot of Emotional/Social Functional Status for TBI Care Recipients	27
Figure 6. Forest Plot of Psychological Symptoms for TBI Care Recipients	27
Figure 7. Forest Plot of Psychological Symptoms for TBI Caregivers	29
Figure 8. Forest Plot of Sensitivity Analysis of Psychological Symptoms for TBI Caregivers	29
Figure 9. Risk of Bias Ratings for TBI Studies	35
Figure 10. Risk of Bias Ratings for PTSD Studies	36

APPENDIX A. SEARCH STRATEGIES	49
APPENDIX B. INTERVENTION TABLES	54
Intervention Components Table	54
Intervention Details Table	57
APPENDIX C. OUTCOME MEASURES TABLE	60
Outcome Measures Used in Eligible Studies	60
APPENDIX D. PEER REVIEW COMMENTS/AUTHOR RESPONSES	63

EXECUTIVE SUMMARY

INTRODUCTION

Family members perform a significant service caring for Veterans with severe physical, mental, and cognitive impairments. A family caregiver may be defined as "any relative, partner, friend or neighbor who has a significant personal relationship with, and provides a broad range of assistance for, an older person or an adult with a chronic or disabling condition." Depending on the injuries and health conditions, for some families, the need for intensive family caregiving support can last for decades. Further, caregiving can have negative implications for the caregiver's physical and mental health, employment, and financial security.

Other systematic reviews have shown that some caregiver supportive services can reduce caregiver burden and mental distress and improve care recipient function; however, this research has focused most frequently on recipients with cognitive or memory disorders and illnesses such as cancer. There is a need to better understand the impact of interventions that support caregivers or families of patients with disabling conditions common among Veterans. This evidence synthesis describes the volume of published literature evaluating the effects of family caregiving support programs for patients with traumatic brain injury (TBI), posttraumatic stress disorder (PTSD), or polytrauma.

The Key Questions (KQs) were:

KQ 1: For which patient groups (*ie*, patients with posttraumatic stress disorder, traumatic brain injury, or polytrauma) that receive interventions that involve family members has the impact on care recipient outcomes been assessed?

KQ 2: What effects do programs or strategies that involve family caregivers have on care recipient and caregiver outcomes? Outcomes of interest include caregiver burden and psychological symptoms; care recipient functional status, psychological symptoms, quality-of-life indicators, disease-specific symptoms, independence, health care utilization; and family economic status, family functioning, and clinical eligibility for specific programs or services.

METHODS

Data Sources and Searches

We conducted searches of MEDLINE[®] (via PubMed), CINAHL, and PsycINFO through December 19, 2016. We evaluated the bibliographies of recent reviews and contacted content experts to identify additional relevant studies.

Study Selection

Using prespecified eligibility criteria, titles and abstracts of identified articles were reviewed independently by 2 reviewers for relevance to the KQs. At the full-text review stage, reviewers were required to agree on inclusion for data abstraction. In brief, we included randomized trials and quasi-experimental studies conducted with patients having TBI, PTSD, or polytrauma that evaluated interventions designed to support the caregiver or family member, or designed to support the patient with involvement or support from the family member (*eg*, couples therapy).



For the purposes of this report, we use the term "family caregiving interventions" to mean interventions that are either patient- or caregiver-focused and involve caregivers or families of patients (care recipients) with TBI, PTSD, or polytrauma. We also use the term "caregivers" to refer to persons who either provide unpaid hands-on help or help navigate the health care system.

Data Abstraction and Quality Assessment

Abstracted elements included patient descriptors, caregiver characteristics, intervention characteristics/exposure details, comparators, outcomes of interest, descriptors to assess applicability, and quality elements. We abstracted outcomes at end of treatment and for the longest follow-up period reported. Our general framework included 5 major categories: (1) skills training for caregivers, (2) education for caregivers, (3) interventions that provide support or counseling related to the caregiving role, (4) interventions to enhance support for caregivers, and (5) unique interventions with unique intervention targets.

We used the key quality criteria described by the Cochrane Effective Practice and Organization of Care (EPOC) Review Group for RCTs and nonrandomized studies that meet EPOC criteria. We assigned a summary risk of bias score (low, unclear, or high) to individual studies.

Data Synthesis and Analysis

For KQ 1, we described the breadth and types of studies conducted. For KQ 2, summary tables describe the key study characteristics of the included studies such as study design, patient demographics, and details of the intervention and comparator. We then determined the feasibility of completing a quantitative synthesis (*ie*, meta-analysis) to estimate summary effects. Continuous outcomes were summarized using the standardized mean difference because studies used different measures for the same construct. Sensitivity analyses omitted studies judged high risk of bias. We evaluated for statistical heterogeneity using visual inspection and Cochran's Q and I^2 statistics. When quantitative synthesis was not feasible, we analyzed the data qualitatively. We gave more weight to the evidence from higher-quality studies with more precise estimates of effect. The strength of evidence for each key question was assessed using the approach described in the Agency for Healthcare Research and Quality's *Methods Guide*.

RESULTS

Results of Literature Search

The literature search identified 2837 unique citations from a combined search of MEDLINE (via PubMed (n=1319)), PsycINFO (n=149), and CINAHL (n=1369). An additional 75 articles were identified from manual searches of bibliographies and current literature published after the search date, for a total of 2912 unique citations. After screening at both the abstract and full-text level, 19 articles were retained for data abstraction (13 primary papers and 6 companion papers).

Summary of Results for Key Questions

We identified 13 studies that evaluated family caregiving interventions of patients with TBI (n=9) or PTSD (n=4). We did not identify any studies that enrolled patients assessed to have polytrauma. Of these studies, 10 were randomized controlled trials (RCTs), 2 were nonrandomized trials, and 1 was an interrupted time series design. Except for the interrupted times series study, interventions were compared with waitlist or inactive comparators in 5



studies, usual care in 4, and active comparators in 4. Most studies were conducted in the United States (n=10), and 4 included Veterans. All 13 primary studies were applicable to both KQs.

<u>KQ 1:</u> The intervention target was both caregiver and care recipient in 6 studies, only the care recipient in 3 studies, and only the caregiver in 4 studies. The most commonly reported care recipient outcomes were physical or mental functional status and psychological status (*eg*, depression severity). Delivery was most often one-on-one (n=9). Eight different disciplines were used for the interventionist. The frequency and duration of the interventions varied greatly. The majority of interventions included illness education (n=12, 92%) and skills training (n=9, 69%). Other components were a type of therapy, social support, written materials, and help with resource navigation. There were no studies that offered financial assistance or other practical assistance, such as respite care, as part of the intervention. No studies reported on any type of adverse events or clinical eligibility for specific programs or services. A variety of measurement instruments were utilized for each outcome category. Timing of outcome measurement varied widely across studies.

<u>KQ 2:</u> Interventions that included family caregivers did not improve overall functional status, physical functional status, emotional/social functional status, or psychological symptoms for the *TBI care recipient*. However, these outcomes were reported in only a few studies, and the 95% confidence interval did not exclude a moderate effect (moderate to very low strength of evidence). Interventions that included family caregivers showed positive effects for psychological symptoms of the *TBI caregiver*. Qualitative synthesis demonstrated a consistent pattern of small beneficial effects of the interventions on *TBI caregiver burden*; however, only 1 of the 3 studies found a statistically significant effect of the intervention on caregiver burden.

Outcome	Number of RCTs (Patients)	Findings	Strength of Evidence (Rationale by Domain)
Care recipient outcomes			
Overall functional status	3 (238)	SMD 0.29 higher (0.51 lower to 1.08 higher)	Moderate
Physical functional status	4 (334)	SMD 0.22 higher (0.11 lower to 0.55 higher)	Moderate
Mental functional status	3 (238)	SMD 0.42 higher (0.68 lower to 1.51 higher)	Very Low
Psychological symptoms	3 (293)	SMD 0.25 lower (0.62 lower to 0.12 higher)	Low
Caregiver outcomes			
Psychological symptoms	3 (296)	SMD 0.32 lower ^a (0.59 lower to 0.05 lower)	Moderate
Caregiver burden	3 (252)	Median effect size 0.31 (range 0.30 to 0.35)	Low

Strength of Evidence for Effects of Family Caregiving Interventions in TBI

^a SMD and SOE rating reported are from the sensitivity analyses excluding the single high risk of bias study. Abbreviations: RCT=randomized controlled trial; SMD=standardized mean difference Two forms of couples therapy for PTSD (cognitive behavioral conjoint therapy [CBCT-PTSD] and structured approach therapy [SAT]) showed consistent improvements in PTSD-related symptoms and some other psychological symptoms for *PTSD care recipients*; patient-reported, but not partner-reported, relationship quality improved (moderate strength of evidence). There is preliminary evidence from 1 study that caregiver involvement may improve mental health treatment-seeking and engagement for refugees with PTSD. The evidence is insufficient to determine if evidence-based treatment for PTSD, augmented by behavioral family therapy (BFT), improves *PTSD caregiver* or *care recipient* outcomes. However, one couples-based treatment for PTSD) found a significant positive effect of the intervention on psychological symptoms for partners who were in the distressed range at pretreatment.

Outcome	Number of RCTs (Couples)	Findings	Strength of Evidence (Rationale by Domain)	
Care recipient outco	Care recipient outcomes			
PTSD symptoms2 (97)Clinically improved symptoms by clinician interview (range 23.2 to 27.6) ^a and patient reportModerate		Moderate		
Interpersonal relationships	2 (97)	Improved as reported by the patient but not the caregiver	Low	

Strength of Evidence for Effects of Family Caregiving Interventions in PTSD

^a Clinician-administered PTSD scale.

Abbreviations: RCT=randomized controlled trial; ROB=risk of bias

Care recipient independence, adverse effects, clinical eligibility for specific programs or services, and household economic status were not examined in any identified study. Only 2 TBI studies were judged low risk of bias, decreasing confidence in the estimates of intervention effects; no PTSD studies were judged low risk of bias. Strength of evidence for the meta-analyses for TBI ranged from very low (emotional/social functional status) to low (all others). Strength of evidence for couples-based therapies for PTSD ranged from low (interpersonal relationships) to moderate (PTSD symptoms).

DISCUSSION

Key Findings and Strength of Evidence

This is the first systematic review to examine family caregiver interventions for patients with TBI, PTSD, or polytrauma. As expected, the existing literature is small; 13 studies meeting the prespecified review criteria were identified. The majority of studies enrolled patients with TBI (n=9); no studies enrolled patients assessed to have polytrauma. The most commonly utilized intervention component was illness education. Other commonly used components included skills training, social support, and therapy. We found no interventions that provided financial assistance. While individual interventions varied in delivery type, delivery mode, and intensity, most interventions aimed to address similar problems, including reducing caregiver burden, enhancing family function, improving clinical care and the home environment, improving condition-specific symptoms, and increasing family knowledge about health care resources.

The studies showed a mixed pattern of intervention effects on caregiver or care recipient outcomes. Adverse effects and household economic status outcomes were not reported. Only 3 studies examined family function, and 1 study examined mental health service use. Only couples-based therapy for PTSD symptoms was given a moderate strength of evidence rating. All others were rated low or very low. Strength of evidence was rated on the basis of study design, risk of bias, inconsistency, indirectness, and imprecision. A more detailed discussion is in the Strength of Evidence section of the full report.

Clinical and Policy Implications

Other VA ESP reports have examined the impact of interventions for caregivers of patients with mental illness, cognitive impairment, and cancer. Our findings are similar to those of prior highquality systematic reviews that examined the impact of interventions for caregivers of patients with mental illness, cognitive impairment, and cancer on both caregiver outcomes and patient outcomes. Collectively, these reports suggest some promise for effects of multicomponent interventions on caregiver psychological, burden, and quality-of-life outcomes.

The implications of our review for VA are unclear; however, there are likely some lessons learned about intervention delivery and outcome measurement that could inform research and implementation efforts in VA, particularly the content and delivery of these specific components. For example, it may be more effective to focus on 1 or 2 outcome goals and then refine content, delivery strategy, target participant (*ie*, care recipient vs caregiver), and intervention intensity to specifically address those outcomes. In addition, important patient- and caregiver-centered outcomes may be difficult to quantify, and several studies questioned whether short-term follow-up periods, such as a year or less, are sufficient to identify changes in psychological symptoms and other outcomes. More theoretical models are needed to inform discrete study goals, intervention designs, testable hypotheses, and explanations for the observed findings. Such theoretical models would provide a benchmark for more in-depth analysis about what did and did not work and would thus move the field forward.

Applicability

Of the 13 studies, 4 (31%) were conducted specifically in Veterans, and thus are highly applicable to the Veteran population. All but 2 studies were conducted in North America, and the rest were conducted in other economically developed countries. Most studies were conducted since 2005. However, many of the studies enrolled patients with TBI sustained in noncombat situations. Veterans with TBI often have coexisting PTSD, and thus findings in civilian patients may not generalize well to Veterans.

Limitations/Research Gaps/Future Research

We found no evidence for effects in patients with polytrauma and sparse evidence in patients with PTSD. There was also no evidence on which caregivers and patients are most likely to benefit or on the effect of financial support. For other types of interventions, there is uncertainty about the relationship between outcomes and intervention dose, mode of delivery, and components. Outcome measures varied greatly across studies. There was high heterogeneity in most studies.

Conclusions

There is a small but growing literature about family caregiver interventions for patients with trauma-based conditions, including TBI and PTSD. Overall, we identified a diverse set of interventions; the majority included a family illness education component, and many utilized skills-based curricula to promote environment modifications, improvements in condition-specific skills, caregiver self-care, and coping skills. Evidence about the impact of these interventions on care recipient and caregiver outcomes is inconclusive given the small literature, few patients, and the heterogeneity of intervention format, delivery, intensity, family involvement, and outcomes. Yet, for several outcomes, such as caregiver burden and psychological symptoms, caregiver interventions on caregiver distress aligns with some prior reviews across a variety of patient conditions; however, there remain considerable gaps. No studies have been published that examine caregiver interventions for individuals with polytrauma. No studies that were eligible examined financial assistance interventions. Few studies examined patient- or caregiver-reported outcomes, and study quality was low.

EVIDENCE REPORT

Family members perform a significant service caring for Veterans with severe physical, mental, and cognitive impairments. In the United States, 1.1 million family members provide care for Veterans who served in the military since September 11, 2001,¹ a population characterized by high rates of physical injury, including musculoskeletal problems and associated pain, polytrauma,² traumatic brain injury (TBI), and traumatic mental health conditions such as posttraumatic stress disorder (PTSD). Beyond the most commonly reported tasks of helping with essential daily activities, such as grocery shopping or managing finances, and helping the Veteran cope with stressful situations, caregivers fill an important role in helping Veterans engage with their health care.¹ Depending on the injuries and health conditions, for some families the need for intensive family caregiving support can last for decades.¹ Further, caregiving can have negative implications for caregiver physical and mental health,^{3,4} employment,^{5,6} and financial security.⁷⁻⁹ Family caregivers of post-9/11 Veterans differ from the general population of caregivers in that they are younger and thus more likely to be actively managing work and raising children while performing caregiving tasks. Systematic support and training that takes into account individual contexts, preferences, and needs may help family caregivers to facilitate Veteran recovery processes at home.¹⁰

Generally, there is a need for health care systems to recognize the role that family caregivers play and for evidence-based strategies to include them as part of the health care team.^{10,11} Such support may be critical not only to optimize the well-being and functioning of family members, but also to ensure that individual recovery processes are supported consistently and with high-quality care from the health care team and family members in the home. In recognition of the role that family caregivers play in helping Veterans in their recovery process, the US Congress signed into law the Caregivers and Veterans Omnibus Health Services Act of 2010, which established the Program of Comprehensive Assistance for Family Caregivers (PCAFC) in the Department of Veterans Affairs. This program provides unprecedented support for family caregivers of Veterans seriously injured during military service on or after September 11, 2001. Covered services and services, respite care, and travel support. Demand for the program has far exceeded expectations, with more than 32,000 caregivers approved since May 2011.

Systematic reviews have shown that some caregiver supportive services can improve caregiver outcomes, primarily by reducing caregiver burden and mental distress,^{12,13} and improve care recipient function.¹³ Yet this research has focused most frequently on care recipients with cognitive or memory disorders and other illnesses such as cancer.¹² Given the demand for PCAFC services, there is a need to better understand the impact of caregiver interventions on care recipient populations with long-term, disabling conditions that are common among Veterans, including PTSD, TBI, and polytrauma. In particular, the number of Veteran service users in 2015 with a PTSD diagnosis represented 10% of all users (*ie*, 600,000 of 5.7 million users), and very little is known about how to best support these Veterans through family engagement.¹⁴ It is possible that intervention mechanisms operate differently among these populations due to their life stage, duration of expected caregiving needs, and care recipient symptoms.

WHO ARE THE FAMILY CAREGIVERS?

A family caregiver may be defined as "any relative, partner, friend or neighbor who has a significant personal relationship with, and provides a broad range of assistance for, an older person or an adult with a chronic or disabling condition."¹⁵ These individuals may be primary or secondary caregivers and live with, or separately from, the person receiving care.

In the mental health caregiving literature, particularly among younger care dyads, family members frequently do not identify themselves as a "caregiver." This reflects the reality that there is no perfect term. Other terms that are relevant are "informal caregivers" to indicate this care is not from trained, health care professionals and is typically unpaid. Other terms are "care partners," "companions," "close others," and "carers." For the remainder of this paper we use the term "family caregiver" to refer more generically to persons who either provide unpaid hands-on care or help navigate the health care system.

PURPOSE OF THE REVIEW

This evidence synthesis describes the volume of published literature evaluating family caregiving interventions for patients with polytrauma, TBI, and PTSD and the effects of these interventions and strategies on caregiver and care recipient (patient) outcomes. Our eligibility criteria are purposefully broad to include interventions that focus exclusively on caregivers and those that focus on patients but incorporate a family member or caregiver. For the purposes of this report, we use the term "family caregiving interventions" to mean interventions that are patient-focused and involve caregivers or families of patients (care recipients) with TBI, PTSD, and polytrauma. We anticipate the report will be used by the VA Caregiver Support Program to refine or expand existing educational opportunities, for example training that is provided as part of the eligibility process, for this important and prevalent population by shedding light on characteristics of effective caregiver support programs and corresponding characteristics of the populations who benefit. Further, providing a comprehensive inventory of the common measures that others have used to quantify recovery, emotional well-being, and other outcomes of function will advance our understanding of how to evaluate caregiver interventions among this population of individuals with trauma-associated injury.

METHODS

TOPIC DEVELOPMENT

This evidence report was commissioned to describe the published literature on family caregiving interventions for patients with selected trauma-related illnesses, and to examine the effects of caregiver support programs on both caregivers and care recipients. The report is intended to inform the VA Caregiver Support Program and to identify future research needs to inform the program's practices and policies.

The Key Questions (KQs) for this systematic review were developed after a topic refinement process that included a preliminary review of published peer-reviewed literature, consultation with internal partners and investigators, and consultation with content experts and key stakeholders at the VA Caregiver Support Program and the VA Office of Mental Health.

The final KQs were:

KQ 1: For which patient groups (*ie*, patients with posttraumatic stress disorder, traumatic brain injury, or polytrauma) that receive interventions that involve family members has the impact on care recipient outcomes been assessed?

KQ 2: What effects do programs or strategies that involve family caregivers have on care recipient and caregiver outcomes? Outcomes of interest include caregiver burden and psychological symptoms; care recipient functional status, psychological symptoms, quality-of-life indicators, disease-specific symptoms, independence, health care utilization; and family economic status, family functioning, and clinical eligibility for specific programs or services.

We followed a standard protocol for this review, and each step was pilot-tested to train and calibrate study investigators. The PROSPERO registration number is CRD42017053516.

SEARCH STRATEGY

In consultation with an expert librarian, we conducted searches of MEDLINE[®] (via PubMed), CINAHL, and PsycINFO. We evaluated the bibliographies of systematic or nonsystematic reviews, and contacted content experts to identify additional relevant studies. We used a combination of MeSH keywords and selected free-text terms to search titles and abstracts. All citations were imported into 2 electronic databases (for referencing, EndNote[®] Version X7, Thomson Reuters, Philadelphia, PA; for data abstraction, DistillerSR; Evidence Partners Inc., Manotick, ON, Canada). The exact search strategies used are in Appendix A.

STUDY SELECTION

Using prespecified inclusion/exclusion criteria (Table 1), the titles and abstracts of articles included in existing reviews and identified through our primary search were reviewed independently by 2 reviewers for potential relevance to the KQs. Articles included by either reviewer underwent full-text screening. At the full-text screening stage, 2 independent reviewers were required to agree on a final inclusion/exclusion decision. Disagreements were resolved by discussion or by a third investigator. Articles meeting eligibility criteria were included for data abstraction. In brief, we included randomized trials and quasi-experimental studies evaluating a



broad range of family caregiving interventions for patients with polytrauma, PTSD, or TBI that reported patient-centered outcomes. Interventions could be designed to support the caregiver or family member, or designed to support the patient with involvement or support from the family member (*eg*, couples therapy).

Study Characteristic	Inclusion Criteria	Exclusion Criteria
Population	 Adults ≥18 years of age with any of the following conditions: Polytrauma (includes both physical only and physical + mental) Posttraumatic stress disorder (PTSD) Traumatic brain injury (TBI) Patients may be diagnosed with an eligible illness using criterion-based definitions (<i>eg</i>, DSM), validated screening/severity measures (<i>eg</i>, patient checklist), or clinical diagnosis. In addition to an eligible condition, patients must have functional cognitive, psychosocial, or other impairments that limit their ability to independently perform functions of daily life. 	 Care recipients: <18 years of age or with developmental disorders (<i>eg</i>, autism), schizophrenia, bipolar disorder, schizoaffective disorder, psychotic disorder, or dementia Studies enrolling mixed samples with <70% of participants having an eligible condition Caregivers: Home-based care provided by a caregiver who does not have a preexisting relationship with care recipient
Interventions	 Interventions that train family caregivers or support family caregiving or involvement by individuals who have a preexisting relationship (eg, family, friend) with the care recipient Interventions to support family caregiving may consist of 1 or more of the following: Caregiver training (eg, skills training to manage patient behavior) Illness education Dyadic or family therapy Information about the health care system and community resources or social/emotional support (eg, mindfulness training, support groups, marital therapy) Day-to-day practical support (eg, inhome respite care, instrumental support) Financial assistance (eg, stipends that allow a family member to stay home) Interventions to train or support family caregivers may be delivered in person or by telephone. In-home respite care provides planned short-term and time-limited breaks for family caregivers of individuals with 	 Caregiving interventions using remote technologies (<i>eg</i>, interactive voice response systems, medication reminders, smart homes, telehealth/video- based clinical appointments not for the purpose of caregiver training or vitals-monitoring systems) Direct caregiving by a clinician or allied health care professional (<i>eg</i>, home health care service) Peer support programs or therapy (<i>eg</i>, cognitive behavioral therapy) for the care recipient only Interventions or programs that occur primarily outside the home (<i>eg</i>, adult day services); as defined by the Department of Health and Human Services, adult day services provide an organized program in a community group setting to promote social, physical, and emotional well-being, with certification required for all adult day service providers

Table 1. Inclusion and Exclusion Criteria



Study Characteristic	Inclusion Criteria	Exclusion Criteria	
	severe chronic illness in order to support and maintain the primary caregiving relationship.		
Comparators	Any comparator including waitlist, usual care, attention control, or active comparator	No comparator except for interrupted times series, which does not require a comparator	
Outcomes	Care recipient primary outcomes: • Functional status or health care quality of life—defined as global quality of life and further conceptualized to include functional status, including physical functioning (<i>eg</i> , activities of daily living), general psychological functioning (<i>eg</i> , psychological well-being), social functioning (<i>eg</i> , social well-being), and ability to live independently.	Studies that do not plan to report any included outcomes; however, studies that plan to report an included outcome but give cursory results (<i>eg</i> , p=NS) were included	
	 Psychological outcomes including depressive symptoms or anxiety symptoms using standardized assessments Disease-specific symptoms (<i>eg</i>, patient 		
	checklist for PTSD)Adverse effects		
	Caregiver primary outcomes:		
	Caregiver burden (<i>eg</i> , Zarit Burden Scale)		
	 Psychological outcomes including depressive symptoms or anxiety symptoms using standardized assessments 		
	Adverse effects		
	Family functioning (<i>eg</i> marital functioning, relationship quality)		
	Household economic status		
	Care recipient health care utilization including outpatient, emergency department, inpatient, institutional, total		
Timing	Studies reporting outcomes at ≥28 days (approximately 1 month) following initiation of family caregiving intervention	Studies reporting outcomes at <28 days	
Setting	Community settings	Institutional settings (<i>eg</i> , skilled nursing facility)	
Study design	 Randomized controlled trials Cluster-randomized trials Nonrandomized cluster trials 	Case reports, case-series, and cross- sectional studies and all studies without a comparator	



Study Characteristic	Inclusion Criteria	Exclusion Criteria
	 Controlled before-and-after studies with at least 2 intervention sites and 2 control sites Interrupted time series design 	
Publication type	 English-language only Peer-reviewed articles Published from 1995 forward 	 Non-English articles Abstracts only Letters to the editor Editorials Dissertations

DATA ABSTRACTION

Data from published reports were abstracted into a customized DistillerSR database by one reviewer and overread by a second reviewer. Disagreements were resolved by discussion or by a third investigator. Data elements included descriptors to assess applicability, quality elements, intervention/exposure details, and outcomes. Key characteristics abstracted included patient descriptors, caregiver characteristics, intervention characteristics, comparator, and outcomes of interest (Appendix B). We abstracted outcomes at end of treatment and for the longest follow-up reporting comparative data. Multiple published reports from a single study were treated as a single study, prioritizing results based on the most complete and appropriately analyzed data. When critical data were missing or unclear in published reports, we requested supplemental data from the study authors. Key features relevant to applicability included the match between the sample and target populations (*eg*, age, community resources, or Veteran status).

CATEGORIZATION OF THE INTERVENTIONS

Disease symptoms, treatment side effects, and consequences of disease progression are often the target of patient-centered interventions. Because both the interventions and targets of the interventions were unique and differed by condition, we used a general framework to categorize the interventions. We defined major intervention categories by grouping intervention components identified by existing reviews and that we expected might be related to the outcomes of interest within patients assessed for PTSD, TBI and polytrauma. We did not exclude any types of intervention categories. Our 5 major intervention categories were (1) skills training for caregivers (*eg*, change or manage patient behavior, communicate with care recipient), (2) education for caregivers (*eg*, illness education, tailored advice, planning for events), (3) interventions that provide support or counseling for family members related to their caregivers (*eg*, social support), and (5) unique interventions with unique intervention targets.¹⁶ We categorized the intervention target as caregiver focused, patient focused, or dyadic.

QUALITY ASSESSMENT

Quality assessment was done by the researcher abstracting or evaluating the included article; this initial assessment was overread by a second, highly experienced reviewer. Disagreements were resolved between the 2 reviewers or, when needed, by arbitration from a third reviewer.

We used the key quality criteria described by the Cochrane Effective Practice and Organization of Care Review Group for RCTs and nonrandomized studies.¹⁷ For RCTs, nonrandomized studies, and controlled before-after studies, these criteria are: adequacy of randomization and allocation concealment; comparability of groups at baseline; blinding; completeness of follow-up and whether incomplete data were addressed appropriately; protection against contamination; and selective outcome reporting. For interrupted time series studies, these criteria were: the independence of the intervention from other changes; prespecification of the shape of the intervention; whether the intervention was likely to affect data collection; blinded outcome assessment; whether incomplete data were addressed appropriately; and selective outcome reporting.¹⁷ We assigned a summary risk of bias (ROB) score (low, unclear, or high) to individual studies. Summary ROB was defined using Cochrane guidance: "low bias" as unlikely to alter the results seriously, "unclear bias" as raising some doubts about the results, and "high bias" as bias that may alter the results seriously.¹⁸

DATA SYNTHESIS

We summarized the primary literature by abstracting relevant data from the eligible studies. For KQ 1, we described the breadth and types of studies conducted. We developed summary tables and figures to describe the literature, using number of studies over time, types of study designs, types of interventions, and descriptions of the types of outcomes reported. For KQ 2, summary tables describe the key study characteristics of the included studies such as study design, patient demographics (including age and condition), and details of the intervention and comparator. We categorized outcomes into caregiver outcomes (*eg*, caregiver burden), care recipient outcomes (*eg*, functional status), and household outcomes (*eg*, relationship quality, economic status). A table of outcome measures abstracted for this review is included in Appendix C.

We then determined the feasibility of completing a quantitative synthesis (*ie*, meta-analysis) to estimate summary effects. Feasibility depended on the volume of relevant literature, conceptual homogeneity of the studies, and completeness of results reporting. For all analyses, we focused on studies at low or moderate ROB. We aggregated outcomes when there were at least 3 studies with the same outcome, based on the rationale that 1 or 2 studies do not provide adequate evidence for summary effects. We planned to evaluate the consistency of effects by elements of the intervention, United States versus other countries, spouse versus non-spouse caregivers (or caregiver recipient relationship), and randomized versus nonrandomized design, but there were too few studies for these subgroup analyses.

Continuous outcomes were summarized using the standardized mean difference because studies used different measures for the same construct (*eg*, Patient Health Questionnaire and Beck Depression Inventory for depression severity). Although we focused on analyzing the follow-up measures, we used change from baseline in a few instances where baseline values differed substantially between the treatment arms. Standard deviation of change used the reported baseline and follow-up standard deviations and accounted for correlation between the baseline



and follow-up measures. We used the Knapp Hartung approach to adjust the standard errors of the estimated summary coefficients in the random effects analyses.^{19,20} Sensitivity analyses omitted studies judged high ROB. We evaluated for statistical heterogeneity using visual inspection and Cochran's Q and I^2 statistics. Publication bias was not assessed using funnel plots because we did not have >10 studies in an analysis.

When quantitative synthesis was not feasible, we analyzed the data qualitatively. We gave more weight to the evidence from higher quality studies with more precise estimates of effect. A qualitative synthesis focuses on documenting and identifying patterns of the intervention across outcome categories. We analyzed potential reasons for inconsistency in treatment effects across studies by evaluating differences in the study population, intervention, comparator, and outcome definitions.

RATING THE BODY OF EVIDENCE

The strength of evidence for each KQ was assessed using the approach described in the Agency for Healthcare Research and Quality's *Methods Guide*.²¹ We limited the Grading of Recommendations Assessment, Development and Evaluation (GRADE) ratings to primary outcomes identified by the stakeholder and Technical Expert Panel as critical to decision-making: functional status, disease-specific symptoms, caregiver burden, and adverse effects. In brief, this approach requires assessment of 4 domains: risk of bias, consistency, directness, and precision (Table 2).

Domain	Rating	How Assessed
Quality (risk of bias)	Good Fair Poor	Assessed primarily through study design (randomized controlled trial vs observational study) and aggregate study quality
Consistency	Consistent Inconsistent Unknown/not applicable	Assessed primarily through whether effect sizes are generally on the same side of "no effect," the overall range of effect sizes, and statistical measures of heterogeneity
Directness	Direct Indirect	Assessed by whether the evidence involves direct comparisons or indirect comparisons through use of surrogate outcomes or use of separate bodies of evidence
Precision	Precise Imprecise	Based primarily on the size of the confidence intervals of effect estimates, the optimal information size, and considerations of whether the confidence interval crossed the clinical decision threshold for using a therapy

Table 2. Strength of Evidence Required Domains

Additional domains were used when appropriate: coherence, dose-response association, impact of plausible residual confounders, strength of association (magnitude of effect), and publication bias. These domains were considered qualitatively, and a summary rating was assigned after evaluation in the GRADE Pro software (https://gradepro.org/) and discussion by 2 reviewers as high, moderate, low, or very low strength of evidence. In some cases, high, moderate, or low ratings were impossible or imprudent to make. In these situations, a grade of insufficient was assigned. This 4-level rating scale consists of the following definitions:





44

- High—High confidence that the true effect lies close to that of the estimate of the effect.
- Moderate—Moderate confidence in the effect estimate. The true effect is likely to be close to the estimate of the effect, but there is a possibility that it is substantially different.
- Low—Limited confidence in the effect estimate. The true effect may be substantially different from the estimate of the effect.
- Very low—Very little confidence in the effect estimate. The true effect is likely to be substantially different from the estimate of effect.

PEER REVIEW

This report was reviewed by technical experts and clinical leadership. A transcript of their comments and our responses is provided in Appendix D.

RESULTS

REPORT ORGANIZATION

The results are organized into 3 sections: literature flow, KQ 1 results, and KQ 2 results. In the results sections for key questions, we describe the key findings, followed by detailed descriptions of the included studies. For KQ 2, which describes the effects of the interventions, we organize the outcomes by condition and within condition, by care recipient, caregiver, and household outcomes.

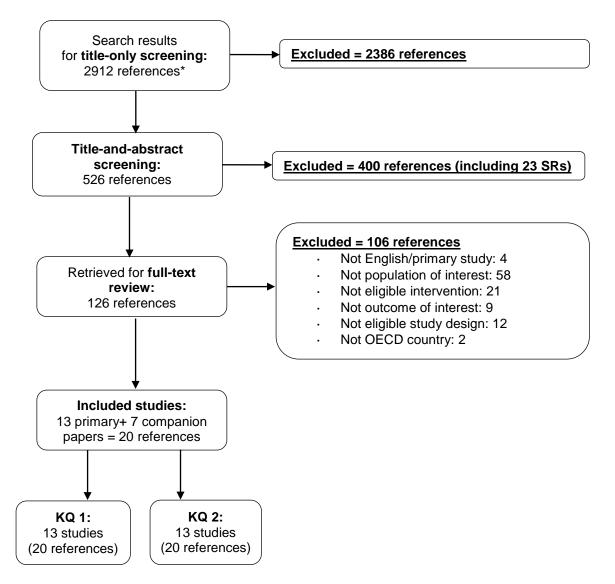
LITERATURE FLOW

Figure 1 shows the flow of articles through the literature search and screening process. The literature search identified 2837 unique citations from a combined search of MEDLINE (via PubMed (n=1319)), PsycINFO (n=149), and CINAHL (n=1369). An additional 73 articles were identified from manual searches of bibliographies and current literature published after the search date, for a total of 2912 unique citations. After applying inclusion and exclusion criteria at the title-only screening level, 526 were promoted to full-abstract screening. After applying criteria at the full-abstract level and removal of 23 systematic reviews, the citations were culled down to 126 articles for full-text review. Of these, 19 were retained for data abstraction (13 primary papers and 6 companion papers).

Among the 13 included primary studies, 10 were randomized controlled trials (RCTs), 2 were nonrandomized trials, and 1 was an interrupted time series design. All 13 primary studies were applicable to both KQs and most were conducted in the United States (n=10).

A search of clinicaltrials.gov for caregiving and our 3 conditions of interest produced 72 entries, 58 of which were not applicable; 14 entries may produce applicable results in the future, but all interventions are along the same lines as studies included in our report. Only 1 entry addressed polytrauma, but it was an observational study that would not meet our criteria. There was no evidence of publication bias.

Figure 1. Literature Flow Diagram



* Search results from CINAHL (1369), PubMed (1319), PsycINFO (149), and manual (75).

KEY QUESTION 1: For which patient groups (*ie*, patients with posttraumatic stress disorder, traumatic brain injury, or polytrauma) that receive interventions that involve family members has the impact on care recipient outcomes been assessed?

Key Points

- We identified 13 studies evaluating caregiving interventions for family caregivers of patients with PTSD or TBI, 10 of which assessed the impact on care recipient outcomes.
- Most studies enrolled caregivers of patients with TBI (n=9).
- No studies enrolled patients assessed to have polytrauma.
- The most commonly reported care recipient outcomes were physical or mental functional status and psychological status (*eg*, depression severity).²²⁻²⁸

Detailed Findings for KQ 1

We identified 13 studies that assessed patient-focused psychological or rehabilitation treatments with family member involvement for patients with PTSD or TBI (Table 3). Nine studies evaluated interventions for caregivers of patients with TBI.²²⁻³⁰ Four studies evaluated interventions for caregivers of patients with PTSD.³¹⁻³⁴ One TBI study also examined PTSD diagnoses and found frequent comorbidity (67%).²⁸ We did not identify any intervention studies for caregivers of patients with polytrauma.

	TBI Studies (n=9)	PTSD Studies (n=4)		
Study designs	6 RCTs 2 nonrandomized trials 1 interrupted time series	3 RCTs 1 cluster RCT		
Study years	1995, 2005 (2 studies), 2008, 2012, 2013, 2015, 2016 (2 studies)	1999, 2008, 2012, 2015		
Number of patients	1,148	324		
Number of caregivers (studies NR)	673 (2 studies NR)	97 (2 studies NR)		
Mean patient age (range) reported in # of study arms (studies NR)	38.7 (30.3-44.6) reported in 18 study arms (2 studies NR)	38.0 (32.6-46.7) reported in 9 study arms		
Mean caregiver age (range) reported in # studies	48.6 (41.2-51.8) reported in 6 studies	34.5 (32.2-40.7) reported in 2 studies		
Intervention Setting	Care recipients living in the community	Care recipients living in the community		
Patients are Veterans	1 study	3 studies		
Countries	USA (6), Canada (1), United Kingdom (1), Australia (1)	USA (4), Canada (1)ª		

Table 3. Evidence Profile for Family Caregiving Studies (n=13)

^a One study was conducted in both the United States and Canada.

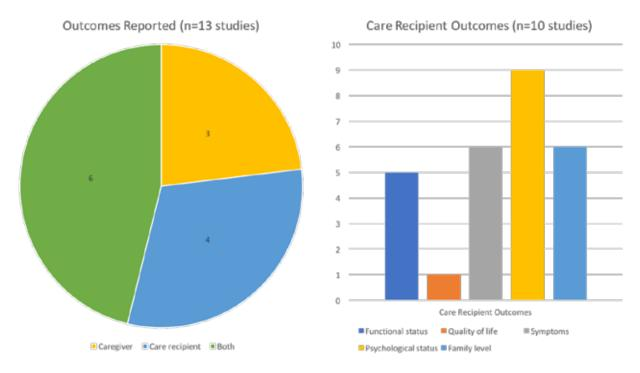


Studies were conducted between 1995 and 2016, with the majority (77%) since 2005. Among the 12 multiarm studies (1 study was a single-arm interrupted time series design²²), 10 studies had 2 arms, and 2 studies had 3 arms, for a total of 14 comparisons with patient-focused, familyinvolved interventions. Interventions were compared with waitlist or inactive comparators in 5 studies, usual care in 4, and active comparators in 4 studies. One study was an interrupted time series design and the 1 arm was its own comparator. The intervention target was both caregiver and care recipient in 6 studies, only the care recipient in 3 studies, and only the caregiver in 4 studies. Delivery type was one-on-one in 9 studies, group in 3 studies, and both in 1 study.³⁰ Inperson was used as the mode of delivery in 10 studies, and in 7 of those it was the only mode used. Phone was used in 5 interventions, usually in combination with in-person or written communication. Eight different disciplines were used for the interventionist. The only disciplines occurring more than once were psychologist (n=4) and social worker (n=2). Frequency and duration varied greatly. Frequency of sessions ranged from 3 to 16, but in the 3-session intervention study, the intervention was 10 hours in duration. The duration of other sessions ranged from 30 minutes to 2.5 hours. The duration of entire interventions ranged from 10 weeks to 2 years, with a median of 14 weeks; 2 studies did not report the intervention duration.^{26,27}

Studies included 2 of the prespecified intervention components on average (range 1-4). The majority of interventions included illness education (n=12, 92%) and skills training (n=9, 69%). Seven studies included another type of component, usually help with resource navigation (n=3) or written materials such as homework or handouts (n=3) to complement illness education. Five studies (38%) included a therapy aspect: behavioral family therapy, couples therapy, problem-solving therapy, or individual therapy sessions, $^{26,30,33,34}_{22,24,32}$ There were no studies included an aspect such as emotional support in caregiver groups. ^{22,24,32} There were no studies that offered financial assistance or other practical assistance, such as respite care, as part of the intervention.

The outcomes reported are summarized in Figure 2. Three studies reported outcomes for caregivers only,^{22,26,29} 4 studies reported outcomes for care recipients only,^{23,30-32} and 6 studies reported both caregiver and care recipient outcomes.^{24,25,27,28,33,34} Three studies reported family-level outcomes including family functioning; none reported household economic status.^{24,33,34} The most commonly reported outcomes included psychological status in 9 studies, caregiver burden in 3 studies, quality of life in 3 studies, and family functioning in 3 studies. No studies reported on any type of adverse events or clinical eligibility for specific programs or services. A variety of measurement instruments were utilized for each outcome category. A table of outcome measures abstracted for this review is included in Appendix C. Timing of outcome measurement varied widely across studies, as intervention duration ranged from 2.5 months to 1 year (and up to 2 years in a subset of 1 study).

Figure 2. Frequency of Outcomes Reported in Caregivers and Care Recipients (left) and Care Recipients Only (right)



KEY QUESTION 2: What effects do programs or strategies to support or train family caregivers have on care recipient and caregiver outcomes?

Key Points

- Interventions that included family caregivers did not improve overall functional status, physical functional status, emotional/social function status, or psychological symptoms for the *TBI care recipient*. However, these outcomes were reported in only a few studies, and the 95% CI did not exclude a moderate effect (low to very low strength of evidence [SOE]).
- Interventions that included family caregivers showed positive effects for psychological symptoms of the *TBI caregiver*^{25,26,28} (moderate SOE).
- Qualitative synthesis demonstrated a consistent pattern of small beneficial effects of the interventions on *TBI caregiver burden*; however, only 1 of the 3 studies found a statistically significant effect of the intervention on caregiver burden.³⁵
- Two forms of couples therapy for PTSD showed consistent improvements in PTSDrelated symptoms and some other psychological symptoms for *PTSD care recipients*; patient-reported, but not partner-reported, relationship quality improved (moderate SOE).
- There is preliminary evidence from 1 study that caregiver involvement may improve mental health treatment-seeking and engagement for refugees with PTSD.³²



- The evidence is insufficient to determine if evidence-based treatment for PTSD, with additional augmentation by family-based skills building intervention, improves *PTSD caregiver* or *care recipient* outcomes; however, one evidence-based couples-based treatment for PTSD (cognitive behavioral conjoint therapy [CBCT]) found a significant positive effect of the intervention on psychological symptoms for partners who were in the distressed range at pretreatment.³⁶
- *Care recipient* independence, adverse effects, clinical eligibility for specific programs or services, and household economic status were not examined in any identified study.

Next, we present detailed findings for KQ 2 beginning with TBI studies, followed by PTSD studies, and then quality of evidence for both.

Detailed Findings for TBI

Nine studies evaluated the effect of patient-focused interventions that included family caregivers on outcomes for patients with TBI and their caregivers.²²⁻³⁰ Six studies were RCTs.²³⁻²⁸ Except for a single 4-arm trial,²⁴ all trials had 2 comparison arms. Of the 3 nonrandomized studies, 2 used a controlled pre-post design,^{29,30} and 1 used an interrupted time series design.²² Across the 9 studies, 100% of patients were classified as having TBI. Only 1 study assessed comorbid PTSD.²⁸ In total, there were 1,148 care recipients and 673 family caregivers. One study included only Veteran participants.²⁸ Mean participant age ranged from 30.3 to 44.6 years. Definitions of TBI varied but included self-report of a head trauma,^{22,24,29,30} the Glasgow Coma Scale,^{23,27} and the VA Criteria for TBI.²⁸ Recruitment settings included inpatient,^{23,25} outpatient,^{28,30}

Interventions and modalities (Appendix B) varied across studies and ranged from less structured mentored telephone calls²⁴ to specific therapeutic interventions.^{25,26,28,29} However, common intervention strategies included family illness education, skills-building for TBI recovery, problem-solving, and psychosocial support. Of the 4 studies evaluating specific therapeutic interventions, 1 RCT used the Veterans' In-home Programme (VIP) intervention,²⁸ which included 6 in-home visits and 2 follow-up telephone contacts with an occupational therapist that focused on patient and family members problem-solving environmental challenges in the home. Two studies used problem-solving therapy.^{25,26} One study with high risk of bias (ROB) used the Brain Injury Family Intervention, a structured family therapy treatment program based on principles of cognitive behavioral therapy to enhance family function.²⁹ Another high ROB study paired peer mentors with TBI patients and their family caregiver to discuss topics of relevance for families with a TBI survivor.²⁴ Other studies used group illness education approaches for family caregivers and care recipients^{22,27,30}; these group sessions covered topics such as managing cognitive and behavioral problems associated with TBI, emotional coping skills, communication, and goal-setting. One low ROB study used motivational interviewing for problem-solving related to patient-identified and family caregiver-identified issues.²³

Group, individual, and telephone modalities were used across and within studies. Five studies used in-person components,^{24,26,28-30} 5 studies delivered part of the intervention over the telephone,^{23-26,28} and 3 delivered content through group sessions.^{22,27,30} The number of planned sessions ranged from 4²⁷ to 17.²⁴ Planned session duration varied from 10 hours per weekend²² to



30-45 minute phone calls^{23,24}; total planned intervention duration across all sessions ranged from fewer than 10 hours to 35 hours.

Comparison interventions included active control (education²⁶), inactive control (treatment as usual^{23-25,28}) and waitlist controls.^{27,29,30} One study was an interrupted time series and thus individuals served as their own control over time.²² One trial²⁴ describes 4 arms, but reports outcomes for only 1 comparison: mentored patients and caregivers versus patients and caregivers without mentoring.

Using the Cochrane Risk of Bias Criteria,¹⁸ ROB was judged low for 3 studies,^{23,25,28} unclear for 2 studies,^{22,26} and high for 4 studies.^{24,27,29,30} Table 4 summarizes findings for TBI studies.

Table 4. Summary of Findings for TBI Studies

Study Target	N Enrolled Veterans?	Study Design Comparison	Mean Age in Years (SD) % Female	Outcomes Reported	Overall Risk of Bias
Acorn, 19952233: 19 caregiversCaregiver14 care recipients		Interrupted time series Illness education	<u>Caregiver</u> 50 (range 26-69) 74%	<u>Caregiver</u> Quality of life Psychological (well-being)	Unclear
	Unclear	and social support (before and after)	Care recipient 34 (range 15-60) 29%	<u>Care recipient</u> NR	
Bell, 2005 ²³	171	RCT	<u>Caregiver</u> NR	<u>Caregiver</u> NR	Low
Care recipient	Unclear	Illness education and resource access vs treatment as usual	<u>Care recipient</u> 35 (15.0) %NR	<u>Care recipient</u> Quality of life Functional status (physical and mental) Psychological (mood)	
Hanks, 2012 ²⁴	158: 62 caregivers	RCT	<u>Caregiver</u> 51.0 (12.0)	Caregiver Family function	High
Care recipient	96 care recipients	Illness education, social support, and	45%	Psychological (mood)	
	Yes	resource access vs treatment as usual	<u>Care recipient</u> 39.7 (17.5) 10.5%	<u>Care recipient</u> Functional status (physical and mental) Psychological (mood)	
				Aggregate Family function	
Kreutzer, 2015 ²⁹	154	Nonrandomized	<u>Caregiver</u> 51.2 (IQR 40.6-62.1)	<u>Caregiver</u> Burden	High
Caregiver	Unclear	Illness education, skills training, and homework vs waitlist	72.2% <u>Care recipient</u> 41.5 (IQR 25.6-52.3) %NR	<u>Care recipient</u> NR	

Study Target	N Enrolled Veterans?	Study Design Comparison	Mean Age in Years (SD) % Female	Outcomes Reported	Overall Risk of Bias	
Powell, 2016 ²⁵ 153 Unclear Caregiver		RCT Illness education and skills training vs treatment as usual	<u>Caregiver</u> 49.6 (13.5) 82.3% <u>Care recipient</u> 42.3 (20.2) 24.8%	<u>Caregiver</u> Quality of life Psychological (mood) <u>Care recipient</u> Quality of life Functional status (mental)	Low	
Rivera, 2008 ²⁶ Caregiver	67 Unclear	RCT Therapeutic aspects and skills training vs education control	<u>Caregiver</u> 51.1 (12.2) 92.5% <u>Care recipient</u> 36.9 (14.5) 25.3%	<u>Caregiver</u> Burden Quality of life (satisfaction) Psychological (mood) <u>Care recipient</u> NR	Unclear	
Sinnakaruppan, 2005 ²⁷ Caregiver and care recipient	99: 50 caregivers 49 care recipients Unclear	RCT Illness education, skills training, and handouts vs waitlist	Caregiver NR 78.6% <u>Care recipient</u> 44.1 (10.3) 21.9%	<u>Caregiver</u> Psychological (mood) <u>Care recipient</u> Functional status (physical and mental) Psychological (mood)	High	
Togher, 2013 ³⁰ Caregiver and care recipient	ver and Unclear Illness education,		<u>Caregiver</u> 49.7 (13.6) 79.3% Care recipient 35.2 (12.3) 13.8%	<u>Caregiver</u> NR <u>Care recipient</u> Disease-specific (TBI symptoms)	High	
Winter, 2016 ²⁸ Moriarty, 2016 ³⁵ Care recipient	162: 81 caregivers 81 care recipients Yes	RCT Illness education, skills training, and resource access vs enhanced treatment as usual	<u>Caregiver</u> 41.6 (12.6) 93.8% <u>Care recipient</u> 40.1 (13.1) 13.6%	<u>Caregiver</u> Psychological (mood) Burden <u>Care recipient</u> Functional status (physical and mental) Psychological (mood)	Low	

Abbreviations: IQR=interquartile range; NR=not reported; RCT=randomized controlled trial; SD=standard deviation; TBI=traumatic brain injury



TBI: Care Recipient Outcomes

Quantitative Summary

Meta-analyses were conducted for 4 patient-level outcomes. These analyses included 5 RCTs^{23-25,27,28} (455 patients) and were conducted for overall functional status, physical functional status, social/emotional function status, and psychological symptoms. Interventions evaluated across the 5 RCTs included the Veteran's In-home Program (VIP), consisting of in-home visits and telephone contacts with the family member to implement coping strategies,²⁸ group illness education,²⁷ telephone counseling using motivational interviewing for problem solving that targeted both family caregivers and care recipients,²³ problem-solving therapy with TBI family caregivers,²⁵ and patient and significant other mentoring on topics such as disease education and relationship skills (*ie*, building trust, problem-solving, goal-setting).²⁴ The number of contacts across interventions was similar. For the meta-analyses, data from the last assessment time point was used, and this time point generally coincided with end of treatment, except for 2 studies for which only data from a 3-month post-intervention follow-up was available,^{23,27} and 1 study for which only data from 1 month after the intervention was reported.²⁴ One study did not define the length of the intervention.²⁷ Assessment time points ranged from 4 months²⁸ to 12 months.^{23,26}

<u>Overall functional status.</u> Outcome measures for overall functional status included the Patient Competency Rating Scale (PCRS),²⁸ the Functional Independence Measure (FIM),²⁷ and the SF-36 Physical and Mental Subscales averaged across patients.²³ There was no effect of the interventions on overall functional status of patients with TBI (SMD 0.29, 95% CI -0.51 to 1.08, I²=43.3%, Q=3.5, p=0.17) (Figure 3). However, confidence intervals were broad and do not exclude a moderate effect of the intervention. Heterogeneity was moderate, but not statistically significant (I²=43.3%, Q=3.5, p=0.17); it is possible that the social and emotional functional status subscales in the measures of overall functional status did not represent similar constructs. Also, interventions varied in content, delivery, and format.

	Intervention	Control			
Study	Mean SD N	Mean SD N		Weight	SMD [95% CI]
Bell 2005	48.50 10.80 60	44.15 10.80 66	-	43.9%	0.40 [0.05 , 0.75]
Sinnakaruppan 2005	2.17 8.61 23	-2.21 5.17 18	·	22.7%	0.59 [-0.04 , 1.22]
Winter 2016	3.33 0.51 36	3.37 0.62 35		33.4%	-0.07 [-0.54 , 0.40]
Summary (I2 = 43.3%, Q = 3	.5, P=0.17)			100%	0.29 [-0.51 , 1.08]
			Favors Favors		
			Control Intervention -0.70 0.00 1.00 1.50		
			-0.70 0.00 1.00 1.00		
			SMD		

Figure 3. Forest Plot of Overall Functional Status for TBI Care Recipients

Abbreviations: CI=confidence interval; SD=standard deviation; SMD=standardized mean difference

<u>Physical functional status.</u> Outcome measures for physical functional status included the physical function subscale from the PCRS,²⁸ the motor subscale from the FIM,²⁷ the SF-12,²⁴ and the SF-36 physical function subscale.²³ Results showed no effect of interventions for family caregivers and patients on the overall functional status of patients with TBI (SDM 0.22 95% CI -0.11 to



0.55, $I^2=0\%$, Q=2.6, p=0.46) (Figure 4). However, confidence intervals were broad and do not exclude a moderate effect of the intervention.

Figure 4. Forest Plot of Physical Functional Status for TBI Care R	ecipients
--	-----------

			Ir	nterven	tion		Cor	ntrol				
Study	Measure	ROB	Mean	SD	Ν	Mean	SD	Ν			Weight	SMD [95% CI]
Bell 2005 Sinnakaruppan 2005	SF-36-Physical FIM-Motor	Low High	49.40 84.95				11.61 12.95		 	•	37.8% → 12.2%	0.26 [-0.09 , 0.61] 0.17 [-0.45 , 0.79]
Hanks 2012	SF-12	High	45.41	6.37	47	42.45	7.45	49	1			0.42 [0.02 , 0.83]
Winter 2016	PCRS-Physical	Low	3.93	0.64	36	3.98	0.62	35	 -	_	21.5%	-0.08 [-0.54 , 0.39]
Summary (I2 = 0.0%,	Q = 2.6, P=0.46)								-		100%	0.22 [-0.11 , 0.55]
									0.00	F	avors ntion 1.00	

Abbreviations: CI=confidence interval; SD=standard deviation; SMD=standardized mean difference

One study reported 2 measures for patient physical function: the FIM functional independence measure and a functional status composite from the Functional Status Examination (FSE).²³ Results from the FIM were included in the meta-analysis reported above. The between-group mean difference from the FSE favored the intervention, but similar to the FIM, results were not statistically significant (2.1, 95% CI -0.6 to 4.7).

Emotional/social functional status. Outcome measures for social/emotional functional status included the emotional function subscale from the PCRS,²⁸ the cognitive subscale from the FIM,²⁷ and the SF-36 mental function subscale.²³ Results showed high statistical heterogeneity (I^2 =63.3%, Q=5.4, p=0.07), and thus we do not report a summary estimate of effect (Figure 5). The median intervention effect was 0.43 (SDM range 0.95 to 0.01). We examined the studies qualitatively to identify potential sources for the observed heterogeneity and believe that the measures of social and emotional functional status while the SF-36 measured psychological symptoms and social participation. Refer to the "Overall functional status" paragraph above for more discussion.

26

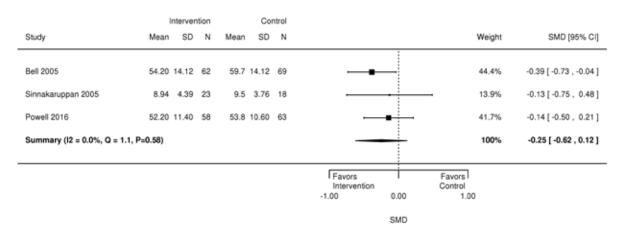
			Interver	ntion		Control			
	Study	Mean	SD	Ν	Mean	SD	Ν		SMD [95% CI]
-									
	Bell 2005	47.60	13.31	60	41.90	13.31	66		0.43 [0.07 , 0.78]
	Sinnakaruppan 2005	3.65	5.32	23	-0.64	2.83	18	·	0.95 [0.30 , 1.60]
	Winter 2016	3.15	0.78	36	3.14	0.77	35		0.01 [-0.45 , 0.48]
_									
								Favors Favors Favors Control Intervention	
								-0.50 0.00 0.50 1.00 1.50	
								SMD	

Figure 5. Forest Plot of Emotional/Social Functional Status for TBI Care Recipients

Abbreviations: CI=confidence interval; SD=standard deviation; SMD=standardized mean difference

<u>Psychological symptoms.</u> Outcome measures for psychological symptoms included the Brief Symptom Inventory (BSI) total score^{23,25} and the average of the anxiety and depression subscales of the Hospital Anxiety and Depression Scale (HADS).²⁷ Results demonstrated no effect of interventions for family caregivers on TBI care recipient psychological symptoms (SDM -0.25, 95% CI -0.62 to 0.12, I²=0.00; Q=1.1, p=0.58) (Figure 6). While not significant, the direction of the results favors the intervention.

Figure 6. Forest Plot of Psychological Symptoms for TBI Care Recipients



Abbreviations: CI=confidence interval; SD=standard deviation; SMD=standardized mean difference

Two studies not included in a meta-analysis because of differences in study design or outcome measure examined the association between a family intervention and family caregiver psychological symptoms post-intervention using the General Well Being Scale²² and the BSI.²⁴ The study that used an interrupted time series design found no significant pre-post change in the score (scores from the 3 post-intervention time points were averaged together).²² The other study also found no effect of the intervention on care recipient psychological symptoms (Cohen's d=0.31, p=0.21, n=62) at end of treatment (12 months).²⁴

One study had consistently strong intervention effects on the patient outcomes of interest.²³ We examined this study qualitatively to understand whether components of the intervention or the study sample drove these effects. We were unable to identify a definitive reason for these differences. The intervention reported was the least intensive, both in regard to delivery format and number/frequency of contacts, and the patient was the primary target of the intervention. In addition, the intervention addressed immediate concerns using motivational interviewing and problem-solving techniques. Therefore, it is possible that the heightened emphasis on the patient, as opposed to the family caregiver, and the focus on addressing current problems drove the observed effects.

Qualitative Summary

Outcomes from studies without an RCT design or without a sufficient number of studies to do a meta-analysis are described qualitatively below. These studies reported changes in functional status, quality of life, and TBI symptoms. Care recipient outcomes related to independence, health service use, and adverse effects were not reported.

Quality of life. Two studies evaluated the effect of interventions involving family caregivers on care recipient quality of life.^{23,25} One study used the Life Satisfaction Scale and found no intervention effect at end of treatment (6 months).²⁵ The other study found significant betweengroup mean differences from the EuroQoL and the Perceived Quality of Life (PQOL) scale favoring the intervention (mean difference from EuroQOL=0.10, 95% CI 0.02 to 0.19; mean difference from POOL=8.8, 95% CI 1.7 to 15.9).²³

TBI symptoms. Several studies evaluated improvements in TBI symptoms as a result of the interventions. One study found that participation in the intervention was associated with statistically significant improvements in communication skills, specifically casual interaction (p=0.01) and purposeful interaction (p=0.03) as measured by the Measure of Participation in Conversation (MPC).³⁰ Another study showed small statistically significant between-group differences favoring the intervention at end of treatment (3 months) on TBI dysexecutive and memory problems using the Behavioral Assessment of the Dysexecutive Syndrome scale (p=0.048) and Rivermead Behavioral Memory Test-profile (-2.55, 95% CI -4.97 to -0.13, p=0.04, n=31).²⁷ The intervention included a heavy emphasis on providing information about TBI symptoms and on developing coping skills for patients and caregivers. A third study also reported positives changes in patient identified target symptoms as a result of the intervention (Cohen's d=0.66, 95% CI 0.18 to 1.09).²⁸

Psychological symptoms. One study examined care recipient psychological symptoms using the BSI and found no between-group difference related to intervention participation (Cohen's d=0.24, p=0.24, n=96).²⁴

TBI: Family Caregiver Outcomes

Quantitative Summary

A meta-analysis for 1 family caregiver-level outcome (caregiver psychological status) was conducted. This meta-analysis used data from 3 RCTs^{25,26,28} (254 patients) that evaluated problem-solving therapy with family caregivers^{25,26} and VIP.²⁸ The number of contacts across interventions ranged from 8 to 12.





<u>Caregiver psychological symptoms.</u> Outcome measures included the Center for Epidemiological Studies-Depression scale (CES-D),^{26,28} the BSI-18,²⁵ and the average of the HADS depression and anxiety scales to measure caregiver psychological symptoms²⁷ (Figure 7). Results (296 patients) found no benefit of the intervention on caregiver psychological outcomes (SDM -0.26, 95% CI -0.57 to 0.05, I^2 =0.0, p=0.56).

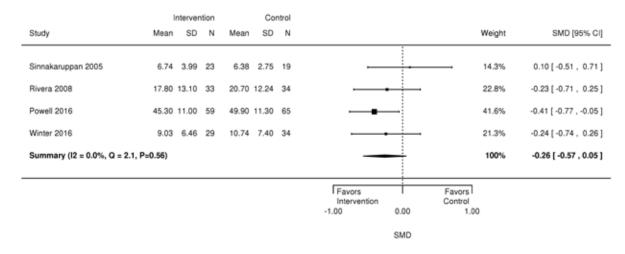


Figure 7. Forest Plot of Psychological Symptoms for TBI Caregivers

Abbreviations: CI=confidence interval; SD=standard deviation; SMD=standardized mean difference

We conducted a sensitivity analysis that omitted a study rated high ROB that used 8 sessions of group illness education targeting both family caregivers and care recipients²⁷ (Figure 8). These more rigorous results found a positive effect of the interventions for family caregivers and patients on the overall functional status of patients with TBI (SDM -0.32, 95% CI -0.59 to -0.05, I^2 =0.0, Q=0.5, p=0.78). The SOE for this meta-analysis was rated as moderate.

Figure 8. Forest Plot of Sensiti	vity Analysis of Psychologica	al Symptoms for TBI Caregivers
----------------------------------	-------------------------------	--------------------------------

	In	nterven	tion		Cor	ntrol			
Study	Mean	SD	Ν	Mean	SD	Ν		Weight	SMD [95% Ci]
Rivera 2008 Powell 2016	17.80	11.00	59	20.70 49.90	11.30	65	·	26.6% 48.5%	-0.23 [-0.71 , 0.25]
Winter 2016 Summary (I2 = 0.0%, Q		6.46	29	10.74	7.40	34		24.9% 100%	-0.24 [-0.74 , 0.26] -0.32 [-0.59 , -0.05]
								avors I ontrol 1.00	

Abbreviations: CI=confidence interval; SD=standard deviation; SMD=standardized mean difference

Qualitative Summary

Studies also reported changes in family caregiver quality of life, burden, and psychological symptoms. Adverse effects were not reported.

<u>Quality of life.</u> One study examined family caregiver quality of life at end of treatment using the Bakas Caregiving Outcomes Scale.²⁵ The mean difference in scores between the intervention and treatment as usual control group was not statistically significant (mean difference 2.3, 95% CI -1.9 to 6.6, N=124). Another study used the Satisfaction with Life Scale (SWLS) to measure caregiver quality of life and found no effect over time (Cohen's d= -0.14, p=0.52, n=67) at end of treatment (12 months).²⁶

<u>Caregiver burden</u>. Three trials examined caregiver burden, but due to the high ROB of 1 study,²⁹ we did not conduct a meta-analysis. Two studies used the Zarit Burden Scale to examine changes in family caregiver burden as a result of the intervention.^{26,29} One found no significant between-group effect over time (Cohen's d=0.30, p=0.79) at end of treatment (12 months).²⁶ The other study also found no within-group difference over time as a result of the intervention at end of treatment (22 weeks) (SMD 0.35, 95% CI -0.11 to 0.80.²⁹ A third study used the burden subscale of the Modified Caregiver Appraisal measure to examine intervention effects on caregiver burden at end of treatment (4 months) (Cohen's d=0.311, p=0.018, n=63).³⁵ These effects are consistent in direction and magnitude of effect across all 3 studies.

TBI: Household Outcomes

Quantitative Summary

There were not enough studies that examined household-level outcomes to conduct a metaanalysis.

Qualitative Summary

Studies reported changes in family function, but household economic status was not examined as an outcome in any study.

<u>Family function</u>. One study with high ROB examined changes in family function as a result of the intervention.²⁴ This study evaluated changes in the Family Assessment Device score between intervention and control groups and found no significant effect (Cohen's d=0.25, p=0.23, n=62) at end of treatment.

Detailed Findings for PTSD

Four RCTs (336 patients) evaluated patient-focused PTSD treatments with a family member involved or included and reported on family member outcomes. Three studies included Veteran participants.^{31,33,34} Mean participant age ranged from 33 to 47 years. All patients in the studies had a PTSD diagnosis, confirmed by a structured clinical interview (Clinician-Administered PTSD Scale),^{31,33,34} or supported by a symptom scale score (PTSD Symptom Scale).³² Patients were recruited from outpatient and community settings. Consistent with most literature on PTSD, the term "caregiver" was not utilized as this is a role more often recognized in support of patients with other disorders that more commonly fall under the "serious mental illness" category,



requiring longer-term support. In 2 studies^{33,34} of couples' treatment, the caregiver was defined as an intimate partner or cohabiting opposite-sex partner. In another study, 89% of family participants were spouses/partners and the remainder siblings or parents.³¹ One study did not describe the level or extent of family participation.³²

Interventions varied substantially across studies and precluded meaningful meta-analyses. One 3arm trial compared the effect of augmenting prolonged exposure (PE) therapy with a behavioral family therapy (BFT), a family-based skills-building intervention, for Veterans with chronic combat-based PTSD to PE alone and waitlist arms.³¹ Two studies compared couples-based therapies (CBCT-PTSD and structured approach therapy [SAT]) to waitlist³³ or a family education control.³⁴ Another study evaluated the effect of a multiple-family group intervention, Coffee and Family Education and Support (CAFES), education sessions aimed at increasing access to mental health care on a community population of Bosnian refugees living in the United States, via a 2-arm RCT.³² Interventions ranged from 9 to 16 sessions and were delivered in person over 12 weeks to 6 months. All interventions included an illness education component, 3 utilized formal therapies,³²⁻³⁴ 3 incorporated a skills-building strategy,^{32,33} and 1 used a social support strategy.³¹ Two companion studies^{36,37} reported on secondary analyses evaluating partner outcomes the CBCT-PTSD study.³³ Table 5 summarizes findings for PTSD studies.

Table 5. Summary of Findings for PTSD Studies

Study Target	N Enrolled Veterans?	Study Design Comparison	Mean Age in Years (SD) % Female	Outcomes Reported	Overall Risk of Bias
Glynn, 1999 ³¹	42	Cluster RCT	<u>Caregiver</u> NR	<u>Caregiver</u> NR	High
Care recipient	Yes	Illness education vs waitlist or directed therapeutic exposure	<u>Care recipient</u> 46.7 (3.1) %NR	<u>Care recipient</u> Psychological (mood) Functional status (mental) Disease-specific (PTSD symptoms)	
Monson, 2012 ³³	40: 20 caregivers 20 care recipients	RCT Illness education,	<u>Caregiver</u> 37.8 (11.3) 32%	<u>Caregiver</u> Psychological (mood)	Unclear
Caregiver and care recipient	Yes	therapeutic aspect and skills training vs waitlist	<u>Care recipient</u> 46.7 (3.1) 25%	<u>Care recipient</u> Psychological (mood) Functional status (mental) Disease-specific (PTSD symptoms)	
				<u>Aggregate</u> Family function (reported by both caregiver and care recipient)	
Sautter, 2015 ³⁴	114: 57 caregivers	RCT	<u>Caregiver</u> 32.3 (7.8)	<u>Caregiver</u> Psychological (mood)	Unclear
Caregiver and care recipient	57 care recipients Yes	Illness education, therapeutic aspect, and skills training vs PTSD family education	98% <u>Care recipient</u> 33.2 (6.6) 2%	<u>Care recipient</u> Psychological (mood) Disease-specific (PTSD symptoms)	
				Aggregate Family function (reported by both caregiver and care recipient)	

Study Target	N Enrolled Veterans?	Study Design Comparison	Mean Age in Years (SD) % Female	Outcomes Reported	Overall Risk of Bias
Weine, 2008 ³²	197 care recipients; family	RCT	<u>Caregiver</u> NR	<u>Caregiver</u> NR	High
Caregiver and care recipient	was targeted also, but no reported demographics No	Illness education, therapeutic aspect, social support, skills training and resource access vs treatment as usual	<u>Care recipient</u> 37.7 (NR) 50.2%	<u>Care recipient</u> Psychological (mood) Disease-specific (PTSD symptoms) Mental health service utilization	

Abbreviations: NR=not reported; PTSD=posttraumatic stress disorder; RCT=randomized controlled trial; SD=standard deviation

₩ • •

PTSD: Care Recipient Outcomes

All studies reported patient outcomes in response to including family members in the intervention. Both couples-based interventions (SAT and CBCT-PTSD)^{33,34} showed consistent patterns of improved PTSD symptoms at the end of treatment as measured by clinician interview (mean difference on CAPS ranged 23.2 to 27.6) or patient-reported symptoms (mean difference on the PTSD Checklist ranged 8.4 to 11.8). Improved PTSD symptoms exceeded the threshold for clinically meaningful improvement. Other psychological symptoms, including patient-reported anxiety and depressive symptoms, showed a pattern of greater improvement with the intervention. Interpersonal relationships as reported by the patient also improved. One high ROB study found that the multiple-family group sessions increased the number of mental health visits among refugees with PTSD.³²

PTSD: Family Caregiver Outcomes

Two studies^{33,34} (companions^{36,37}) reported caregiver outcomes. Using structured approach therapy (SAT), neither self-reported depressive symptoms nor anxiety symptoms improved significantly compared to family education. In a secondary analysis of couples-based treatment for PTSD (CBCT-PTSD),³³ partners who were in the distressed range at pretreatment reported significant improvements in depression and anxiety symptoms.³⁶

PTSD: Household Outcomes

Only 2 studies reported limited family function outcomes.^{33,34} Interpersonal relationships as reported by the partner did not improve in either study (moderate SOE). In a secondary analysis of the study by Monson et al,^{33,37} CBCT-PTSD improved relational functioning posttreatment in partners who reported clinically-distressed levels of psychological functioning pretreatment.³⁷ Household economic status was not examined as an outcome in any study.

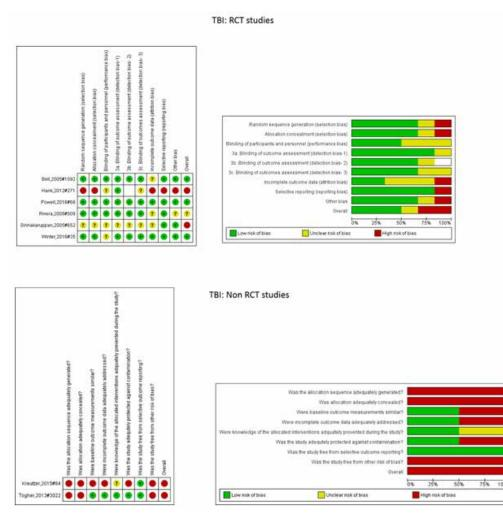
Quality of Evidence for Key Question 2

Risk of Bias for TBI Studies

We evaluated ROB for all TBI studies. The plots for the RCTs (n=6) and nonrandomized studies (n=2) are displayed in Figure 9. Of the 6 RCTs, 3 were considered to be low ROB, 23,25,28 1 was unclear ROB, 26 and 2 were high ROB. 24,27 Problems noted were lack of blinding of participants, personnel, and outcome assessors and incomplete reporting of outcome data.

Two studies did not meet RCT study design criteria and were assessed as nonrandomized trials; both were considered to be high ROB.^{29,30} Problems included lack of allocation sequence generation, lack of adequately concealed allocation, and other risk. Of those studies, 1 had low ROB for similar baseline measurements, adequately addressed incomplete outcome measures, adequately prevented knowledge of allocated interventions during the study, and protection against contamination.³⁰ Both nonrandomized studies were low ROB for selective outcome reporting. Note that although 1 study self-identified as an RCT, the investigation was funded over a 10-year period and during the first 5 years of funding, controls were not recruited.²⁹ During the second 5 years, investigators were unable to recruit an equal number of control participants because many randomized to the control group were unwilling to wait 10 weeks before receiving the intervention, and for this reason we classified that study as nonrandomized.²⁹

Figure 9. Risk of Bias Ratings for TBI Studies




One study was an interrupted time series and was considered to have an unclear ROB.²² Three of 6 criteria were low ROB (prespecified intervention shape; free from selective outcome reporting; free from other risks), 2 of 6 criteria were graded as unclear ROB (intervention unlikely to affect data collection, incomplete outcome data adequately addressed), and 1 of 6 items was high ROB (intervention was independent of other changes).

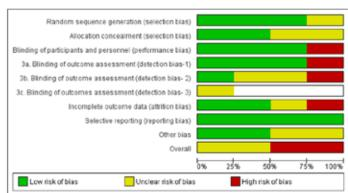
Risk of Bias for PTSD Studies

Two PTSD studies were rated as unclear ROB^{33,34} and 2 as high ROB (Figure 10).^{31,32} Problems included unblinded or questionable blinding of outcome assessments in 3 studies and unclear allocation concealment and incomplete outcome data due to attrition concerns in 2 studies. Regarding the latter, significant attrition (35%) was acknowledged in 1 study as a result of the increasing burden of attending 16 additional weeks of family intervention after a full course of 18 twice-weekly prolonged exposure sessions.³¹ There was no evidence of selective reporting of study outcomes.

Figure 10. Risk of Bias Ratings for PTSD Studies



PTSD studies



SUMMARY AND DISCUSSION

Family caregiver support has been recognized as an important care component for individuals with cognitive impairments, terminal illness, chronic illness, and serious mental illness (SMI).^{10,38,39} Due to recent improvements in battlefield medicine, thousands of US service members return home after combat-related trauma; however, a large proportion must live with substantial physical, social, and emotional functional impairments. Traumatic brain injury (TBI), posttraumatic stress disorder (PTSD), and polytrauma are 3 major issues facing the Veterans Health Administration (VHA) and VA users returning from the conflicts in Iraq and Afghanistan. Due to the rapid increase in the prevalence of these conditions, research about how to implement interventions to support family caregivers has lagged behind the need for such services. Interventions that do exist have adapted the approaches of family caregiver interventions for patients with other conditions, such as aging patients with dementia. In this systematic review, we extend the literature about interventions for family caregivers of patients with cognitive impairments or SMI to understand whether these interventions have beneficial effects for caregivers and patients with TBI, PTSD, and polytrauma.

Our review differs from prior reviews in several ways. This is the first systematic review to examine family caregiver interventions for patients with TBI, PTSD, or polytrauma. Other systematic reviews have examined the effectiveness of family caregiver interventions for elderly patients with cognitive and functional impairments,^{13,40} patients with cancer,⁴⁰ patients with SMI,^{16,41,42} and patients with mental illness more broadly.⁴¹ The patient population included in the studies we identified had cognitive and functional impairments but were not elderly. We also found no prior reviews that examined interventions for family caregivers of patients assessed to have TBI or polytrauma. For PTSD, the review by Meis and colleagues⁴¹ captured one of the same PTSD studies we did.³¹ However, our review differed from this prior review in that we included caregiver interventions for patients with TBI and our review of PTSD studies included more recent studies and expanded the scope of the prior review that only considered studies with an RCT design.⁴¹ Hence, our review fills an important gap in the literature. Specifically, owing to the complex physical, emotional, and social impairments that are common among patients with TBI, PTSD, and polytrauma, caregivers of these patients may have different needs than caregivers of elderly patients or patients with SMI and other mental health conditions. Given the prevalence of TBI, PTSD, and polytrauma among recently returned Veterans and the increasing impetus in VA for programs to support the role of family caregivers, our review has special implications for the VHA and VA users.

SUMMARY OF EVIDENCE BY KEY QUESTION

KQ 1—Assessment of the Impact on Care Recipient Outcomes

As expected, the existing literature is small; 13 studies meeting the prespecified review criteria were identified. Strength of evidence was low, heterogeneity across studies was high, and trials included in the meta-analyses contained few patients. Across studies, there was substantial variation in study design, intervention intensity, frequency of contacts, and how or whether disease conditions were defined. The majority of studies enrolled patients with TBI (n=9); no studies enrolled patients with polytrauma. The majority of studies applied an illness education component. Other commonly used components included skills training, social support, and therapy. We found no interventions that provided financial assistance. While individual





interventions varied in delivery type, delivery mode, and intensity, most interventions aimed to address similar problems, including reducing caregiver burden, enhancing family function, improving clinical care and the home environment, improving condition-specific symptoms, and increasing family knowledge about health care resources.

KQ 2—Effects on Care Recipient and Caregiver Outcomes

The studies we examined did not show a consistent intervention effect on caregiver or care recipient outcomes. Of the 4 studies that examined family caregiver interventions for patients with PTSD, 2 evaluated couples-based therapies, 33,34 1 evaluated the effect of augmenting prolonged exposure therapy with a family skills-building training intervention,³¹ and 1 evaluated the effect of a multiple-family group education intervention on increased access to mental health care for Bosnian refugees. Couples-based therapies consistently improved PTSD symptoms.³² From the TBI literature, quantitative meta-analyses demonstrated no effect of the interventions on overall patient function, physical function, social/emotional function, or psychological symptoms. A meta-analysis restricted to higher-quality trials^{25,26,28} suggested that interventions that include family caregivers may have positive effects on caregiver psychological symptoms. Nevertheless, our findings do not preclude a moderate intervention effect for nonsignificant meta-analyses. Across meta-analyses, confidence intervals were broad, and the mean treatment effect among all studies that examined patient psychological symptoms favored the intervention. Also, qualitative findings suggest that some interventions had statistically significant effects on patient quality of life,²³ TBI symptoms (eg, communication, memory, and patient-identified symptoms),^{27,28,30} and caregiver burden.³⁵ However, the results for quality of life were inconsistent, as 1 study²⁵ found no effect for patient or caregiver quality of life and another²⁶ found no effect for caregiver quality of life. While 2 of the 3 studies that examined caregiver burden did not find a statistically significant intervention effect on caregiver burden,^{26,29} the effects all favored the intervention, and effect sizes were consistent across studies. Adverse effects and household economic status outcomes were not reported. Only 3 studies examined family function^{31,33,34} and 1 examined mental health service use.³²

STRENGTH OF EVIDENCE

Strength of evidence (SOE) was rated on the basis of study design, risk of bias, inconsistency, indirectness, and imprecision. (For criteria definitions, refer to the Methods section.) For TBI, the SOE was rated moderate to low for care recipient overall function, physical function, psychological symptoms, and caregiver psychological symptoms and burden. SOE was very low for care recipient mental function. SOE was not rated for adverse effects because no studies reported adverse effects, nor was SOE rated for disease-specific symptoms because the evidence was insufficient. Concerns that contributed to the low SOE were moderate to high risk of bias and imprecision that was attributed to the 95% CI not excluding a moderate effect. There were additional concerns about imprecision that may have been due to poor congruence between outcomes measures.

In Table 6 we summarize the SOE for effects of family caregiver interventions for patients with TBI. Few studies evaluated caregiver interventions for patients with PTSD and these interventions varied substantially. Because of the sparseness of evidence for these comparisons, we only rated the SOE for couples-based therapies for PTSD (Table 7).



Table 6. Strength of Evidence for Effects of Family Caregiving Interventions in TBI

Outcome	Number of RCTs (Patients)	Findings	Strength of Evidence (Rationale by Domain)			
Care recipient outcomes	Care recipient outcomes					
Overall functional status	3 (238)	SMD 0.29 higher (0.51 lower to 1.08 higher)	Moderate Moderate ROB, consistent, direct, imprecise			
Physical functional status	4 (334)	SMD 0.22 higher (0.11 lower to 0.55 higher)	Moderate Moderate ROB, consistent, direct, imprecise			
Mental functional status	3 (238)	SMD 0.42 higher (0.68 lower to 1.51 higher)	Very Low Moderate ROB, inconsistent, indirect, very imprecise			
Psychological symptoms	3 (293)	SMD 0.25 lower (0.62 lower to 0.12 higher)	Low Moderate ROB, consistent, direct, imprecise			
Caregiver outcomes						
Psychological symptoms	3 (296)	SMD 0.32 lower ^a (0.59 lower to 0.05 lower)	Moderate Moderate ROB, consistent, direct, imprecise			
Caregiver burden	3 (252)	Median effect size 0.31 (range 0.30 to 0.35) p=NS for 2 of 3 studies	Low Moderate ROB, consistent, direct, imprecise			

^a SMD and SOE rating reported are from the sensitivity analyses excluding the single high risk of bias study. Abbreviations: RCT=randomized controlled trial; ROB=risk of bias; SMD=standardized mean difference; TBI=traumatic brain injury

Table 7. Strength of Evidence for Effects of Family Caregiving Interventions in PTSD

Outcome	Number of RCTs (Couples)	Findings	Strength of Evidence (Rationale by Domain)
Care recipient outcomes			
PTSD symptoms	2 (97)	Clinically improved symptoms by clinician interview (range 23.2 to 27.6) ^a and patient report	Moderate Unclear ROB, consistent, direct, precise
Interpersonal relationships	2 (97)	Improved as reported by the patient but not the caregiver	Low Unclear ROB, inconsistent, direct, precise

^a Clinician-administered PTSD scale.

Abbreviations: PTSD=posttraumatic stress disorder; ROB=risk of bias

CLINICAL AND POLICY IMPLICATIONS

Clinical practice guidelines for patients with TBI, PTSD, or polytrauma offer only general recommendations regarding the role of families and caregivers.⁴³⁻⁴⁵ For example, the VA/DoD clinical practice guidelines for the Management of Posttraumatic Stress Disorder and Acute Stress Reaction⁴⁵ recommends educating trauma survivors and their families about PTSD,



including practical ways of coping with traumatic stress symptoms, the process of recovering, and treatment options. However, these guidelines do not make recommendations beyond education or nonspecific suggestions for family interventions. Our update of interventions to support family caregivers and patients with PTSD, TBI, or polytrauma, along with other relevant VA ESP systematic reviews,^{12,40,41} should be considered by guideline panels. Given the large investment the VHA has made in caregiver support programs, it would be helpful to clinicians if guidelines addressed available programs more specifically.

Our findings are similar to those of prior high-quality systematic reviews that examined the impact of interventions for caregivers of patients with mental illness, cognitive impairment, and cancer on both caregiver outcomes^{13,16,42} and patient outcomes.^{40,41} These prior reviews found few high-quality studies, and there was high heterogeneity across studies. These reviews found qualitative positive effects for some interventions on outcomes.^{16,41} Only 1 review⁴² found quantitatively positive effects of illness education and support interventions on caregiver psychological distress. Evidence from the VA ESP systematic review that examined caregiver interventions for patients with either cancer or memory disorders did not favor family-involved interventions over usual care on functional, psychological, quality of life, symptoms control or health service use,⁴⁰ but another VA ESP systematic review that examined caregiver interventions for caregivers of elderly patients with dementia found some promise for multicomponent interventions on caregiver psychological, burden, and quality of life outcomes.¹³ The findings from that review suggest that more intensive and tailored interventions occurring after a home visit are more effective. Finally, another high-quality VA ESP systematic review examined the effect of technology in supporting caregivers.¹² However, the interventions examined in that review, including handheld/tablet computers, wireless/mobile technology, iPad, m-Health, internet-based interventions, text messaging, and other informatics applications, were not similar to interventions examined in other studies, which generally involved an interventionist or peer coach/mentor. In sum, across disease conditions and types of interventions, there is no clear message about the beneficial effects of family caregiver interventions on outcomes, and in general the quality of the evidence is low. However, there is some suggestion from our review and 2 prior reviews that these interventions might have some benefit for caregiver psychological outcomes, including psychological symptoms and caregiver burden.^{13,42}

The implications of our review for VA are unclear. Only 4 identified studies recruited a sample of VA users,^{28,31,33,34} and it is likely that the sequela of combat-related trauma versus trauma experienced by the mostly civilian patient samples identified in this review differ. However, within VA, interest in interventions to support family caregivers as part of a wider movement to promote Veteran health is growing,^{46,47} and there are likely some lessons learned about intervention delivery and outcome measurement that could inform research and implementation efforts in VA.

VA offers robust programs to support Veterans and their family caregivers through evidencebased therapies for family members of Veterans with mental illness,^{46,47} family engagement interventions,⁴⁸⁻⁵¹ and family support interventions.⁵² In addition, the VA PCAFC is a national program that supports caregivers of Veterans through the provision of a mandatory skills training, stipend, health insurance, respite care, travel support, and contact with specialized VA staff to facilitate referrals and connections. Among Veterans in PCAFC, 70% have a PTSD diagnosis and 30% have a TBI diagnosis.⁵³ Within PCAFC, family caregivers can choose from



multiple services (except skills training and stipend, which are mandatory) and therefore it is difficult to apply the findings from this review of specific interventions to broad policy implications for PCAFC. However, specific PCAFC services (*eg*, skills training, support groups) and other family service interventions in VA, such as Homefront, a group family education program for family members of Veterans with mental illness, use similar strategies as the interventions we examined in this review, including psychosocial education, social support, and therapy. Therefore, this review has the potential to inform the content and delivery of these specific components. Unfortunately, the dearth and low quality of existing literature makes it challenging to compare and contrast optimal delivery strategies and content and their effect on outcomes. Despite this we offer some thoughts:

- While family caregiver interventions for patients with TBI, PTSD, and polytrauma may be useful, the existing interventions attempt to accomplish many goals. In fact, the goals of each study examined in this review were fairly diffuse, the intensity of the interventions substantially different, and in some cases it was unclear the degree to which family members were involved. Instead, it may be more effective to focus on 1 or 2 outcome goals and then refine content, delivery strategy, target participant (*ie*, care recipient vs caregiver), and intervention intensity to specifically address those outcomes. For example, one study focused primarily on addressing current problems with patients with TBI and involved caregivers when possible.²³ Relative to all other studies identified in this review, this phone-based intervention had the strongest effect on patient psychological and functional outcomes. Perhaps this intervention was effective because the study had a clear target: the care recipient.
- Important patient- and caregiver-centered outcomes may be difficult to quantify. Several studies have found high levels of satisfaction with the intervention, but no change in caregiver burden or psychological distress scores.^{22,54,55} Relatedly, it may be necessary to rethink what constructs caregiver interventions actually impact (*eg*, success gaining information from a provider²⁵ or high satisfaction²²) and identify validated measures for these outcomes that are used consistently across studies.¹⁶ Some of the constructs being measured (*eg*, depressive symptoms) were designed for clinical populations and may not reflect the distress experienced by caregivers. Problems related to trauma are complex and multidimensional.²⁸ As such, intervention outcomes may not map directly onto domains of existing instruments.
 - Several studies questioned whether short-term follow-up periods, such as a year or less, are sufficient to identify changes in psychological symptoms and other outcomes.^{22,25} Yet, it is also possible that the interventions may have lacked the intensity and targeting needed to observe positive intervention effects no matter the length of the follow-up period.¹³ For the meta-analyses presented in this review, length of time of the intervention or follow up period did not appear to be related to whether outcomes were positive or negative.

Some established literature about the impact of family members on outcomes of patients with chronic disease has identified potential behavioral mechanisms that explain these effects.^{38,56,57} While the stress-vulnerability theory⁵⁸ demonstrates how and why a family caregiver would provide benefit for patients, many of the studies did not identify specific theoretical underpinnings for the intervention design. Therefore, future research should identify and apply



theoretical models are needed to inform discrete study goals, intervention designs, testable hypotheses, and explanations for the observed findings. Such theoretical models would provide a benchmark for more in-depth analysis about what did and did not work and would thus move the field forward.

LIMITATIONS

This review has several limitations. Studies were limited to those from OECD countries in the Western hemisphere and articles published in English. Identifying eligible studies was difficult because structured search terms do not fully capture the broad range of eligible interventions we considered in the review. Further, the role of the caregiver depends on the condition; for example, for patients with TBI, family members are often referred to as a family caregiver because needed care may have a more clinical focus, such as help with activities of daily living. In contrast, "caregivers" of patients with PTSD are rarely conceptualized as being labeled a caregiver, but rather a supportive family member or friend. In addition, the studies typically did not give detailed eligibility criteria for the caregivers. Therefore, from these studies, it is difficult to glean much about how to target caregivers who are likely to help the Veteran. Studies for which family involvement was either causal or unplanned were not included in this review. Most studies evaluated illness education, skills-based, or therapy-based interventions. We found no studies that examined interventions to improve household economic status. There were also no policy evaluations that met our criteria for inclusion. One study that showed positive effects of the PCAFC on increased mental health, primary care, and specialty care for Veterans with PTSD did not meet EPOC study design criteria.⁵³ Other limitations are described below.

Publication Bias

Given the small number of studies, statistical methods to detect publication bias are not useful. Other strategies, such as searching ClinicalTrials.gov for completed but unpublished studies is theoretically appealing but in practice has not been found useful.⁵⁹

Study Quality

We were also limited by the existing literature. We identified few studies, and most were assessed as moderate to high ROB. Study samples were small and the measures used may not have accurately captured the phenomena of interest. Use of patient- and caregiver-reported outcomes, which may be better measures of intervention effectiveness,^{22,25} was rare. No studies reported adverse effects. Several studies did not clearly describe the study design, control group, and intervention procedure in order for the team to assess ROB; for example, for one study it was unclear whether the patients had been randomized or not.²⁴ While most control groups were "treatment as usual," how this was defined and what type of care it included was rarely defined.

Heterogeneity

Unexplained heterogeneity evident in some of our meta-analyses represents another limitation of the existing evidence. We compared interventions that varied substantially in goals, delivery, intensity, and target recipient. We found that interventions varied in intensity, frequency of contact, duration, delivery strategies, goals, and outcome measures used. Usual care comparators were not well described. In some cases, poor descriptions of the study sample and baseline severity also made it difficult to compare how sample differences contributed to the observed





heterogeneity. Finally, it was difficult to determine whether the care recipient or the caregiver was the target of the intervention and how involved the family member was when the intervention focused on the patient. Studies often did not describe the planned versus the actual role of the family member in the intervention, which added a layer of complexity when trying to conduct cross-study comparisons. We also compared outcome measures that may not have measured precisely the same constructs though we attempted to pool only measures that were conceptually similar. For example, the meta-analysis of social/emotional function used measures that compared cognitive function with mental and social function. However, we carefully considered which outcome measures could be reasonably pooled and we presented standardized mean differences to show effect sizes. We also only combined studies with an RCT design and we considered qualitatively whether meta-analysis findings differed by intervention format and delivery strategy and found little evidence to suggest that variations in study format impacted observed effects across studies.

Applicability of Findings to the VA Population

Of the 13 studies, 4 (31%) were conducted specifically in Veterans, and thus are highly applicable to the Veteran population. These studies did not differ qualitatively in important ways from studies containing non-Veteran samples. All but 2 studies were conducted in North America, and the rest were conducted in other economically developed countries. Most studies were conducted after 2005. However, many of the studies enrolled patients with TBI sustained in noncombat situations. Veterans with TBI often have coexisting PTSD, and thus findings in civilian patients may not generalize well to Veterans. A caution that is applicable to trials in general is that trials tend to enroll patients who are not representative of the underlying target population, and thus interventions are often less effective when implemented in routine clinical practice.

RESEARCH GAPS/FUTURE RESEARCH

We structure our reflection of gaps in evidence by considering each element of the PICOT framework (Table 8). Although it would be possible to generate an extensive list of gaps in evidence, we restricted this list to the areas judged to be highest priority, given the current state of evidence. To facilitate future literature syntheses, we encourage investigators conducting clinical trials to include these studies in trial registries.

PICOT Domain	Evidence Gap
Population	No evidence in patients with polytrauma; sparse evidence in those with PTSD. No evidence on caregivers and patients most likely to benefit.
Interventions	Uncertainty about the relationship between outcomes and intervention dose, mode of delivery, and components. Effects of financial support have not been studied in an eligible design. Study designs are needed to incorporate patient and caregiver/stakeholder input. Need to better quantify the role of the family member, and using a dichotomy to describe the role, such as "family assisted" versus "family oriented," would be helpful compare interventions across studies. Intervention development should be informed by conceptual models.

Table 8. Highest-priority Evidence Gaps



Comparators	Caregiver versus dyadic interventions; better descriptions of usual care are needed.
Outcomes	Few studies report care recipient outcomes. Outcome measures vary greatly across studies making synthesis difficult. Measures are needed that capture patient/caregiver reported outcomes, including intervention satisfaction and acceptability, quality of life, and changes in employment/household income.
Timing	Need randomized controlled trials of combined treatments that include economic outcomes, especially over time.

The VHA may be uniquely well-suited to addressing these gaps in evidence. Further, the population served and the resources committed give the VA the needed platform to address these gaps. The prevalence of TBI, PTSD, and polytrauma is enriched in the enrolled VA population compared with other US health care systems. Given that these interventions often represent changes in the delivery of health services, a variety of study designs, including randomized trials and quasi-experimental designs will be appropriate. In addition, the VA invested in a large caregiver support program for OEF/OIF Veterans and a partnered evaluation unit to assess the program. Findings from an evaluation of PCAFC show that participation in the program was associated with increases in mental health care, primary care, and specialty care services for all enrollees and enrollees with a PTSD diagnosis⁵³; however, future research related to PCAFC evaluation should focus on specific programmatic elements and their effects on health and health service use outcomes. More broadly, identifying caregiving as a funding priority connected to specific RFAs within VA ORD would help to support investigators to conduct research that can fill the identified gaps. Specifically, RFAs that focus on caregivers or partners alone are critical to promote family resilience and unity and would provide key benefits to Veterans even if the studies do not directly address Veteran functioning.

CONCLUSION

There is a small but growing literature about family caregiver interventions for patients with trauma-based conditions, including TBI and PTSD. Overall, we identified a diverse set of interventions; the majority included a family illness education component, and many utilized skills-based curricula to promote environment modifications, improvements in condition-specific skills, caregiver self-care, and coping skills. Evidence about the impact of these interventions on patient and caregiver outcomes is inconclusive given the small literature, few patients, and the heterogeneity of intervention format, delivery, intensity, family involvement, and outcomes. Yet for several outcomes, such as caregiver burden and psychological symptoms, caregiver interventions on caregiver distress aligns with some prior reviews across a variety of patient conditions^{13,42,56}; however, there remain considerable gaps. No studies have been published that examine caregiver interventions for individuals with polytrauma; none that were eligible examined financial assistance interventions; few examined patient/caregiver reported outcomes; and study quality was low.

REFERENCES

- 1. Ramchand R, Tanielian T, Fisher MP. Hidden Heroes: America's Military Caregivers. Santa Monica, CA: Rand Corporation. 2014.
- 2. Department of Veterans Affairs. What is polytrauma? Available at: <u>https://www.polytrauma.va.gov/understanding-tbi/definition-and-background.asp</u>. Accessed July 20, 2017.
- **3.** Schulz R, Sherwood PR. Physical and mental health effects of family caregiving. *Am J Nurs.* 2008;108(9 Suppl):23-27; quiz 27.
- 4. Coe NB, Van Houtven CH. Caring for mom and neglecting yourself? The health effects of caring for an elderly parent. *Health Econ.* 2009;18(9):991-1010.
- 5. Wilson MR, Van Houtven, C.H., Stearns, S.C. et al. Depression and missed work among informal caregivers of older individuals with dementia. *J Fam Econ.* 2007(28):684.
- 6. Jacobs JC, Van Houtven CH, Laporte A, Coyte PC. Baby Boomer caregivers in the workforce: Do they fare better or worse than their predecessors *J Econ Ageing*. 2015(6):89-101.
- 7. Van Houtven CH, Friedemann-Sanchez G, Clothier B, et al. Is policy well-targeted to remedy financial strain among caregivers of severely injured U.S. service members? *Inquiry*. 2012;49(4):339-351.
- 8. Van Houtven CH, Coe NB, Skira MM. The effect of informal care on work and wages. *J Health Econ.* 2013;32(1):240-252.
- **9.** Wolff JL, Spillman BC, Freedman VA, Kasper JD. A national profile of family and unpaid caregivers who assist older adults with health care activities. *JAMA Intern Med.* 2016;176(3):372-379.
- **10.** Wolff JL, Feder J, Schulz R. Supporting family caregivers of older Americans. *N Engl J Med.* 2016;375(26):2513-2515.
- **11.** Committee on Family Caregiving for Older Adults. Families Caring for an Aging America. Report from the National Academies of Sciences, Engineering, Medicine. 2016.
- Dyer EA, Kansagara D, McInnes DK, Freeman M, Woods S. Mobile Applications and Internet-based Approaches for Supporting Non-professional Caregivers: A Systematic Review. VA Evidence-based Synthesis Program Reports. 2012. Available at: <u>https://www.hsrd.research.va.gov/publications/esp/mobile_apps.cfm</u>. Accessed May 10, 2017.
- 13. Goy E, Kansagara D, Freeman M. A Systematic Evidence Review of Interventions for Non-professional Caregivers of Individuals with Dementia. VA Evidence-based Synthesis Program Reports. 2010. Available at: <u>https://www.hsrd.research.va.gov/publications/esp/dementiacare.cfm</u>. Accessed May 10, 2017.
- 14. Greenberg G, Hoff R. 2015 Veterans with PTSD Data Sheet: National, VISN, and VAMC Tables. West Haven, CT: Northeast Program Evaluation Center. Annual (2014-Present).
- **15.** Family Caregiver Alliance. National Center on Caregiving. Definitions. Available at: <u>https://www.caregiver.org/definitions-0</u>. Accessed May 15, 2017.
- **16.** Lobban F, Postlethwaite A, Glentworth D, et al. A systematic review of randomised controlled trials of interventions reporting outcomes for relatives of people with psychosis. *Clin Psychol Rev.* 2013;33(3):372-382.

- 17. Effective Practice and Organisation of Care (EPOC). EPOC Resources for review authors. Oslo: Norwegian Knowledge Centre for the Health Services; 2015. Available at: http://epoc.cochrane.org/resources/epoc-resources-review-authors. Accessed July 17, 2017.
- **18.** Higgins JPT, Altman DG, Gøtzsche PC, et al. The Cochrane Collaboration's tool for assessing risk of bias in randomised trials. *BMJ*. 2011;343.
- **19.** DerSimonian R, Laird N. Meta-analysis in clinical trials. *Control Clin Trials*. 1986;7(3):177-188.
- **20.** Knapp G, Hartung J. Improved tests for a random effects meta-regression with a single covariate. *Stat Med.* 2003;22(17):2693-2710.
- 21. Agency for Healthcare Research and Quality (AHRQ). Methods Guide for Effectiveness and Comparative Effectiveness Reviews [Internet]. Available at: <u>https://effectivehealthcare.ahrq.gov/topics/cer-methods-guide/overview</u>. Accessed January 16, 2018.
- **22.** Acorn S. Assisting families of head-injured survivors through a family support programme. *J Adv Nurs*. 1995;21(5):872-877.
- **23.** Bell KR, Temkin NR, Esselman PC, et al. The effect of a scheduled telephone intervention on outcome after moderate to severe traumatic brain injury: a randomized trial. *Arch Phys Med Rehabil.* 2005;86(5):851-856.
- 24. Hanks RA, Rapport LJ, Wertheimer J, Koviak C. Randomized controlled trial of peer mentoring for individuals with traumatic brain injury and their significant others. *Arch Phys Med Rehabil.* 2012;93(8):1297-1304.
- **25.** Powell JM, Fraser R, Brockway JA, Temkin N, Bell KR. A telehealth approach to caregiver self-management following traumatic brain injury: a randomized controlled trial. *J Head Trauma Rehabil.* 2016;31(3):180-190.
- **26.** Rivera PA, Elliott TR, Berry JW, Grant JS. Problem-solving training for family caregivers of persons with traumatic brain injuries: a randomized controlled trial. *Arch Phys Med Rehabil.* 2008;89(5):931-941.
- 27. Sinnakaruppan I, Downey B, Morrison S. Head injury and family carers: a pilot study to investigate an innovative community-based educational programme for family carers and patients. *Brain Inj.* 2005;19(4):283-308.
- **28.** Winter L, Moriarty HJ, Robinson K, et al. Efficacy and acceptability of a home-based, family-inclusive intervention for veterans with TBI: A randomized controlled trial. *Brain Inj.* 2016:1-15.
- **29.** Kreutzer JS, Marwitz JH, Sima AP, Godwin EE. Efficacy of the brain injury family intervention: impact on family members. *J Head Trauma Rehabil*. 2015;30(4):249-260.
- **30.** Togher L, McDonald S, Tate R, Power E, Rietdijk R. Training communication partners of people with severe traumatic brain injury improves everyday conversations: a multicenter single blind clinical trial. *J Rehabil Med.* 2013;45(7):637-645.
- **31.** Glynn SM, Eth S, Randolph ET, et al. A test of behavioral family therapy to augment exposure for combat-related posttraumatic stress disorder. *J Consult Clin Psychol.* 1999;67(2):243-251.
- **32.** Weine S, Kulauzovic Y, Klebic A, et al. Evaluating a multiple-family group access intervention for refugees with PTSD. *J Marital Fam Ther*. 2008;34(2):149-164.
- **33.** Monson CM, Fredman SJ, Macdonald A, Pukay-Martin ND, Resick PA, Schnurr PP. Effect of cognitive-behavioral couple therapy for PTSD: a randomized controlled trial. *JAMA*. 2012;308(7):700-709.



- **34.** Sautter FJ, Glynn SM, Cretu JB, Senturk D, Vaught AS. Efficacy of structured approach therapy in reducing PTSD in returning veterans: A randomized clinical trial. *Psychol Serv.* 2015;12(3):199-212.
- **35.** Moriarty H, Winter L, Robinson K, et al. A randomized controlled trial to evaluate the veterans' in-home program for military veterans with traumatic brain injury and their families: report on impact for family members. *PM R*. 2016;8(6):495-509.
- **36.** Shnaider P, Pukay-Martin ND, Fredman SJ, Macdonald A, Monson CM. Effects of cognitive-behavioral conjoint therapy for PTSD on partners' psychological functioning. *J Trauma Stress*. 2014;27(2):129-136.
- **37.** Shnaider P, Pukay-Martin ND, Sharma S, et al. A preliminary examination of the effects of pretreatment relationship satisfaction on treatment outcomes in cognitive-behavioral conjoint therapy for PTSD. *Couple Family Psychol.* 2015;4(4):229-238.
- **38.** Martire LM, Schulz R. Caregiving and care-receiving in later life: Recent evidence for health effects and promising intervention approaches. In: Baum A, Revenson T, Singer J, eds. Handbook for Health Psychology. New York: Taylor and Francis. 2012.
- **39.** Glynn SM, Cohen AN, Dixon LB, Niv N. The potential impact of the recovery movement on family interventions for schizophrenia: opportunities and obstacles. *Schizophr Bull.* 2006;32(3):451-463.
- **40.** Griffin JM, Meis L, Greer N, et al. Effectiveness of Family and Caregiver Interventions on Patient Outcomes Among Adults with Cancer or Memory-Related Disorders: A Systematic Review. VA Evidence-based Synthesis Program Reports. 2013. Available at: <u>https://www.hsrd.research.va.gov/publications/esp/caregiver-interventions.cfm</u>. Accessed May 10, 2017.
- 41. Meis L, Griffin J, Greer N, et al. Family Involved Psychosocial Treatments for Adult Mental Health Conditions: A Review of the Evidence. VA Evidence-based Synthesis Program Reports. 2012. Available at: <u>http://www.hsrd.research.va.gov/publications/esp/family-interventions-EXEC.pdf</u>. Accessed March 29, 2017.
- **42.** Yesufu-Udechuku A, Harrison B, Mayo-Wilson E, et al. Interventions to improve the experience of caring for people with severe mental illness: systematic review and meta-analysis. *Br J Psychiatry*. 2015;206(4):268-274.
- **43.** American Psychiatric Association. American Psychiatric Association Practice Guidelines. Acute Stress Disorder and Posttraumatic Stress Disorder (Legacy Collection, 2004). Available at: <u>http://psychiatryonline.org/guidelines</u>. Accessed May 10, 2017.
- 44. National Institute for Health and Care Excellence (NICE). Post-traumatic stress disorder: management. Clinical guideline [CG26]. March 2005. Available at: <u>https://www.nice.org.uk/guidance/cg26</u>. Accessed May 10, 2017.
- **45.** Department of Veterans Affairs. VA/DoD Clinical Practice Guidelines. Management of Post-Traumatic Stress Disorder and Acute Stress Reaction (2010). Available at: <u>https://www.healthquality.va.gov/guidelines/mh/ptsd/index.asp</u>. Accessed May 10, 2017.
- **46.** Glynn SM. Family-centered care to promote successful community reintegration after war: it takes a nation. *Clin Child Fam Psychol Rev.* 2013;16(4):410-414.
- **47.** Makin-Byrd K, Gifford E, McCutcheon S, Glynn S. Family and couples treatment for newly returning veterans. *Prof Psychol Res Pr.* 2011;42(1):47-55.
- **48.** Dixon LB, Glynn SM, Cohen AN, et al. Outcomes of a brief program, REORDER, to promote consumer recovery and family involvement in care. *Psychiatr Serv*. 2014;65(1):116-120.

- **49.** Sherman MD, Fischer E, Bowling UB, Dixon L, Ridener L, Harrison D. A new engagement strategy in a VA-based family psychoeducation program. *Psychiatr Serv.* 2009;60(2):254-257.
- **50.** Sherman MD, Fischer EP, Owen RR, Jr., Lu L, Han X. Multi-family Group Treatment for Veterans with Mood Disorders: A Pilot Study. *Couple Family Psychol.* 2015;4(3):136-149.
- **51.** Sayers SL, Whitted P, Straits-Troster K, Hess T, Fairbank JA. Families at Ease: A national Veteran Health Administration service for family members of veterans to increase veteran engagement in care. Annual Meeting of the Association for Behavioral and Cognitive Therapies. Toronto, Canada 2011. 2011.
- **52.** Breitborde NJ, Moreno FA, Mai-Dixon N, et al. Multifamily group psychoeducation and cognitive remediation for first-episode psychosis: a randomized controlled trial. *BMC Psychiatry*. 2011;11:9.
- **53.** Van Houtven CH, Smith VA, Stechuchak KM, et al. Comprehensive support for family caregivers. *Med Care Res Rev.* 2017.
- **54.** Van Houtven CH, Oddone EZ, Hastings SN, et al. Helping Invested Families Improve Veterans' Experiences Study (HI-FIVES): study design and methodology. *Contemp Clin Trials*. 2014;38(2):260-269.
- 55. Department of Veterans Affairs. Caregiver Support (VA-CARES) Evaluation Initiative. Available at: <u>https://www.queri.research.va.gov/partnered_evaluation/caregiver_support.cfm</u>. Accessed May 10, 2017.
- **56.** Martire LM, Lustig AP, Schulz R, Miller GE, Helgeson VS. Is it beneficial to involve a family member? A meta-analysis of psychosocial interventions for chronic illness. *Health Psychol.* 2004;23(6):599-611.
- **57.** Martire LM, Schulz R, Helgeson VS, Small BJ, Saghafi EM. Review and meta-analysis of couple-oriented interventions for chronic illness. *Ann Behav Med.* 2010;40(3):325-342.
- **58.** Zubin J, Spring B. Vulnerability--a new view of schizophrenia. *J Abnorm Psychol.* 1977;86(2):103-126.
- **59.** Berliner E, Springs S, Adam G. Augmenting Systematic Reviews with Information from clinicaltrials.gov. Accepted for presentation Eighth International Congress on Peer Review and Scientific Publication September 10-12, 2017, in Chicago, Illinois.
- **60.** Togher L, Power E, Rietdijk R, McDonald S, Tate R. An exploration of participant experience of a communication training program for people with traumatic brain injury and their communication partners. *Disabil Rehabil*. 2012;34(18):1562-1574.
- **61.** Togher L, McDonald S, Tate R, Rietdijk R, Power E. The effectiveness of social communication partner training for adults with severe chronic TBI and their families using a measure of perceived communication ability. *NeuroRehabilitation*. 2016;38(3):243-255.
- **62.** Sim P, Power E, Togher L. Describing conversations between individuals with traumatic brain injury (TBI) and communication partners following communication partner training: Using exchange structure analysis. *Brain Inj.* 2013;27(6):717-742.
- **63.** Weine S, Knafl K, Feetham S, et al. A Mixed Methods Study of Refugee Families Engaging in Multiple-Family Groups. *Family Relations*. 2005;54(4):558-568.

APPENDIX A. SEARCH STRATEGIES

PubMed: 12/19/2016

Set	Terms	Results
#1	"Combat Disorders"[Mesh] OR "Stress Disorders, Post-Traumatic"[Mesh] OR	268,090
	"Post Traumatic Stress Disorder"[tiab] OR "Post Traumatic Stress Disorders"[tiab]	
	OR "Posttraumatic Stress Disorder"[tiab] OR "Posttraumatic Stress	
	Disorders"[tiab] OR "PTSD"[tiab] OR "Post Traumatic Neuroses"[tiab] OR	
	"Posttraumatic Neuroses"[tiab] OR "Psychotic Disorders"[Mesh] OR "Psychotic	
	Disorder"[tiab] OR "Psychosis"[tiab] OR "Psychoses"[tiab] OR "Schizoaffective	
	Disorder"[tiab] OR "Schizoaffective Disorders"[tiab] OR "Schizophreniform	
	Disorders"[tiab] OR "Schizophreniform Disorder"[tiab] OR "Craniocerebral	
	Trauma"[Mesh] OR "traumatic brain"[tiab] OR "brain trauma"[tiab] OR TBI[tiab]	
	OR "intracranial injury"[tiab] OR "intracranial injuries"[tiab] OR "traumatic	
	encephalopathy"[tiab] OR "posttraumatic encephalopathy"[tiab] OR "post	
	traumatic encephalopathy"[tiab] OR "cerebral trauma"[tiab] OR ("blast-	
	induced"[tiab] AND brain[tiab]) OR "Multiple Trauma"[Mesh] OR "multiple	
	trauma"[tiab] OR "multiple traumas"[tiab] OR "multiple wound"[tiab] OR "multiple	
	wounds [[tiab] OR "multiple injury"[tiab] OR "multiple injuries"[tiab] OR	
	Polytrauma[tiab] OR "Poly trauma"[tiab] OR Polytraumas[tiab] OR "Poly	
	traumas"[tiab] OR Polytraumatised[tiab] OR "Poly traumatized"[tiab] OR	
	"Polytraumatic"[tiab] OR "Poly traumatic"[tiab] OR "serious mental illness"[tiab]	
	OR (("Veterans Health"[Mesh] OR "Veterans"[Mesh] OR veterans[tiab] OR	
	veteran[tiab] OR "Disabled Persons"[Mesh] OR "Trauma and Stressor Related	
	Disorders"[Mesh]) AND ("Cognition Disorders"[Mesh] OR "Intellectual	
	Disability"[Mesh] OR "cognition disorder"[tiab] OR "cognition disorders"[tiab] OR	
	"Cognitive impairment"[tiab] OR "cognitively impaired"[tiab] OR "Functional	
	impairment"[tiab] OR "functionally impaired"[tiab]))	
#2	("Home Nursing"[Mesh] OR "home nursing"[tiab] OR "home-based"[tiab] OR	208,176
	"Nonprofessional Home Care"[tiab] OR "Non-Professional Home Care"[tiab] OR	
	"informal care"[tiab] OR "informal caregiver"[tiab] OR "informal caregivers"[tiab]	
	OR "informal carer"[tiab] OR "informal carers"[tiab] OR "informal caregiving"[tiab]	
	OR "informal caretaker"[tiab] OR "informal caretakers"[tiab] OR "informal social	
	support"[tiab] OR "family-inclusive"[tiab]) OR (("Patient Care"[Mesh] OR	
	"Caregivers"[Mesh] OR caregiver[tiab] OR caregivers[tiab] OR carer[tiab] OR	
	carers[tiab] OR caregiving[tiab] OR "care giving"[tiab]) AND ("custodial"[tiab] OR	
	"domiciliary"[tiab] OR "respite"[tiab] OR "home"[tiab] OR "Community	
	Dwelling"[tiab] OR "Social Environment"[Mesh:NoExp] OR "Social	
	Support"[Mesh] OR "Psychosocial Support"[tiab])) OR (("Patient Care"[Mesh] OR	
	"Caregivers"[Mesh] OR caregiver[tiab] OR caregivers[tiab] OR carer[tiab] OR	
	carers[tiab] OR caregiving[tiab] OR "care giving"[tiab]) AND ("Family"[Mesh] OR	
	family[tiab] OR families[tiab] OR relatives[tiab] OR stepfamily[tiab] OR	
	stepfamilies[tiab] OR kinship[tiab] OR friend[tiab] OR "Marriage"[Mesh] OR	
	marriage[tiab] OR married[tiab] OR wedded[tiab] OR "spouses"[Mesh] OR	
	spouse[tiab] OR spouses[tiab] OR spousal[tiab] OR wife[tiab] OR wives[tiab] OR	
	husband[tiab] OR husbands[tiab] OR girlfriend[tiab] OR boyfriend[tiab] OR	
	"domestic partner"[tiab] OR "domestic partners"[tiab] OR "domestic	
	partnership"[tiab] OR "domestic partnerships"[tiab] OR "interpersonal	
	relations"[MeSH Terms] OR "interpersonal relations"[tiab] OR "intimate	
	partner"[tiab] OR "intimate partners"[tiab] OR "intimate partnership"[tiab] OR	
	"intimate partnerships" [tiab] OR "intimate relationship" [tiab] OR cohabitate [tiab]	
	OR cohabitant[tiab] OR cohabitants[tiab] OR parent[tiab] OR parents[tiab] OR	
	parental[tiab] OR stepparent[tiab] OR stepparents[tiab] OR mother[tiab] OR	
	mothers[tiab] OR moms[tiab] OR Father[tiab] OR fathers[tiab] OR dads[tiab] OR	
	stepfather[tiab] OR stepfathers[tiab] OR son[tiab] OR sons[tiab] OR stepson[tiab]	



₩ 4

Set	Terms	Results
	OR stepsons[tiab] OR child[tiab] OR children[tiab] OR daughter[tiab] OR	
	daughters[tiab] OR stepdaughter[tiab] OR stepdaughters[tiab] OR uncle[tiab] OR	
	uncles[tiab] OR aunt[tiab] OR aunts[tiab] OR sibling[tiab] OR siblings[tiab] OR	
	sister[tiab] OR sisters[tiab] OR stepsister[tiab] OR stepsisters[tiab] OR	
	brother[tiab] OR brothers[tiab] OR stepbrother[tiab] OR stepbrothers[tiab] OR	
	cousin[tiab] OR cousins[tiab] OR grandparent[tiab] OR grandparents[tiab] OR	
	grandmother[tiab] OR grandmothers[tiab] OR grandfather[tiab] OR	
	grandfathers[tiab]))	
#3	#1 AND #2	6,573
#4	#3 NOT (("Adolescent"[Mesh] OR "Child"[Mesh] OR "Infant"[Mesh]) NOT "Adult"[Mesh]) AND English[lang]	4,257
#5	(systematic[sb] OR "Systematic Review"[tiab] OR "Umbrella Review"[tiab] OR "meta-analysis"[tiab] OR "meta-analyses"[tiab] OR "meta-synthesis"[tiab] OR "meta-syntheses"[tiab] OR "randomized controlled trial"[ptyp] OR "controlled clinical trial"[ptyp] OR randomized[tiab] OR randomised[tiab] OR randomization[tiab] OR randomisation[tiab] OR placebo[tiab] OR randomly[tiab] OR trial[tiab] OR groups[tiab] OR "Comparative Study"[ptyp] OR "Controlled Clinical Trial"[ptyp] OR nonrandom[tiab] OR "non-random"[tiab] OR nonrandomized[tiab] OR "non-randomized"[tiab] OR nonrandomised[tiab] OR "non-randomised"[tiab] OR quasi-experiment*[tiab] OR quasiexperiment*[tiab] OR quasirandom*[tiab] OR (controlled[tiab] AND (trial[tiab] OR study[tiab])) OR "pre- post"[tiab] OR (controlled[tiab] AND (trial[tiab] OR study[tiab])) OR "pre- post"[tiab] OR one[tiab] OR two[tiab] OR three[tiab] OR four[tiab] OR (multiple[tiab] OR one[tiab] OR two[tiab] OR three[tiab] OR four[tiab] OR month[tiab] OR seven[tiab] OR eight[tiab] OR nine[tiab] OR ten[tiab] OR weekly[tiab] OR monthly[tiab] OR day[tiab] OR daily[tiab] OR week[tiab] OR (before[tiab] AND during[tiab])) NOT (Editorial[ptyp] OR Letter[ptyp] OR Case	3,291,302
#6	Reports[ptyp] OR Comment[ptyp]) NOT (animals[mh] NOT humans[mh]) #4 AND #5	1,325
πv		1,525

CINAHL: 12/19/2016

Set	Terms	Results
S1	(MH "Stress Disorders, Post-Traumatic+") OR "combat disorders" OR "Post Traumatic Stress Disorder" OR "Post Traumatic Stress Disorders" OR "Posttraumatic Stress Disorder" OR "Posttraumatic Stress Disorders" OR "PTSD" OR "Post Traumatic Neuroses" OR "Posttraumatic Neuroses" OR (MH "Psychotic Disorders+") OR "Psychotic Disorder" OR "Psychosis" OR "Psychoses" OR "Schizoaffective Disorder" OR "Schizoaffective Disorders" OR "Schizophreniform Disorders" OR "Schizophreniform Disorder" OR (MH "Head Injuries+") OR "traumatic brain" OR "brain trauma" OR TBI OR "intracranial injury" OR "intracranial injuries" OR "traumatic encephalopathy" OR "posttraumatic encephalopathy" OR "post traumatic encephalopathy" OR "cerebral trauma" OR ("blast–induced" AND brain) OR (MH "Multiple Trauma+") OR "multiple trauma" OR "multiple traumas" OR "multiple wound" OR "multiple wounds" OR "multiple injury" OR "multiple injuries" OR Polytrauma OR "Poly trauma" OR "Poly traumas" OR Polytraumatice OR "Poly traumatized" OR "Polytraumatic" OR "Poly traumatic" OR "serious mental illness" OR (((MH "Veterans+") OR veterans OR veteran OR (MH "Disabled+")) AND ((MH "Adjustment Disorders+") OR (MH "Cognition Disorders+") OR (MH "Intellectual Disability+") OR "cognition disorder" OR "Functional impairment" OR "functionally impaired"))	145,641

₩ 4

Set	Terms	Results
S2	(MH "Home Nursing+") OR "home nursing" OR "home-based" OR	223,352
S2	"Nonprofessional Home Care" OR "Non-Professional Home Care" OR "informal caree" OR "informal caregiver" OR "informal caregivers" OR "informal carer" OR "informal carers" OR "informal caregivers" OR "informal carers" OR "informal cares" OR "informal caregivers" OR "informal caretakers" OR "informal social support" OR "family-inclusive" OR (((MH "Patient Care+") OR (MH "Caregivers+") OR caregiver OR caregivers OR carer OR carers OR caregiving OR "care giving") AND (custodial OR domiciliary OR respite OR home OR "Community Dwelling" OR (MH "Social Environment+") OR (MH "Support, Pyschosocial+") OR "Psychosocial Support")) OR (((MH "Patient Care+") OR (MH "Caregivers+") OR caregiver OR caregivers OR carer OR carers OR caregiving OR "care giving") AND ((MH "Family+") OR family OR families OR relatives OR stepfamily OR stepfamilies OR kinship OR friend OR (MH "Marriage+") OR marriage OR married OR wedded OR (MH "Spouses+") OR spouse OR spouses OR spousal OR wife OR wives OR husband OR husbands OR girlfriend OR boyfriend OR "domestic partner" OR "domestic partners" OR "intimate partners OR "intimate partners" OR "intimate partners" OR "intimate partners OR stepsonal relations OR cohabitant OR cohabitant OR cohabitant OR parent OR parent OR stepson OR stepsons OR child OR children OR adughter OR daughters OR stepfanger OR stepson OR stepson OR stepsons OR child OR children OR daughter OR daughters OR stepfanger OR stepsister	223,352
	OR brothers OR stepbrother OR stepbrothers OR cousin OR cousins OR	
	grandparent OR grandparents OR grandmother OR grandmothers OR	
	grandfather OR grandfathers))	
S3	S1 AND S2	14,233
S4	((MH "Randomized Controlled Trials+") OR (MH "Systematic Review+") OR (MH "Meta Analysis+")) OR TI ("randomized controlled trial" OR "controlled clinical trial" OR "randomized" OR "randomized" OR "randomised" OR "randomised" OR "randomised" OR "randomised" OR "non-random" OR "non-random" OR "non-random" OR "non-random OR "non-randomized" OR "non-randomized" OR "non-randomised" OR quasi-experiment* OR quasi-control* OR quasi-control* OR (controlled AND (trial OR study)) OR "pre-post" OR "posttest" OR "post-test" OR "pretest" OR "pre-test" OR ("time series" AND "interrupt") OR (("time points") AND (multiple OR one OR two OR three OR four OR five OR six OR seven OR eight OR nine OR ten OR month OR monthly OR daily OR week OR weekly OR hour OR hourly)) OR (before AND after) OR (before AND during) OR "systematic review" OR "Umbrella Review" OR "randomized" OR "review" OR "meta-analysis" OR "meta-analyses" OR "meta-synthesis" OR "neta-syntheses") OR AB ("randomized controlled trial" OR "controlled clinical trial" OR "randomized" OR "non-randomized" OR "non-randomized" OR "non-randomised" OR "non-randomized" OR "non	513,457



Set	Terms	Results
S5	S4 NOT PT (Abstract OR Book OR Book Chapter OR Book Review OR Case Study OR Commentary OR Doctoral Dissertation OR Editorial OR Letter OR Masters Thesis OR Pamphlet OR Pamphlet Chapter OR Poetry) NOT TI (Editorial OR Letter OR "Case Report" OR Comment)	484,282
S6	S3 AND S5	2,138
S7	S6 Limiters - Language: English; Age Groups: All Adult	1,367

PsycINFO: 12/19/2016

Set	Terms	Results
S1	(DE "Post-Traumatic Stress") OR "combat disorders" OR "Post Traumatic Stress Disorder" OR "Post Traumatic Stress Disorders" OR "Posttraumatic Stress Disorder" OR "Posttraumatic Stress Disorders" OR "PTSD" OR "Post Traumatic Neuroses" OR "Posttraumatic Neuroses" OR (DE "Psychosis") OR (DE "Reactive Psychosis") OR "Psychotic Disorder" OR "Psychosis" OR "Psychoses" OR "Schizoaffective Disorder" OR "Schizoaffective Disorders" OR "Schizophreniform Disorders" OR "Schizophreniform Disorder" OR (DE "Brain Damage") OR (DE "Periventricular Leukomalacia") OR (DE "Traumatic Brain Injury") OR (DE "Brain Concussion") OR (DE "Head Injuries") OR "traumatic brain" OR "brain trauma" OR TBI OR "intracranial injury" OR "intracranial injuries" OR "traumatic encephalopathy" OR "posttraumatic encephalopathy" OR "post traumatic encephalopathy" OR "cerebral trauma" OR ("blastinduced" AND brain) OR "multiple trauma" OR "multiple traumas" OR Polytrauma OR "Poly traumatized" OR "Polytraumatic OR "Polytrauma OR "Poly traumatized" OR "Polytraumatic OR "Polytraumatised OR "Poly traumatized" OR "Polytraumatic OR "Poly traumatic" OR "Serious mental illness" OR (((DE "Military Veterans") OR (DE "Traumatic Neurosis") OR (DE "Adjustment Disorders") OR (DE "Mathematical Ability") OR (DE "Cognitive Impairment") OR (DE "Intellectual Development Disorder") OR (DE "Cognitive Ability") OR (DE "Brain Training") OR (DE "Verbal Ability") OR (DE "Cognitive Impairment") OR "Spatial Ability") OR (DE "Verbal Ability") OR (DE "Cognitive Impairment") OR "Cognitive impairment" OR "cognitive Dysfunction" OR "Functional impairment" OR "Cognitive impairment" OR "cognitive Dysfunction" OR "Functional impairment" OR	139,229
S2	((DE "Home Care") OR "home nursing" OR "home-based" OR "Nonprofessional Home Care" OR "Non-Professional Home Care" OR "informal care" OR "informal caregiver" OR "informal caregivers" OR "informal carer" OR "informal carers" OR "informal caregiving" OR "informal caretaker" OR "informal caretakers" OR "informal social support" OR "family-inclusive")) OR (((DE "Caregivers") OR (DE "Caring Behaviors") OR caregiver OR caregivers OR carer OR carers OR caregiving OR "care giving") AND ("custodial" OR "domiciliary" OR "respite" OR "home" OR "Community Dwelling" OR (DE "Social Environments") OR (DE "Social Support") OR "Psychosocial Support")) OR (((DE "Caregivers") OR (DE "Caring Behaviors") OR caregiver OR caregivers OR carer OR carers OR caregiving OR "care giving") AND ((DE "Family") OR family OR families OR relatives OR stepfamily OR stepfamilies OR kinship OR friend OR (DE "Marriage") OR marriage OR married OR wedded OR (DE "Spouses") OR spouse OR spouses OR spousal OR wife OR wives OR husband OR husbands OR girlfriend OR boyfriend OR "domestic partner" OR "domestic partners" OR "domestic partnership" OR "domestic partner" OR "domestic partners" OR "domestic partnership" OR "domestic partnerships" OR (DE "Interpersonal Relationships") OR "interpersonal relations" OR "intimate partner" OR "intimate partners" OR "intimate partnership" OR "intimate partners" OR mother OR parents OR parental OR stepparent OR stepparents OR mother OR mothers OR moms OR Father OR fathers OR dads OR stepfather OR stepfathers OR son OR	52,755



₩ 4

Set	Terms	Results
	sons OR stepson OR stepsons OR child OR children OR daughter OR daughters	
	OR stepdaughter OR stepdaughters OR uncle OR uncles OR aunt OR aunts OR	
	sibling OR siblings OR sister OR sisters OR stepsister OR stepsisters OR brother	
	OR brothers OR stepbrother OR stepbrothers OR cousin OR cousins OR	
	grandparent OR grandparents OR grandmother OR grandmothers OR	
	grandfather OR grandfathers))	
S3	S1 AND S2	2,082
S4	S3 Limiters - Language: English; Age Groups: Adulthood (18 yrs & older)	1,248
54 S5 S5	TI ("randomized controlled trial" OR "controlled clinical trial" OR "randomized" OR "randomization" OR "randomised" OR "randomisation" OR "randomly" OR "trial" OR "groups" OR "comparative study" OR "nonrandom" OR "non-random" OR "nonrandomized" OR "non-randomized" OR "nonrandomised" OR "non- randomised" OR quasi-experiment* OR quasiexperiment* OR quasirandom* OR quasi-random* OR quasi-control* OR quasicontrol* OR (controlled AND (trial OR study)) OR "pre-post" OR "posttest" OR "post-test" OR "pretest" OR "pre-test" OR ("time series" AND "interrupt") OR (("time points") AND (multiple OR one OR two OR three OR four OR five OR six OR seven OR eight OR nine OR ten OR month OR monthly OR day OR daily OR week OR weekly OR hour OR hourly)) OR (before AND after) OR (before AND during) OR "systematic review" OR "Umbrella Review" OR "meta-analysis" OR "meta-analyses" OR "meta-synthesis" OR "meta-syntheses") OR AB ("randomized controlled trial" OR "controlled clinical trial" OR "randomized" OR "randomized" OR "randomised" OR "randomisation" OR "non-random" OR "non-randomized" OR "nonrandom oR "non-random" OR "nonrandomized" OR "non- quasiexperiment* OR quasirandom* OR quasi-control* OR quasiexperiment* OR quasirandom* OR quasi-control* OR quasiexperiment* OR "pre-test" OR ("time series" AND "interrupt") OR (("time points") AND (multiple OR one OR two OR three OR four OR five OR six OR seven OR eight OR nine OR ten OR month OR monthly OR day OR daily OR week OR weekly OR hour OR hourly)) OR (before AND after) OR (before AND during) OR "systematic review" OR "Umbrella Review" OR "meta-analysis" OR "meta-analyses" OR "neta-synthesis" OR "meta-analysis" OR "meta-analyses" OR hour OR hourly)) OR (before AND after) OR (before AND during) OR "systematic review" OR "Umbrella Review" OR "meta-analysis" OR "meta-analyses" OR "meta-synthesis" OR "meta-analysis" OR "meta-analyses" OR "meta-synthesis" OR "meta-syntheses") S5 NOT PT (Abstract OR Book OR Book Chapter OR Book Review OR Case Study OR Commentary OR Doctoral Dissertati	668,325
	Study OR Commentary OR Doctoral Dissertation OR Editorial OR Letter OR Masters Thesis OR Pamphlet OR Pamphlet Chapter OR Poetry) NOT TI (Editorial OR Letter OR "Case Report" OR Comment)	
S7	S3 AND S6	349

APPENDIX B. INTERVENTION TABLES

This appendix contains an Interventions Components Table and an Interventions Details Table. For full study citations, please refer to the report's main reference list.

Intervention Components Table

Study	Brief Description	Illness education	Financial Assistance	Therapeutic Aspect	Social Support	Skills Training	"Other" Component	Outcome timing
Traumatic brain ir	njury							
Acorn, 1995 ²²	Illness education & emotional support: Three 10-hour group sessions covering 10 modules	х	_	_	Х	_	_	End of treatment , 1 month, and 2 months post- treatment
Bell, 2005 ²³	Illness education & resource access: 7 telephone sessions over 9 months using motivational interviewing for problem-solving	x	_	_	_	_	Helped access resources (<i>ie</i> , mailed materials or made referrals as appropriate)	1 year post- hospitalization
Hanks, 2012 ²⁴	Illness education, social support, & resource access: 17 sessions where mentor and mentee met and/or talked via phone, tapering from weekly to monthly over 1 year	х	_	_	Х	_	Discussions around post-TBI issues and help to access community resources	End of treatment (12 months)
Kreutzer, 2015 ²⁹	Illness education, skills training, & homework: 5 sessions over 10 weeks designed to enhance family functioning	х	_	_	_	x	Homework; worksheets to complete between sessions	End of treatment (10 weeks) and 22 weeks

Impact of Family Caregiving

Evidence-based Synthesis Program

Study	Brief Description	Illness education	Financial Assistance	Therapeutic Aspect	Social Support	Skills Training	"Other" Component	Outcome timing
Powell, 2016 ²⁵	Illness education & skills training: 1-on-1 phone calls with patient and/or family to teach problem- solving on 12 topics related to TBI	x	_	_	_	х	_	6 months
Rivera, 2008 ²⁶	Therapeutic aspects & skills training: provided to caregivers in 4 in-home sessions and 8 phone calls over 1 year	-	_	х	_	х	_	16, 32, and 52 weeks
Sinnakaruppan, 2005 ²⁷	Illness education, skills training, & handouts: Eight 2.5-hour, in-person sessions, conducted in separate groups for care givers and recipients	х	_	_	_	х	Handouts to complement the training sessions	End of treatment and 3 months
Togher, 2013 ³⁰ (Companion articles: Togher, 2012 ⁶⁰ ; Togher, 2016 ⁶¹ ; Sim, 2013 ⁶²)	Illness education, therapeutic aspect, & skills training: 10 weeks of both group and individual sessions for either care recipients alone or with their communication partners	Х	_	Xa	_	х	_	End of treatment (10 weeks) and 6 months
Winter, 2016 ²⁸ Moriarty, 2016 ³⁵	Illness education, skill training, & resource access: 6 in-home visits and 2 phone calls with family member over 4 months targeting family function, environment	Х	_	_	_	Х	Help with access to community and other resources	4 months

Impact of Family Caregiving

Evidence-based Synthesis Program

Study	Brief Description	Illness education	Financial Assistance	Therapeutic Aspect	Social Support	Skills Training	"Other" Component	Outcome timing
Posttraumatic stre	ss disorder							
Glynn, 1999 ³¹	Illness education: 16 sessions testing a family- based skills-building program to augment 18 exposure treatments for veterans with PTSD	х	_	_	-	_		End of treatment and 6 month
Monson, 2012 ³³ (Companion articles: Shnaider, 2014 ³⁶ ; Shnaider, 2015 ³⁷)	Illness education, therapeutic aspect, & skills training: delivered in a couples therapy format; consists of 15 sessions organized into 3 phases with in- and out-of-session exercises	х	-	Х	-	x	-	Mid-treatment (4 weeks) and end of treatment (12 weeks)
Sautter, 2015 ³⁴	Illness education, therapeutic aspect, & skills training: 12 weekly, in-person, conjoint sessions, and exposure treatments for Veterans with PTSD and their cohabiting partners	х	_	Х	_	x	_	3, 6, 9, 12 weeks, and 12 week follow-up (24 weeks)
Weine, 2008 ³²	Illness education, therapeutic aspect, social support, skills training, & resource access: 9 multifamily group sessions over 16 weeks	Х	_	Х	х	x	Help with access to mental health resources	End of treatment, 6, 12, and 18 months
Totals		12 (92%)	0	5 (38%)	3 (23%)	9 (69%)	7 (54%)	

^a This study did not employ a therapist or name the intervention as a type of therapy per se, but the description of the communication strategies contained aspects of the therapeutic process.

Abbreviations: CBT=cognitive behavioral therapy; PTSD=posttraumatic stress disorder; TBI=traumatic brain injury

Impact of Family Caregiving

Intervention Details Table

Study	Planned frequency and duration	Number of sessions delivered	Discipline(s) providing service	Intervention Delivery Type	Intervention Delivery Mode	Target
Traumatic brain injury	/					
Acorn,1995 ²²	3 weekend sessions, 10 hours each weekend	NR	Nurse	Group	In person	Caregiver only
Bell, 2005 ²³	7 phone calls at 2, 4 weeks, and 2, 3, 5, 7, and 9 months post-discharge lasting 30-45 minutes	Recipients Median: 4 calls (IQR: 2 to 6) lasting 34 min (IQR: 20 to 55) <u>Caregivers</u> Median: 4.5 calls (IQR:2 to 6) lasting 30 min (IQR: 15 to 55)	"Research care manager"—no training in brain injury or advanced degree	One-on-one	Phone, written	Caregiver and care recipient
Hanks, 2012 ²⁴	17 sessions tapering from 1 per week to 1 per month; duration was not planned	5.4 (4.0); mostly by phone; duration ranged 5 min to >1 hour	Peer mentor (hired as contingent employee)	One-on-one	In person, phone, web	Care recipient
Kreutzer, 2015 ²⁹	Five 2-hour sessions within 10- week period	NR	Psychologist	One-on-one	In person	Care recipient
Powell, 2016 ²⁵	8-10 calls, once every 2 weeks for 5 weeks	7-10 calls (n=41); 1- 6 calls (n=30); no calls (n=6)	Social worker	One-on-one	Phone, written	Care recipient
Rivera, 2008 ²⁶	12 sessions: 4 in- person, 8 via phone	NR	PhD in administration and relevant volunteer experience, but never employed as a counselor	One-on-one	In person, phone	Care recipient

Study	Planned frequency and duration	Number of sessions delivered	Discipline(s) providing service	Intervention Delivery Type	Intervention Delivery Mode	Target
Sinnakaruppan, 2005 ²⁷	8 sessions (4 for caregivers, 4 for recipients) [duration NR]	NR	Psychologist	Group	In person, written	Caregiver and care recipient
Togher, 2013 ³⁰ (Companion articles: Togher, 2012 ⁶⁰ ; Togher, 2016 ⁶¹ ; Sim, 2013 ⁶²)	2.5-hour group session and 45-60 minute individual session every week for 10 weeks	8 sessions; had to attend 80% for data to be analyzed	Speech pathologists	Group and one-on- one	In person	Caregiver and care recipient
Winter, 2016 ²⁸ Moriarty, 2016 ³⁵	6 home visits lasting 1-2 hours each; 2 phone calls	Mean 4.67 visits (no SD given)	Occupational therapist	One-on-one	In person, phone	Caregiver and care recipient
Posttraumatic stress d	isorder					
Glynn, 1999 ³¹	18 sessions of twice-weekly direct therapeutic exposure followed by 16 sessions of behavioral family therapy; frequency decreasing to monthly over 6 months	17.6 (SD 3.3) for direct therapeutic exposure; 15.6 (SD 2.2) for behavioral family therapy; duration not given	Psychologist	One-on-one	In person	Caregiver and care recipient
Monson, 2012 ³³ (Companion articles: Shnaider, 2014 ³⁶ ; Shnaider, 2015 ³⁷)	15 sessions over 16 weeks starting thrice weekly for phases 1 & 2; weekly for phase 3; duration of each session NR	NR	Psychologist or doctoral level psychology student	One-on-one	In person	Caregiver and care recipient
Sautter, 2015 ³⁴	12 sessions of weekly conjoint therapy and education; 3 additional weekly sessions if needed	Mean 10.31 (no SD given)	Doctoral-level clinicians and master's level social workers	One-on-one	In person	Caregiver and care recipient

Study	Planned frequency and duration	Number of sessions delivered	Discipline(s) providing service	Intervention Delivery Type	Intervention Delivery Mode	Target
Weine, 2008 ³² (Companion article: Weine, 2005 ⁶³)	9 sessions over 16 weeks	given); 83% of "engaged" families	Bosnian refugee with experience doing group work (teacher, nurse, <i>etc</i>)	Group	In person	Caregiver and care recipient

Abbreviations: CBT=cognitive behavioral therapy; IQR=interquartile range; NR=not reported; PTSD=posttraumatic stress disorder; SD=standard deviation; TBI=traumatic brain injury

KK

Impact of Family Caregiving

APPENDIX C. OUTCOME MEASURES TABLE

This table includes the most commonly used measures to assess the outcomes of interest in our systematic review. It is not a complete listing of all outcomes assessed in these studies. For full study citations, please refer to the report's main reference list.

Outcome Measures Used in Eligible Studies

Domain	Measure	Description	Scoring Range
Caregiver burden	Bakas Caregiving Outcomes Scale ²⁵	15-item, 7-point scale measures change in social function, emotional well-being, and physical health related to caregiving	Range 15-105, higher is better changes in outcomes
Caregiver burden	Modified Caregiver Appraisal scale ³⁵	28-item, 5-point scale, measures positive and negative perception of the caregiver role	Range 28-140; higher is more positive feelings toward caregiving role
Caregiver burden	Zarit Burden Scale ^{26,29}	22-item, 5-point scale, measures personal strain and role strain	Range 0-88, higher is worse outcome
Family function	Dyadic Adjustment Scale ^{31,33,34}	32-item, 5-point scale, self-report measure of relationship satisfaction	Range 0-160; ≥98 is criteria for relationship satisfaction
Family function	Experiences in Close Relationship-Revised Scale ³⁴	36-item, 7-point scale, measuring insecurity/security about availability and attunement of partners, and the extent that people are uncomfortable being close to others	Range 36-252, higher is greater severity 18 items measure attachment-related anxiety; 18 items measure attachment- related avoidance
Family function	Family Assessment Device ²⁴	60-item, 4-point scale measures structural, organizational, and transactional characteristics of families	Range 60-240; higher is worse functioning
Functional status	Community Integration measure (CIM) ²⁴	10-item, 5-point scale, client-centered survey of perceived connections of individuals with TBI and the community in 4 dimensions (general assimilation, support, occupation, and independent living)	Range 10 to 50; higher is higher integration
Functional status	Community Reintegration Scale (CRIS) ²⁸	Questionnaire to identify and prevent community reintegration problems for Veterans. It consists of 147 items across 3 subscales: Extent of Participation, Perceived Limitations in Participation, and Participation Satisfaction.	Range NR; this study used 15 items from the Extent of Participation study scored either 1-6, 1-3, or 0-3

K

Domain	Measure	Description	Scoring Range
Functional status	Functional Independence Measure (FIM) ²⁷	18-item, 5-point scale measures disabilities in performing basic life activities and the need for assistance and the burden of care as perceived by the carer	Range 13-91 for first 13 items (motor function); range 5-35 for last 5 items (cognitive function); higher is better on both subscales
Functional status	Patient Competency Rating Scale (PCRS) ²⁸	30-item, 5-point scale to evaluate self-awareness and degree of difficulty performing a variety of tasks following TBI	Range 30-150; higher is better function in both patient and caregiver form
Psychological symptoms	Beck Depression Inventory-	21-item, 4-point scale (0-3) self-report measuring depression symptoms in past week	0-63, higher score is worsening symptoms
Psychological symptoms	Center for Epidemiological Studies Depression Scale (CESD) ^{32,33}	20-item, 4-point scale (0-3), self-report of depressive symptoms over the past week	0-60, higher score is worsening symptoms
Psychological symptoms	BSI ²⁴	53-item, 5-point scale (0-4), self-report for participants to rate the extent to which they have been bothered in the past week by various symptoms	Range 0-212 but reported as T score, higher score is worsening symptoms
Psychological symptoms	General Well Being Scale ²²	22-item, 5-point scale that measures perceived well-being on 6 dimensions, anxiety, depressed mood, positive well- being, self-control, general health, and well-being	Range (original) 0-110, (revised) 22-132; higher is better well-being
Psychological symptoms	Hospital Anxiety and Depression Scale (HADS) ²⁷	14-item, 4-point scale, measuring self-reported anxiety and depressive symptoms over the past week	Range 0-42, higher scores worse
Psychological symptoms	State-Trait Anger Expression Inventory ³³	10-item, 4-point scale, trait subscale measures how often angry feelings are experienced over time	Range 10-40, higher is greater severity
		18-item, 5-point scale, anger expression (state) subscale assesses the intensity of anger as an emotional state at a particular time	Range 0-72, higher is greater severity
Psychological symptoms	State-Trait Anxiety Inventory ³³	 20-item, 4-point scale (1-4) measures state (in the moment) anxiety; 20-item, 4-point scale (1-4) measures trait (over time) anxiety; 2 scales reported separately 	Range 20-80; higher is greater severity Range 20-80; higher is greater severity
PTSD symptoms	Clinician-Administered PTSD Scale ³¹⁻³⁴	Semi-structured interview measuring DSM*-based PTSD symptoms	Range 0-136, higher is greater severity; 10 points indicates a clinically significant change

K

Domain	Measure	Description	Scoring Range
PTSD symptoms	Impact of Events Scale ³¹	15-item, 6-point scale (0-5), self-reports measuring re- experiencing and avoidance-numbing dimensions of PTSD	Range 0-75, higher is greater severity
PTSD symptoms	Mississippi Scale for Combat- Related PTSD ³¹	35-item, 5-point scale (1-5) self-reports measuring PTSD symptoms	Range 35-175, higher is greater severity
PTSD symptoms	PTSD Checklist ^{33,34}	17-item, 9-point scale (0-8) self-reports measuring PTSD symptoms (civilian and military versions)	Range 0-136, higher is greater severity; 10 points indicates a clinically significant change
PTSD symptoms	PTSD Symptom Scale ³²	22-item, 5-point scale (0-4) self-reports measuring PTSD symptoms (2-item measure symptom onset and duration)	Range 0-88, higher is greater severity
Quality of life	Life Satisfaction Survey ²⁵	17-item measures quality of life as perceived by the patient	Total score range 0-100, higher is better satisfaction
Quality of life	Short Form-36 (SF-36) ²³	36-item, 5-point scale, self-report on 8 dimensions	Range 0-100, reported as subscales; higher is better
Quality of life	Perceived Quality of Life (PQOL) ²³	19-item, 11-point response scale plus single global item on happiness, evaluates satisfaction with areas of functional status	Range 0-190; higher is more satisfied
Quality of life	Satisfaction with Life Scale (SWLS) ²⁶	5-item, 7-point scale that measures global cognitive judgement of one's life satisfaction	Range 1-35, higher is better quality of life
Quality of life	Social Adjustment Scale-Self report ³¹	54 items measure health status across 6 dimensions: work; social and leisure; relations with extended family; marital role; parental role; membership in family unit	Range is NR as each subscale is scored separately
TBI symptoms	Behavioral Assessment Dysexecutive Syndrome scale (BADS) ²⁷	6 subscales; measures everyday problems associated with dysexecutive syndrome (in planning, organization, problem solving, attention, <i>etc</i>)	Range 0-24; higher is better
TBI symptoms	Measure of Participation in Conversation (MPC) ³⁰	2 subscales, 9-point scale (measured on 0.5 between 0 and 4), measures patient's ability to participate in the interactional and transactional elements of conversation	Range 0-4 (by half-point increments), higher is better participation in conversation
TBI symptoms	Rivermead Behavioral Memory Test-profile ²⁷	Measures aspect of visual, verbal, recall, recognition, immediate and delayed everyday memory	Information on scoring NR

APPENDIX D. PEER REVIEW COMMENTS/AUTHOR RESPONSES

Comment #	Reviewer #	Comment	Response					
Are the obje	re the objectives, scope, and methods for this review clearly described?							
1	1	Yes	Thank you; no response needed					
2	2	Yes	Thank you; no response needed					
3	3	Yes	Thank you; no response needed					
4	4	Yes	Thank you; no response needed					
5	5	Yes	Thank you; no response needed					
6	6	Yes	Thank you; no response needed					
7	7	Yes	Thank you; no response needed					
Is there any	Is there any indication of bias in our synthesis of the evidence?							
8	1	No	Thank you; no response needed					
9	2	No	Thank you; no response needed					
10	3	No	Thank you; no response needed					
11	4	No	Thank you; no response needed					
12	5	No	Thank you; no response needed					
13	6	No	Thank you; no response needed					
14	7	No	Thank you; no response needed					
Are there an	y <u>published</u>	or unpublished studies that we may have overlooked?						
16	1	No	Thank you; no response needed					
17	2	No	Thank you; no response needed					
18	3	No	Thank you; no response needed					
19	4	No	Thank you; no response needed					
20	5	No	Thank you; no response needed					
21	6	Yes - These may be relevant. There are partner results for the Monson et al PTSD trial reported in Shnaider P, Pukay-Martin ND, Sharma S, Jenzer T, Fredman SJ, Macdonald A, Monson CM. Couple Family	Thank you for the citations. These studies were reviewed and determined to be eligible. Relevant outcomes were abstracted and included in the revised results section on interventions for caregivers and patients with PTSD.					

Comment #	Reviewer #	Comment	Response
		Psychol. 2015. They found no general effect of participation in the program, but partners with higher rates of distress became more satisfied with their relationships.	
		Shnaider P, Pukay-Martin ND, Fredman SJ, Macdonald A, Monson CM (2014) report there were no significant differences between active treatment and waitlist in intimate partners' psychological functioning at posttreatment. However, partners exhibiting clinical levels of distress at pretreatment on several measures showed reliable and clinically significant improvements in their psychological functioning at posttreatment and no evidence of worsening.	
22	7	No	
Additional su	uggestions o	r comments can be provided below. If applicable, please indica	ate the page and line numbers from the draft report.
23		In the discussion and conclusion section I would recommend specifically advocating for VA to call for a study to utilize existing administrative data sets to compare extent of healthcare utilization both pre-and post enrollment in the caregiver support program. This could be used for pilot data and help inform development of appropriate data elements for a future RCT.	A study of the association between PCAFC participation and health service use using VA administrative data was commissioned by the Caregiver Support Program; the main paper resulting from this evaluation was recently published. We have added information about this study to the Discussion on p 45 and suggested that as part of the PCAFC evaluation, VA should examine the impact of specific programmatic elements of the program on health and health service use outcomes: "Findings from an evaluation of PCAFC show that participation in the program was associated with increases in mental health care, primary care, and specialty care services for all enrollees and enrollees with a PTSD diagnosis ⁵³ ; however, future research related to PCAFC evaluation should focus on specific programmatic elements and their effects on health and health service use outcomes."
24	2	I appreciate the care and concern the authors took in the conduct of the study. Overall, it was well designed and executed. Methods are rigorous and clearly articulated, including inclusion/exclusion criteria. Tables are useful and clear. Use of multiple reviewers throughout is a strength, as is the use of established standards for evaluating quality. The suggestions/comments I have to offer are more about how they defined the interventions they reviewed and more	Thank you. Specific comments are addressed below and in subsequent rows.

K

Comment #	Reviewer #	Comment	Response
		detail on how certain decisions were made. Several of the 'caregiver support programs' reviewed could arguably be better described as mental health or patient- focused psychological or rehabilitation treatments with a family member involved or included. They do not focus on supporting caregiver and primary outcomes are patient- focused. It is conceptually confusing to refer to these interventions as caregiver support programs. My assumption is that these were characterized as 'caregiver support programs' because of the limited published evaluations of more typical caregiver support programs and because of the overlap in the content and goals of caregiver support programs and family-involved mental health treatments. I think these two types of interventions are important to distinguish for mental health professionals. Additionally, the use of the term 'caregiver' for family or couple therapies for PTSD can unintentionally support the narrative that recovery from PTSD is not possible, thus requiring a 'caregiver'. The authors should consider reframing how they conceptualize the interventions they review, broadly, as the term caregiver support programs mischaracterizes the patient-focused interventions they review. It appears as though their approach was to include any intervention for the target conditions in which a family member was involved, versus solely traditional caregiver support programs targeting caregiver functioning. It would benefit the report if this was more explicit and woven throughout, if terminology could be more inclusive of all the interventions reviewed, and an explicit rationale provided for their approach in the report.	We revised the introduction and methods to clarify that the interventions considered include those directed at caregivers and those directed at patients that also included a family member or caregiver. In the results sections and discussion, we have taken care to describe and categorize the interventions by type of support/therapy offered and the target (<i>ie</i> , patient vs family member) of the intervention. In the Introduction section we acknowledged the limitations of the term "caregiver" and have provided a more comprehensive definition of who consider to be included in this broader categorization.
25	2	Relatedly, the categories of intervention used in the report are a bit unclear and imply the target of every intervention was the caregiver and caregiver outcomes. Also, while Appendix B is helpful for describing the interventions, it doesn't clarify what was the primary target of the treatment, such as the primary outcomes (caregiver skills and education, family distress and functioning, patient	In the Results Section, we added the intervention target to Tables 4 and 5; we have also added this information to the results narrative.

Comment #	Reviewer #	Comment	Response
		symptoms, etc.). These details would help the reader better evaluate the heterogeneity among interventions.	
26	2	Given each of the studies reviewed do not test the same intervention, it would help the reviewer better evaluate the appropriateness of pooling TBI studies, if more details were provided on how the authors decided the interventions were similar enough to pool findings.	Thank you—this point is important and requires greater clarification in the report. While there was substantial variability in intervention format, delivery mode, and content, we examined the forest plots to determine whether there were patterns in outcomes by intervention intensity and delivery format. We found no consistent pattern which suggests to us that results from different interventions could be pooled. We have added this point to the Limitations section on p 42.
27	2	Also, I agree with the authors that this review fills an important gap, but the description of that gap is not always well described. This review includes several interventions that apply therapy-based techniques, (but they argue their review is novel because they do not focus on these interventions). I think this review adds to prior reviews in that it's TBI intervention review is novel and their review of PTSD studies expands the scope of prior reviews to caregiver outcomes, beyond the RCT design, and includes recent studies. It's less compelling to argue it is the first to review of caregiver interventions for TBI, polytrauma, and PTSD.	This is a very important point—thank you. We have modified our discussion of the gap filled by our review compared with the review conducted by Meis et al to include the points raised by the reviewer on p 38: "We also found no prior reviews that examined interventions for family caregivers of patients assessed to have TBI or polytrauma. For PTSD, the review by Meis and colleagues ⁴¹ captured 1 of the same PTSD studies we did. ³¹ However, our review differed from this prior review in that we included caregiver interventions for patients with TBI and our review of PTSD studies included more recent studies and expanded the scope of the prior review that only considered studies with an RCT design. ⁴¹ "
28	2	A minor point. The statement "No studies enrolled patients with polytrauma" is likely not quite accurate as polytrauma may have been present among participants enrolled, it just wasn't assessed.	We have replaced with "patients assessed to have polytrauma."
29	3	Thank you for the opportunity to review, "Impact of Family Caregiving" for the Evidence Synthesis Program. This review is comprehensive, well-written and concise. The authors have done a nice job of synthesizing what can be seen as complex and disparate literatures. The figures and tables are excellent and really help display the data nicely. KQ1 is simple and straight-forward question, but the analysis fills a gap for the literature. The synthesis of the literature for KQ2 also fills an important necessary for advancing both policy and clinical purposes.	Title has been changed to be more descriptive.

Comment #	Reviewer #		Comment	Response
		may ass 1. I c i	few suggestions and questions about the report that ist readers who are less familiar with this literature. Is it possible to expand the title to be more descriptive of the actual review? The title as is doesn't provide much information on what the report is really about. I think it may be more widely read with a more specific title.	
30	3	i N	The authors chose 5 major categories of interventions in the framework. Could they explain why these 5 were used and others were not (e.g., why other types of interventions were not included?)	On page 12 we added the following sentence to clarify this point: "We defined major intervention categories by grouping intervention components identified by existing reviews and that we expected might be related to the outcomes of interest within patients assessed for PTSD, TBI and polytrauma. We did not exclude any types of intervention categories."
31	3		There are multiple definitions of polytrauma and VA has typically used one that includes a traumatic brain injury PLUS an injury or sequelae to other body systems. Including a definition in the report would be helpful and help readers evaluate if the search criteria for Polytrauma are consistent with their definition.	Thank you, we have added a definition of polytrauma in the Introduction.
32	3	١	Clarifying the rationale for the outcomes identified would be helpful for understanding the clinical and policy implications.	We decided to include a variety of outcome categories for which existing conceptual models and theory suggested that there might be impact of family-involved interventions.
33	3	i i c c c c f t	Clarifying categories of outcomes earlier in the report would be helpful. The results are organized into care recipient outcomes, family caregiver outcomes and household outcomes, but these categories are not introduced earlier. This will be helpful for understanding outcomes, such as financial support, which appears in the report and the tables, but is not identified as an outcome. This could be done by revising outcomes in Table 1.	In the methods section (Data Synthesis), we added a statement that describes how we categorized eligible outcomes. In the Results section, we added a short section describing the report organization, including separate sections on care- recipient, caregiver, and household outcomes.
34	3	s (The authors provide the criteria used for the ROB score but do not discuss how the score was calculated based on those criteria. That will be important for publication.	Summary ROB ratings were assigned qualitatively, using Cochrane guidance. We've added these definitions and the Cochrane citation to the "Quality Assessment" section in the Methods.

Comment #	Reviewer #	Comment	Response
35	3	7. Table 4. For N enrolled veterans: My guess is that No indicates that the population was not from VA or DOD or that they were not identified as veterans. A picky detail, but it is probably more precise to say "unclear" than "no" since veteran status in a non-VA or non-DOD study just may not be reported. There are likely veterans in that sample, just not identified as such.	Thank you, we have made the suggested change.
36	3	 Page 16 under Key Points. I would add a bullet point for "no studies enrolled patients with Polytrauma." Added to the end of the point for TBI, this finding gets lost. 	We have made the suggested change.
37	3	 9. Page 19 under Key Points. I would suggest adding citations for bullet point #4. Also, citations for a. I'm curious about the strength of evidence designation for the PTSD studies (Table 7), given the risk of bias (high and unclear) displayed in Table 5. The consistency, directness and precision may be adequate, but what is the process for determining strength of evidence if the ROB is unclear (this may be my own naiveté on how this is done than a criticism of the methodology). Is there more optimism in the key points for these studies than the data warrant? 	We added citations for the bullet point #4. Strength of evidence was assigned using the GRADE criteria. ROB is one domain that informs this judgment. When the effect estimate is driven by studies with serious limitations, the SOE is downgraded by one or two levels, depending on how serious the ROB. Generally, studies with unclear ROB may lead to no or 1- level downgrade. The Key Points describe the findings without providing much interpretation and for this reason our team believes that these points convey a measured reporting of the findings.
38	3	 I really like displaying evidence gaps using PICOT domains. Nice! 	Thank you; no response needed.
39	3	 Adding citations to first paragraph, page 32 would be helpful for keeping track of which PTSD studies showed significant findings. 	Thank you for catching this oversight. Citations have been added.
40	3	12. Based on previous concerns about PTSD study findings (#9), concluding that these may be promising may be premature. Maybe they have potential but need further study?	We agree that given the very small number of studies, this interpretation of the literature may be optimistic and thus we have removed the sentence about couples-based therapies being a promising intervention in the conclusions section.
41	3	13. Is consistency in measurement outcomes for caregiver interventions something that is a limitation in these studies? With so much heterogeneity in	We paid careful attention to the outcome measures and while they vary across studies, we only pooled studies for which the outcome measures assessed constructs that were conceptually



Comment #	Reviewer #	Comment	Response
		constructs and measurement, is it difficult to determine benefit?	similar; therefore we do believe that we were able to successfully quantitatively analyze intervention effects. We also acknowledge that outcome measures vary across studies in the Limitations section and have added more discussion about what we did to try to minimize heterogeneity in our meta-analyses.
42	4	Overall impressions: This was a very thorough, well formulated, and in-depth review of the existing literature assessing the impact of caregiver interventions for individuals with TBI, polytrauma, and PTSD. The review follows well established procedures for systematic reviews, and the rating of the existing evidence was thorough. The authors have also done a good job qualifying their findings and situating them within the existing caregiver intervention literature. The comments below include some general considerations for the next iteration of the review.	Thank you.
43	4	Risk of bias discussion: The discussion of the risk of bias was thorough, and the authors have made significant efforts to assign an overall risk of bias score to each study. It would also be interesting to note whether there are commonalities between studies with respect to specific sources of bias due to the nature of caregiver interventions. For instance, if there are time-intensive therapy or psychoeducational interventions, does selection bias become an issue if only those with available time are willing/able to participate in these interventions? It would also be useful to try and understand how these sources of bias may impact the study results (e.g. higher attrition among the treatment group).	 Patterns in ROB can be seen in Figures 9 & 10 and are described in the accompanying text. Attrition is addressed explicitly in the Cochrane ROB tool: "Describe the completeness of outcome data for each main outcome, including attrition and exclusions from the analysis. State whether attrition and exclusions were reported, the numbers in each intervention group (compared with total randomized participants), reasons for attrition/exclusions where reported, and any re-inclusions in analyses performed by the review authors." Selecting patients with the time to participate in intensive interventions is not considered a bias in the Cochrane framework, but rather an issue of applicability. We've addressed this issue in the applicability section of the discussion.
44	4	Match between treatment and control groups: Did the authors assess how well matched the treatment and control groups were in each study, and if so how was this taken into account in the quality assessment?	For randomized trials, this concept is addressed indirectly by the adequacy of randomization and allocation concealment. It may also be addressed in the "other ROB" section. For nonrandomized studies, this concept is addressed explicitly "Were baseline outcome measurements similar."

Comment #	Reviewer #	Comment	Response
			See comment 34 for summary ROB definitions.
45	4	Statistical methods: In some cases, it seems that there was only partial randomization, it was unclear whether there was randomization, and it is possible that the control and treatment groups were not well matched. Was there some assessment of the statistical methods applied in the studies, and if so, was this taken into consideration in quality assessments? If there were, for example, regressions controlling for observable factors, how was this information incorporated into the risk of bias assessment?	The adequacy of randomization and allocation concealment is considered explicitly for all studies. Nonrandom sequence generation or procedures that would allow participants or investigators to foresee assignments would result in high ROB ratings for these two concepts. For RCTs, statistical methods are considered when rating the domain "incomplete outcome data." In addition, differences between groups at baseline are considered explicitly for non-RCTs. The Cochrane EPOC ROB criteria do not explicitly address statistical methods to control for confounding.
46	4	Applicability to the VA population: The authors note that there are important reasons that Veterans would differ from the populations most often studied in existing literature. Did the findings from the four studies that focused on a Veteran population differ in any qualitatively important ways from other studies?	We are only able to evaluate this for TBI. For studies that examined patients with PTSD, 3 out of 4 were conducted with Veterans and the fourth study did not describe the intervention well enough to make comparisons between Veteran and non- Veteran populations. The one study that tested a family-involved intervention for Veterans with TBI was more intensive, but was conducted over a shorter time-frame than the other interventions. However, the content and delivery modes were fairly similar to those of other interventions and given the variability across interventions, we don't believe that this study differs in ways that explain the observed differences in the forest plots. We have added a sentence about this on p 44.
47	4	Intervention specifics: There are very helpful tables in the appendices that provide an overview of the interventions themselves. Acknowledging that there are challenges to synthesizing so much information, it may still be helpful to include some broad summary of the intervention type in the tables in the body of the paper (i.e. Tables 4 and 5). It would also be useful to note in the discussion whether certain intervention types, modes, intensities, or disciplines were more often associated with positive or negative outcomes.	In Tables 4 and 5, we modified column 3 to provide an intervention descriptor that matches the intervention categories. Unfortunately, our analysis does not support a strong statement about which intervention types, modes, intensities, or disciplines were most often associated with positive or negative associations. We did not identify enough studies to conduct a rigorous subgroup analyses by intervention type, mode, intensity, or discipline. We did consider this issue qualitatively and have added a sentence on p 43.
48	4	Weighting: The authors note the final weights assigned to each study. It would be useful to have a brief description of	In meta-analyses, study weights are based on the inverse of the variance, and are calculated in R as part of the random effects



Comment #	Reviewer #	Comment	Response
		the weighting methods used when calculated the standardized mean difference calculations.	model. These study weights are displayed in the individual forest plots and the methods is cited (DerSimonian 1986).
49	4	Time horizons: Did all of the studies follow individuals only until the intervention was finished, or did some follow up with individuals in subsequent time periods? If the latter is the case, including details on the study time horizon would be useful, along with noting whether these studies were more likely to see positive or negative outcomes.	We used the data from the last assessment time point provided by each study in the meta-analyses and most of these data collection coincided with end of treatment. However, these time points differed by study and ranged from 4-12 months. We included this information under the Quantitative Summary section on p 26. We also added a sentence in the Discussion to indicate that intervention length and follow up period did not appear to be related to whether outcomes were positive or negative. We also added information about intervention timing to the table in Appendix B.
50	5	Excellent ESP	Thank you.
51	6	I like the report a great deal. It is comprehensive and fair. I do have a few minor points.	Thank you. Responses to specific comments are given in the subsequent rows.
52	6	1) The table on page 9 discusses inclusion criterion as "Interventions that train family caregivers or support family caregiving—defined as the provision of regular instrumental support (eg, bathing, cooking, transport to medical care or community activities) by individuals who have a preexisting relationship (eg, family, friend) with the care recipient". I do not think this applies to the PTSD studies where improving reduced instrumental functioning is often not an issue or goal of tx.	We have removed these specifics to make the criteria more applicable to all conditions examined.
53	6	3) There is much mention in the paper of "psychoeducation", by which it seems you mean illness education. In VA family services, we use the term psychoeducation to include intensive skills training, which is classified here in another category. I wonder if some explication of what is meant by psychoeducation in the text, and a footnote distinguishing it from how the term is used in many VA handbooks (such as the UMHSP) might be helpful?	The reviewer is correct; while most studies that included illness education also included some skills component, when we refer to "psychoeducation" we are usually referring to illness education. We have made this change throughout when referring only to illness education, but have retained the term "psychoeducation" to describe an intervention termed "psychoeducation" by study author or when referring more generally to mental illness education and skills building.
54	6	4) Near the end of the report, the following is stated " However, for patients with mental illness, there are few if	Thank you very much. The reviewer is correct and we have changed the sentence on p 42 to read, "While the stress-

Comment #	Reviewer #	Comment	Response
		any theoretical models that explain how and why a family caregiver would provide benefit for patients". This statement belies the robust literature on the stress-vulnerability model and expressed emotion research.	vulnerability theory ⁵⁸ demonstrates how and why a family caregiver would provide benefit for patients, many of the studies did not identify specific theoretical underpinnings for the intervention design. Therefore, future research should identify and apply theoretical models are needed to inform discrete study goals, intervention designs, testable hypotheses, and explanations for the observed findings."
55	7	It has been a pleasure to review this QUERI VA Evidence- Based Synthesis Program manuscript draft on the Impact of Family Caregiving. Generally, the manuscript is well-written and organized. The importance and relevance of this synthesis is clearly outlined and the methodology and procedures are well defined. For any question that arose, the answer was included in the manuscript. Minor comments are listed below:	Thank you.
		*Key Question 1 seems to be missing the word "intervention" or "support." As currently written, it reads as though the question is whether there has been evaluation of the impact of receiving family caregiving (i.e., having a family caregiver) on care recipient outcomes. However, the question seems to be more about whether there has been evaluation of the impact of receiving family caregiving SUPPORT, EDUCATION, TRAINING OR INTERVENTION on care recipient outcomes.	Thank you for this suggestion. The requested change has been made.
56	7	*Please define the abbreviations used in the Tables and Figures.	All abbreviations have been defined.
57	7	*On page 19, please define "SOE." It is assumed to mean Strength of Evidence, but the definition could not be found.	We have added the callout to the abbreviation.
58	7	*This synthesis has significant implications for research and inclusion of Table 8 (evidence gaps) is excellent. Given that policymakers are part of the targeted audience for the VA Evidence-based Synthesis Program, and especially since there were no clear clinical implications that could be drawn from the limited literature, there may be room to expand on the research implications beyond suggestions for individual investigators. For example, including caregiving as a funding priority connected to specific RFA's within VA ORD	Thank you, we have added this suggestion to the Discussion.

K

Comment #	Reviewer #	Comment	Response
		might help support investigators in conducting research that can fill the identified gaps.	
59	7	I think it report is very useful but I also think your criticism of the literature, especially highlighting the lack of data on caregivers, misses a key point. It is almost impossible to get funding directed on caregiver interventions alone. If you look at that the ORO funds for VA family research, I do not think there are any projects on these populations that focus on caregivers or partners alone. I would like to see a strong comment that this might be useful in its own right insofar as it may keep families together, which will benefit the Veteran even if it does not impact on his/her functioning.	We agree with the reviewer's comment and have added this suggestion to the Discussion section.