APPENDIX A. SEARCH STRATEGIES

LIST OF VA CENTERS CONTACTED FOR STUDIES

Mental Illness Research, Education and Clinical Centers (MIRECCs)

New England MIRECC - VISN 1

Center for Integrated Healthcare - VISN 2 (CIH)

Center of Excellence for Suicide Prevention - VISN 2

VISN 3 MIRECC

VISN 4 MIRECC

VA Capitol Health Care Network MIRECC - VISN 5

Mid-Atlantic MIRECC - VISN 6

South Central MIRECC - VISN 16

VISN 17 Center of Excellence (COE) for Research on Returning War Veterans

Rocky Mountain Network MIRECC - VISN 19

Northwest MIRECC - VISN 20

Sierra Pacific MIRECC - VISN 21

Desert Pacific MIRECC - VISN 22

The National Center for PTSD

Geriatric Research Education and Clinical Centers (GRECCs)

Ann Arbor

Baltimore

Birmingham/Atlanta

Bronx/New York Harbor

Cleveland

Durham

Gainesville

Greater Los Angeles

Little Rock

Madison

Miami

Minneapolis

New England (Bedford Division)

New England (Boston Division)

Palo Alto

Pittsburgh

Puget Sound (Seattle & American Lake Divisions)

Salt Lake City

San Antonio

Tennessee Valley

Other Centers

Ann Arbor, MI: Center for Clinical Management Research (CCMR)

Bedford, MA and Boston, MA: Center for Healthcare Organization and Implementation Research (CHOIR)

Charleston, SC: Charleston Health Equity and Rural Outreach Innovation Center (HEROIC)

Durham, NC: Center for Health Services Research in Primary Care

Hines, IL: Center of Innovation for Complex Chronic Healthcare (CINCCH)

Houston, TX: Center for Innovations in Quality, Effectiveness and Safety (IQuESt)

Indianapolis, IN: Center for Health Information and Communication (CHIC)

Iowa City, IA: Center for Comprehensive Access & Delivery Research and Evaluation (CADRE)

Los Angeles, CA: Center for the Study of Healthcare Innovation, Implementation and Policy (CSHIIP)

Minneapolis, MN: Center for Chronic Disease Outcomes Research (CCDOR)

North Florida/South Georgia and Tampa: Center of Innovation on Disability and Rehabilitation Research (CINDRR)

North Little Rock, AR: Center for Mental Healthcare and Outcomes Research (CeMHOR)





Palo Alto, CA: Center for Innovation to Implementation (Ci2i): Fostering High Value Care

Pittsburgh and Philadelphia, PA: Center for Health Equity Research & Promotion (CHERP)

Portland, OR: Center to Improve Veteran Involvement in Care (CIVIC)

Providence, RI: Center of Innovation in Long-Term Services and Supports for Vulnerable Veterans

Salt Lake City, UT: Informatics, Decision-Enhancement and Analytic Sciences Center (IDEAS 2.0)

Seattle, WA and Denver, CO: Center of Innovation for Veteran-Centered and Value-Driven Care

West Haven, CT: Pain Research, Informatics, Multi-morbidities, and Education (PRIME) Center

SEARCH STRATEGY

DATABASES/WEBSITES:

- Medline
- PubMed (non-Medline materials)
- · CINAHL
- · PsycINFO
- · EBM Reviews (CDSR, DARE, HTA, Cochrane CENTRAL)
- Social Services Abstracts
- Sociological Abstracts
- HSR&D
- ESP
- · Clinicaltrials.gov

SEARCH STRATEGIES

Ovid MEDLINE(R) and Ovid OLDMEDLINE(R) 1946 to November Week 3 2015, Ovid MEDLINE(R) In-Process & Other Non-Indexed Citations January 07, 2016

Date Searched: January 8, 2016

Bate Scarched. January 6, 2010		
Healthcare disparities/	9988	
Health equity/	18	
Health status disparities/	9840	
Health services accessibility/	57487	
"Health Services Needs and Demand"/	45916	
Delivery of health care/	72039	
Quality of health care/	62070	
Attitude of health personnel/	99786	
Professional-patient relations/	23109	
Physician-patient relations/	64369	
Nurse-patient relations/	32266	
Dentist-patient relations/	7810	
Patient satisfaction/	65439	
(Discriminat* or Disparit* or parity or Inequal* or Unequal or equal or Inequit* or Equity or equitable or undertreat* or under-treat* or over-treat* or over-treat* or access or accessible or accessibility).tw.	733163	
or/1-14	1147372	
Transgendered persons/ or health services for transgendered persons/	673	
	Health equity/ Health status disparities/ Health services accessibility/ "Health Services Needs and Demand"/ Delivery of health care/ Quality of health care/ Attitude of health personnel/ Professional-patient relations/ Physician-patient relations/ Nurse-patient relations/ Dentist-patient relations/ Patient satisfaction/ (Discriminat* or Disparit* or parity or Inequal* or Unequal or equal or Inequit* or Equity or equitable or undertreat* or over-treat* or over-treat* or access or accessible or	

17	Homosexuality/	12115
18	Homosexuality, male/	11279
19	Homosexuality, female/	2942
20	Bisexuality/	3134
21	Transsexualism/	3152
22	(LGBT* or lesbian* or homosexual* or gay or gays or bisexual* or transgender* or transsexual* or sexual* or ient*).tw.	25554
23	exp Socioeconomic factors/	370883
24	homeless persons/	6085
25	"transients and migrants"/	9084
26	(Socio-demographic* or Sociodemographic* or socioeconomic* or socio-economic* or SES or sociocultural* or socio-cultural* or poverty or indigent or low-income or class or classes or disadvantaged).tw.	578928
27	female/ or (women* or female* or gender* or sex or sex-based).tw.	7512980
28	exp religion/ or religio*.tw.	66505
29	rural population/ or urban population/ or (rural-urban or rural or urban or inner-city).tw.	211536
30	"Aged, 80 and over"/ or exp Aged/ or Dental Care for Aged/ or health services for the aged/ or Middle Aged/ or Young Adult/ or (aged or aging or frail or old or older or senior* or elderly or middle-aged).tw.	5317645
31	health services for persons with disabilities/ or (disabilit* or disabled or handicap*).tw.	160130
32	mental health/	25017
33	mental disorders/	130378
34	Psychotic Disorders/	34754
35	Schizophrenia/	88315
36	Schizophrenia, catatonic/	549
37	Schizophrenia, disorganized/	523
38	Schizophrenia, paranoid/	3831
39	Shared Paranoid Disorder/	290
40	Schizoid Personality Disorder/	574
41	Schizotypal Personality Disorder/	2346
42	Affective disorders, psychotic/	2181
43	Bipolar Disorder/	34398
44	Cyclothymic Disorder/	548
45	Stress disorders, traumatic/	533
46	Combat Disorders/	2768
47	Stress disorders, post-traumatic/	24281
48	Stress disorders, traumatic, acute/	352
49	(psychotic or schizotyp* or schizophren* or schizoid* or schizoaffective or bipolar or mania* or hypomania* or hypomania* or manic or cyclothymic or PTSD or post-traumatic stress or posttraumatic stress or ((severe* or serious* or chronic* or persistent*) adj mental* ill*)).tw.	194414
50	Population groups/	3059



51	Race relations/	2391
52	Minority groups/	11512
53	Continental Population Groups/	17748
54	American Native Continental Ancestry Group/	409
55	African continental ancestry group/	34133
56	Asian Continental Ancestry Group/	44531
57	Oceanic Ancestry Group/	7908
58	African Americans/	47804
59	Hispanic Americans/	21985
60	Indians, north American/	12856
61	Asian Americans/	6309
62	exp Ethnic groups/	125175
63	(Ethnic* or race* or racial* or minority or minorities or African-American* or Black or Blacks or Hispanic* or Chicano* or Chicana* or Latino* or Latina* or Hispanic* or Asian-American* or Native American* or Indian or Indians).tw.	388894
64	((vulnerable adj2 population*) or subgroup* or sub-group* or subpopulation* or sub-population* or stratif*).tw.	336981
65	cultural competency/ or (cultural* competen* or microinsult* or microaggression*).tw.	5885
66	or/16-64	10050541
67	exp "United States Department of Veterans Affairs"/ or exp Veterans Health/ or exp Hospitals, Federal/ or exp Veterans Disability Claims/ or exp Veterans/ or hospitals, veterans/ or gulf war/ or	
	vietnam conflict/ or world war ii/ or afghan campaign 2001-/ or iraq war, 2003-2011/	27660
68		27660 42658
	vietnam conflict/ or world war ii/ or afghan campaign 2001-/ or iraq war, 2003-2011/	
69	vietnam conflict/ or world war ii/ or afghan campaign 2001-/ or iraq war, 2003-2011/ (veteran* or VA or "Veterans Affairs" or VHA or "Veterans Health Administration" or VAMC).tw.	42658
69	vietnam conflict/ or world war ii/ or afghan campaign 2001-/ or iraq war, 2003-2011/ (veteran* or VA or "Veterans Affairs" or VHA or "Veterans Health Administration" or VAMC).tw. or/67-68	42658 54931
69 70 71	vietnam conflict/ or world war ii/ or afghan campaign 2001-/ or iraq war, 2003-2011/ (veteran* or VA or "Veterans Affairs" or VHA or "Veterans Health Administration" or VAMC).tw. or/67-68 and/15,66,69 (2006* or 2007* or 2008* or 2009* or 2010* or 2011* or 2012* or 2013* or 2014* or 2015* or	42658 54931 4547
69707172	vietnam conflict/ or world war ii/ or afghan campaign 2001-/ or iraq war, 2003-2011/ (veteran* or VA or "Veterans Affairs" or VHA or "Veterans Health Administration" or VAMC).tw. or/67-68 and/15,66,69 (2006* or 2007* or 2008* or 2009* or 2010* or 2011* or 2012* or 2013* or 2014* or 2015* or 2016*).ed.	42658 54931 4547 9401974
6970717273	vietnam conflict/ or world war ii/ or afghan campaign 2001-/ or iraq war, 2003-2011/ (veteran* or VA or "Veterans Affairs" or VHA or "Veterans Health Administration" or VAMC).tw. or/67-68 and/15,66,69 (2006* or 2007* or 2008* or 2009* or 2010* or 2011* or 2012* or 2013* or 2014* or 2015* or 2016*).ed. 70 and 71	42658 54931 4547 9401974 2687
697071727374	vietnam conflict/ or world war ii/ or afghan campaign 2001-/ or iraq war, 2003-2011/ (veteran* or VA or "Veterans Affairs" or VHA or "Veterans Health Administration" or VAMC).tw. or/67-68 and/15,66,69 (2006* or 2007* or 2008* or 2009* or 2010* or 2011* or 2012* or 2013* or 2014* or 2015* or 2016*).ed. 70 and 71 limit 72 to english language	42658 54931 4547 9401974 2687 2627
69707172737475	vietnam conflict/ or world war ii/ or afghan campaign 2001-/ or iraq war, 2003-2011/ (veteran* or VA or "Veterans Affairs" or VHA or "Veterans Health Administration" or VAMC).tw. or/67-68 and/15,66,69 (2006* or 2007* or 2008* or 2009* or 2010* or 2011* or 2012* or 2013* or 2014* or 2015* or 2016*).ed. 70 and 71 limit 72 to english language limit 73 to (comment or editorial or letter or news)	42658 54931 4547 9401974 2687 2627 94

Ovid PsycINFO 1806 to February Week 1 2016 Date searched: 02/10/2016

Da	Date scarcined: 02/10/2010	
1	exp Health Disparities/	4969
2	treatment barriers/	3119
3	Health care services/	31595
4	health care delivery/	18244
5	"quality of care"/	10412



6	health care utilization/	13133
7	Health personnel attitudes/	15627
8	(Discriminat* or Disparit* or parity or Inequal* or Unequal or equal or Inequit* or Equity or equitable or undertreat* or under-treat* or over-treat* or access or accessible or accessibility or bias or biases).tw.	319804
9	or/1-8	386469
10	transgender/	2391
11	homosexuality/ or "homosexuality (attitudes toward)"/	9473
12	male homosexuality/	12005
13	lesbianism/	9222
14	bisexuality/	5765
15	exp Transsexualism/	2660
16	(LBG or LGBT* or lesbian* or homosexual* or gay or gays or bisexual* or transgender* or transsexual* or sexual* orient*).tw.	37571
17	socioeconomic status/ or income level/ or lower class/ or social class/ or disadvantaged/ or poverty/ or socioeconomic class attitudes/ or lower class attitudes/	45398
18	homeless/ or homeless mentally ill/	5988
19	(Socio-demographic* or Sociodemographic* or socioeconomic* or socio-economic* or SES or sociocultural* or socio-cultural* or poverty or indigent or low-income or class or classes or disadvantaged).tw.	241258
20	Female.po. or exp Sex Discrimination/ or (women* or female* or gender* or sex or sex-based).tw.	1309280
21	religion/ or exp religious beliefs/ or exp religious organizations/ or exp religious practices/ or exp religious prejudices/ or religio**.tw.	83080
22	exp Rural Environments/ or exp Urban Environments/ or (rural-urban or rural or urban or innercity).tw.	80027
23	("300" or "320" or "340" or "360" or "380" or "390").po. or "aging (attitudes toward)"/ or age discrimination/ or "aged (attitudes toward)"/ or (aged or aging or frail or old or older or senior* or elderly or middle-aged).tw.	565721
24	disabilities/ or learning disabilities/ or multiple disabilities/ or reading disabilities/ or disability discrimination/ or "disabled (attitudes toward)"/ or (disabilit* or disabled or handicap*).tw.	131195
25	mental health/	47131
26	mental disorders/ or chronic mental illness/ or "mental illness (attitudes toward)"/	74701
27	exp psychosis/	99080
28	exp schizophrenia/	77765
29	schizophrenia/ or acute schizophrenia/ or catatonic schizophrenia/ or childhood schizophrenia/ or paranoid schizophrenia/ or process schizophrenia/ or "schizophrenia (disorganized type)"/ or schizophreniform disorder/ or undifferentiated schizophrenia/	77765
30	schizoid personality disorder/	624
31	exp Folie A Deux/	174
32	exp Schizotypal Personality Disorder/	1323
33	affective disorders/	12270
34	bipolar disorder/	21866
35	exp Cyclothymic Personality/	203

36	posttraumatic stress disorder/	24848
37	acute stress disorder/	507
38	(psychotic or schizotyp* or schizophren* or schizoid* or schizoaffective or bipolar or mania* or hypomania* or hypo-mania* or manic or cyclothymic or PTSD or post-traumatic stress or posttraumatic stress or ((severe* or serious* or chronic* or persistent*) adj mental* ill*)).tw.	202517
39	"racial and ethnic groups"/ or racism/ or "race and ethnic discrimination"/ or stereotyped attitudes/ or social discrimination/	32753
40	african cultural groups/	1822
41	asians/ or chinese cultural groups/ or japanese cultural groups/ or korean cultural groups/ or south asian cultural groups/ or southeast asian cultural groups/ or vietnamese cultural groups/	19866
42	"latinos/latinas"/ or mexican americans/	23357
43	minority groups/ or alaska natives/ or american indians/ or arabs/ or blacks/ or hawaii natives/ or inuit/ or jews/ or romanies/	64581
44	pacific islanders/ or hawaii natives/	719
45	indigenous populations/ or alaska natives/ or american indians/ or inuit/	10306
46	(Ethnic* or race* or racial* or minority or minorities or African-American* or Black or Blacks or Hispanic* or Chicano* or Chicana* or Latino* or Latina* or Hispanic* or Asian-American* or Native American* or Indian or Indians).tw.	223875
47	((vulnerable adj2 population*) or subgroup* or sub-group* or subpopulation* or sub-population* or stratif*).tw.	57013
48	cultural sensitivity/ or cross cultural treatment/ or cross cultural differences/ or (cultural* competen* or microinsult* or microaggression*).tw.	54787
49	or/10-48	2096947
50	military veterans/ or (veteran* or VA or "Veterans Affairs" or VHA or "Veterans Health Administration" or VAMC).tw.	18623
51	and/9,49-50	2139
52	(2006* or 2007* or 2008* or 2009* or 2010* or 2011* or 2012* or 2013* or 2014* or 2015* or 2016*).up.	1868212
53	and/51-52	1555
54	limit 53 to ("column/opinion" or "comment/reply" or editorial or letter)	62
55	53 not 54	1493

Ovid EBM Reviews:

Cochrane Central Register of Controlled Trials January 2016 Cochrane Database of Systematic Reviews 2005 to February 03, 2016 Database of Abstracts of Reviews of Effects 1st Quarter 2016 Health Technology Assessment 1st Quarter 2016

Date Searched: 02/11/2016

1	(Discriminat* or Disparit* or parity or Inequal* or Unequal or equal or Inequit* or Equity or equitable or undertreat* or under-treat* or over-treat* or access or accessible or accessibility).tw.	428980
	(LGBT* or lesbian* or homosexual* or gay or gays or bisexual* or transgender* or transsexual* or sexual* orient*).tw.	575
3	(Socio-demographic* or Sociodemographic* or socioeconomic* or socio-economic* or SES or sociocultural* or socio-cultural* or poverty or indigent or low-income or class or classes or disadvantaged).tw.	25289



4	(women* or female* or gender* or sex or sex-based).tw.	137925
5	religio*.tw.	512
6	(rural-urban or rural or urban or inner-city).tw.	8281
7	(aged or aging or frail or old or older or senior* or elderly or middle-aged).tw.	92909
8	(disabilit* or disabled or handicap*).tw.	15908
9	(psychotic or schizotyp* or schizophren* or schizoid* or schizoaffective or bipolar or mania* or hypomania* or hypo-mania* or manic or cyclothymic or PTSD or post-traumatic stress or posttraumatic stress or ((severe* or serious* or chronic* or persistent*) adj mental* ill*)).tw.	18814
10	(Ethnic* or race* or racial* or minority or minorities or African-American* or Black or Blacks or Hispanic* or Chicano* or Chicana* or Latino* or Latina* or Hispanic* or Asian-American* or Native American* or Indian or Indians).tw.	20288
11	((vulnerable adj2 population*) or subgroup* or sub-group* or subpopulation* or sub-population* or stratif*).tw.	43614
12	(cultural* competen* or microinsult* or microaggression*).tw.	92
13	or/2-12	269480
14	(veteran* or VA or "Veterans Affairs" or VHA or "Veterans Health Administration" or VAMC).tw.	4420
15	and/1,13-14	1318
16	(2006* or 2007* or 2008* or 2009* or 2010* or 2011* or 2012* or 2013* or 2014* or 2015* or 2016*).yr.	444071
17	15 and 16	913
18	17 not "visual acuity (VA)".tw.	842
19	limit 18 to english language [Limit not valid in CDSR,DARE; records were retained]	826
20	remove duplicates from 19	804

EBSCOHOST CINAHL

Date Searched: April 12, 2016

 $\frac{\textbf{Limits}}{\textbf{Published Date}} : 20060101 \text{--} 20160531;$

English Language;

Exclude MEDLINE records;

Publication Type: Abstract, Book, Book Chapter, Case Study, Clinical Trial, Journal Article, Meta Analysis, Meta

Synthesis, Proceedings, Randomized Controlled Trial, Review, Systematic Review;

Age Groups: Adult: 19-44 years, Middle Aged: 45-64 years, Aged: 65+ years, Aged, 80 and over

#	Search Terms	Result
S64	S14 AND S60 AND S63	183
S63	S61 OR S62	21,073
S62	veteran* or VA or "Veterans Affairs" or VHA or "Veterans Health Administration" or VAMC	21,073
S61	(MH "Hospitals, Veterans") OR (MH "United States Department of Veterans Affairs") OR (MH "Vietnam Veterans") OR (MH "Veterans")	15,589
S60	S15 OR S16 OR S17 OR S18 OR S19 OR S20 OR S21 OR S22 OR S23 OR S24 OR S25 OR S26	2,152,898



	OR S27 OR S28 OR S29 OR S30 OR S31 OR S32 OR S33 OR S34 OR S35 OR S36 OR S37 OR S38 OR S39 OR S40 OR S41 OR S42 OR S43 OR S44 OR S45 OR S46 OR S47 OR S48 OR S49 OR S50 OR S51 OR S52 OR S53 OR S54 OR S55 OR S56 OR S57 OR S58 OR S59	
S59	(cultural* W1 competen*) or microinsult* or microaggression*	7,869
S58	(MH "Cultural Competence")	6,731
S57	(vulnerable W2 population*) or subgroup* or sub-group* or subpopulation* or sub-population* or stratif*	52,613
S56	Ethnic* or race* or racial* or minority or minorities or African-American* or Black or Blacks or Hispanic* or Chicano* or Chicana* or Latino* or Latina* or Hispanic* or Asian-American* or Native American* or Indians	137,488
S55	(MH "Ethnic Groups+")	102,418
S54	(MH "Asians")	15,314
S53	(MH "Native Americans")	7,294
S52	(MH "Hispanics")	24,005
S51	(MH "Blacks")	40,786
S50	(MH "Minority Groups")	8,668
S49	(MH "Race Relations")	749
S48	TX psychotic or schizotyp* or schizophren* or schizoid* or schizoaffective or bipolar or mania* or hypomania* or hypomania* or manic or cyclothymic or PTSD or post-traumatic stress or posttraumatic stress or ((severe* or serious* or chronic* or persistent*) W3 mental* ill*))	94,623
S47	(MH "Stress Disorders, Post-Traumatic")	14,388
S46	(MH "Cyclothymic Disorder")	97
S45	(MH "Bipolar Disorder")	7,897
S44	(MH "Affective Disorders, Psychotic")	498
S43	(MH "Schizotypal Personality Disorder")	199
S42	(MH "Paranoid Disorders")	478
S41	(MH "Schizophrenia")	17,261
S40	(MH "Psychotic Disorders")	7,397
S39	(MH "Mental Disorders")	40,135
S38	(MH "Mental Health")	19,042
S37	disabilit* or disabled or handicap*	117,918
S36	(MH "Health Services for Persons with Disabilities")	16
S35	aged or aging or frail or old or older or senior* or elderly or middle-aged	740,517
S34	(MH "Middle Age") OR (MH "Age Specific Care")	663,638
S33	(MH "Health Services for the Aged") OR (MH "Dental Care for Aged") OR (MH "Aged") OR (MH "Aged, 80 and Over")	557,338

S32	rural-urban or rural or urban or inner-city	76,119
S31	(MH "Rural Population") OR (MH "Urban Population")	9,915
S30	religio*	17,661
S29	(MH "Religion and Religions+") OR (MH "Religion and Medicine")	31,964
S28	women* or female* or gender* or sex or sex-based	1,401,842
S27	(MH "Women") OR (MH "Women's Health Services") OR (MH "Women's Health")	38,714
S26	TX Socio-demographic* or Sociodemographic* or socioeconomic* or socio-economic* or SES or sociocultural* or socio-cultural* or poverty or indigent or low-income or class or classes or disadvantaged	304,744
S25	(MH "Transients and Migrants")	2,592
S24	(MH "Homeless Persons")	3,746
S23	(MH "Socioeconomic Factors+") OR (MH "Poverty+") OR (MH "Social Class+")	238,185
S22	LGBT* or lesbian* or homosexual* or gay or gays or bisexual* or transgender* or transsexual* or sexual* orient*	14,195
S21	(MH "GLBT Persons")	1,996
S20	(MH "Transsexuals") OR (MH "Transsexualism")	878
S19	(MH "Bisexuals") OR (MH "Bisexuality")	1,526
S18	(MH "Lesbians")	1,840
S17	(MH "Homosexuals, Male")	3,332
S16	(MH "Homosexuals") OR (MH "Homosexuality")	5,515
S15	(MH "Transgendered Persons")	916
S14	S1 OR S2 OR S3 OR S4 OR S5 OR S6 OR S7 OR S8 OR S9 OR S10 OR S11 OR S12 OR S13	658,248
S13	TX Discriminat* or Disparit* or parity or Inequal* or Unequal or equal or Inequit* or Equity or equitable or undertreat* or under-treat* or over-treat* or access or accessible or accessibility	489,015
S12	(MH "Patient Satisfaction")	37,275
S11	(MH "Dentist-Patient Relations")	1,389
S10	(MH "Nurse-Patient Relations")	22,318
S 9	(MH "Physician-Patient Relations")	22,780
S 8	(MH "Professional-Patient Relations")	23,124
S7	(MH "Attitude of Health Personnel")	28,790
S6	(MH "Quality of Health Care")	50,683
S5	(MH "Health Care Delivery")	33,123
S4	(MH "Health Services Needs and Demand")	16,847
S3	(MH "Health Services Accessibility")	56,992



S2	(MH "Health Status Disparities")	2,748
S1	(MH "Healthcare Disparities")	3,464

ProQuest Sociological AbstractsDate Searched: April 20, 2016

Set	Search Search	Results
S16	S1 AND S14 AND S13 Limits applied (2006-2016 publication date)	85
S15	S1 AND S14 AND S13	231
S14	S2 OR S3 OR S4 OR S5 OR S6 OR S7 OR S8 OR S9 OR S10 OR S11 OR S12	528,219
S13	ab(veteran* OR VA OR "Veterans Affairs" OR VHA OR "Veterans Health Administration" OR VAMC) OR su(veterans)	2,551
S12	ab(cultural* competen* OR microinsult* OR microaggression*)	1,986
S11	ab(vulnerable population* OR subgroup* OR sub-group* OR subpopulation* OR subpopulation* OR suspopulation* OR sub-group* OR subgroup* OR sub-group* OR subpopulation* OR sub-group* OR sub-group* OR subpopulation* OR sub-group* OR subpopulation* OR sub-group* OR sub-group* OR subpopulation* OR sub-group* OR sub	34,383
S10	ab(Ethnic* OR race* OR racial* OR minority OR minorities OR African-American* OR Black OR Blacks OR Hispanic* OR Chicano* OR Chicana* OR Latino* OR Latina* OR Hispanic* OR Asian-American* OR Native American* OR Indian OR Indians) or su(American Indians or Arab Americans, or Asian Americans or Black Americans or Eskimos or Hispanic Americans or Jewish Americans or African Cultural Groups or Asian Cultural Groups or Middle Eastern Cultural Groups or Latin American Cultural Groups or North American Cultural Groups or Oceanic Cultural Groups or Race or Ethnicity)	178,830
S9	ab(psychotic OR schizotyp* OR schizophren* OR schizoid* OR schizoaffective OR bipolar OR mania* OR hypomania* OR hypo-mania* OR manic OR cyclothymic OR PTSD OR post-traumatic stress OR posttraumatic stress OR severe* mental* ill* OR serious* mental* ill* OR chronic* mental* ill* OR persistent* mental* ill*) or su(mental illness or schizophrenia or psychopathology or posttraumatic stress disorder or bipolar disorders or cyclothymia)	9,545
S8	ab(disabilit* OR disabled OR handicap*) or su(handicapped or physically handicapped)	10,467
S7	ab(aged OR aging OR frail OR old OR older OR senior* OR elderly OR middle-aged) or su(aging or elderly or middle aged adults)	71,149
S6	ab(rural-urban OR rural OR urban OR inner-city)or su(rural urban differences or urban rural differences or rural areas or urban areas)	56,206
S5	ab(religio*) or su(religions or Religious Cultural Groups)	77,095
S4	ab(women* OR female* OR gender* OR sex OR sex-based) or su(womens health care or working women or females or sexism or sex role attitudes or sexual inequality)	180,772
S3	ab(Socio-demographic* OR Sociodemographic* OR socioeconomic* OR socio-economic* OR SES OR sociocultural* OR socio-cultural* OR poverty OR indigent OR low-income OR class OR classes OR disadvantaged) or su(socioeconomic factors or social background or social factors or sociocultural factors or sociodemographic factors or socioeconomic status or poverty or rural poverty or rural poverty or rural poor or urban poverty or urban poor or income inequality or social inequality or social class)	165,056
S2	ab(LGBT* OR lesbian* OR homosexual* OR gay OR gays OR bisexual* OR transgender* OR transsexual* OR sexual* orient*) or su(Lesbianism or bisexuality or homosexuality or transsexuality or homophobia)	15,518
S1	ab(Discriminat* OR Disparit* OR parity OR Inequal* OR Unequal OR equal OR Inequit* OR Equity OR equitable OR undertreat* OR under-treat* OR over-treat* OR over-treat* OR access OR accessible OR accessibility) or su(discrimination or racial discrimination or equality or inequality or access)	101,521

ProQuest Social Services Abstracts

Date Searched: April 21, 2016

Set	Search Search	Results
S16	S1 AND S14 AND S13 Limits applied (2006-2016)	45
	S1 AND S14 AND S13	78
S14	S2 OR S3 OR S4 OR S5 OR S6 OR S7 OR S8 OR S9 OR S10 OR S11 OR S12	115,167
	ab(veteran* OR VA OR "Veterans Affairs" OR VHA OR "Veterans Health Administration" OR	1,460
010	VAMC) OR su(veterans)	1 210
	ab(cultural* competen* OR microinsult* OR microaggression*)	1,319
511	ab(vulnerable population* OR subgroup* OR sub-group* OR subpopulation* OR subpopulation* OR stratif*) or su(social stratification)	3,826
S10	ab(Ethnic* OR race* OR racial* OR minority OR minorities OR African-American* OR Black OR Blacks OR Hispanic* OR Chicano* OR Chicana* OR Latino* OR Latina* OR Hispanic* OR Asian-American* OR Native American* OR Indian OR Indians) or su(American Indians or Arab Americans, or Asian Americans or Black Americans or Eskimos or Hispanic Americans or Jewish Americans or African Cultural Groups or Asian Cultural Groups or Middle Eastern Cultural Groups or Latin American Cultural Groups or North American Cultural Groups or Oceanic Cultural Groups or Race or Ethnicity)	26,249
S9	ab(psychotic OR schizotyp* OR schizophren* OR schizoid* OR schizoaffective OR bipolar OR mania* OR hypomania* OR hypomania* OR manic OR cyclothymic OR PTSD OR post-traumatic stress OR posttraumatic stress OR severe* mental* ill* OR serious* mental* ill* OR chronic* mental* ill* OR persistent* mental* ill*) or su(mental illness or schizophrenia or psychopathology or posttraumatic stress disorder or bipolar disorders or cyclothymia)	9,431
S8	ab(disabilit* OR disabled OR handicap*) or su(handicapped or physically handicapped)	8,327
S7	ab(aged OR aging OR frail OR old OR older OR senior* OR elderly OR middle-aged) or su(aging or elderly or middle aged adults)	30,467
S6	ab(rural-urban OR rural OR urban OR inner-city)or su(rural urban differences or urban rural differences or rural areas or urban areas)	12,811
S5	ab(religio*) or su(religions or Religious Cultural Groups)	4,550
S4	ab(women* OR female* OR gender* OR sex OR sex-based) or su(womens health care or working women or females or sexism or sex role attitudes or sexual inequality)	42,835
S3	ab(Socio-demographic* OR Sociodemographic* OR socioeconomic* OR socio-economic* OR SES OR socio-cultural* OR socio-cultural* OR poverty OR indigent OR low-income OR class OR classes OR disadvantaged) or su(socioeconomic factors or social background or social factors or sociocultural factors or sociodemographic factors or socioeconomic status or poverty or rural poverty or rural poverty or rural poverty or urban poverty or income inequality or social inequality or social class)	34,229
S2	ab(LGBT* OR lesbian* OR homosexual* OR gay OR gays OR bisexual* OR transgender* OR transsexual* OR sexual* orient*) or su(Lesbianism or bisexuality or homosexuality or transsexuality or homophobia)	5,254
S1	ab(Discriminat* OR Disparit* OR parity OR Inequal* OR Unequal OR equal OR Inequit* OR Equity OR equitable OR undertreat* OR under-treat* OR over-treat* OR over-treat* OR access OR accessible OR accessibility) or su(discrimination or racism or bias or prejudice or equality or inequality or access)	23,972

ClinicalTrials.gov

Date Searched: April 22, 2016

(veteran* OR VA OR Veterans Affairs OR VHA OR Veterans Health Administration OR VAMC) AND (discrimination OR discriminate OR discriminated OR disparity OR disparities OR parity OR Inequality OR inequalities OR unequal OR unequally OR inequity OR inequities OR equity OR equitable OR accessible OR accessibility OR prejudice OR prejudicial OR homophobia OR homophobic OR racism OR racist) | Adult, Senior | received from 01/01/2006 to 04/22/2016 = 96 results





APPENDIX B. TECHNICAL EXPERT PANEL AND PEER REVIEW COMMENTS/AUTHOR RESPONSES

TECHNICAL EXPERT PANEL

- · Leonard Egede, MD, MS
- · Jennifer Gierisch, PhD, MPH
- · Kenneth T. Jones, PhD, MSW
- · Sara J. Knight, PhD
- · Michelle Spoont, PhD
- · Donna Washington, MD, MPH
- · William B. Weeks, MD, PhD, MBA

PEER REVIEW COMMENTS AND AUTHOR RESPONSES

Question Text	Reviewer Number	Comment	Response
Are the objectives,	1	Yes	Thank you.
scope, and methods	2	Yes	Thank you.
for this review clearly described?	3	Yes	Thank you.
	4	Yes	Thank you.
Is there any indication	1	No	Thank you.
of bias in our	2	No	Thank you.
synthesis of the evidence?	3	No	Thank you.
	4	No	Thank you.
Are there any	1	No	
published or unpublished studies that we may have overlooked?	2	Yes - The following study includes a sub analyses focusing on utilization before and after care directive for transgender Vets - Kauth, M. R., Shipherd, J. C., Lindsay, J., Blosnich, J. R., Brown, G. R., Jones, K. T. (2014). Access to care for transgender veterans in the Veterans Health Administration: 2006–2013. American Journal of Public Health, 104(S4), S532-S534.	Thank you. We did look closely at this study, particularly because of the paucity of research examining the prevalence of health disparities in LGBT Veterans. Upon review, we determined that the study did not meet inclusion criteria based on lack comparison data.



	3	No	
	4	No	
Additional	1	Page 5, lines 29-33: Clarify that these are the 3 key questions	Thank you. We have added numbers for clarity.
suggestions or comments can be provided below. If	1	Page 7, lines 3-6; page 18 line 10 and figure: Discrepancy – 415 studies in text in multiple places, 455 in figure 2. Clarify if there is overlap with more than one key question addressed by some studies.	Thank you. We have changed Figure 2 to accurately reflect the total number of studies, with a note about studies addressing multiple key questions.
applicable, please indicate the page and line numbers from the draft report.	1	Page 7, line 52; page 35, line 30: What 3 disparity classifications are being referred to – are these the 3 key questions?	In the original draft, this referred to the classification of findings (disparity, no disparity, mixed/unclear). We have edited these sentences for clarity.
	1	Page 8, lines 7-9; page 35, lines 43-45: "Missing completely were studies designed to address disparities related to LGBT identify" ADD ", and studies were sparse in other areas, <i>eg</i> , interventions to address racial/ethnic, sex, and disability-associated disparities."	Added, thank you.
	1	Page 9, line 40: Is citation 4 a VA ESP evidence brief? Please add complete details to the citation listing.	Yes, it is an evidence brief. Thank you. We have updated the reference.
	1	Page 9, line 49: Citation 5 is not the direct source of the statistic that is cited. I suggest substituting for citation 5 the report or website this is quoted in the Study of Barriers to Care for Women Veterans report (it likely comes from the VetPop population projections).	Thank you. We have updated the report to reflect VetPop2014 projections published in the NCVAS February 2017 Women Veterans Report.
	1	Page 11, lines 38-41: Labelling the key questions will make it easier to follow.	We have added numbers to improve readability.
	1	Page 12, lines 23-34: Some studies may describe previously unstudied disparities (1st gen) and also examine mediating factors (2nd gen). How are these studies categorized? If categorized as 2nd gen, then a limitation of this evidence map is that those studies do not contribute to key question 1, and that limitation should be added.	We included all studies meeting inclusion criteria that provided data on the prevalence of health disparities (1st gen) for KQ1, regardless of whether they also examined mediating factors (2nd gen). We have added the following statement to clarify: Some studies may fall into more than one generational category. In these cases, only the data relevant to the key questions in this report were extracted.
	1	Page 13: It seems that the "2nd" and "3rd" circles should be in-line with the arrows containing "KQ 3" and "KQs 2 and 3", respectively.	Thank you. We have made these edits.
	1	Pages 13 & 28: "patient-provider" is a mediating factor in the figure 1 analytic framework, but it is missing as a category in the figure 10 intervention evidence map. That category should be added to the evidence map so that it is clear that there are no studies that fit in that category (assuming that is the case). If those studies are categorized in a different way in the map, then a footnote should be added to the analytic framework specifying where to find those studies.	For KQ2, the intervention categories we mapped were not intended to align directly with the types of mediating factors in the analytic framework. Instead, our map is organized by the focus of the intervention. This allowed us to highlight technology interventions.

	Page 16, table 2: Study sites – Clarify how national samples (eg, BRFSS, SHEP) are categorized. Sample size – this scoring biases against studies of small populations within VA (eg, certain race groups and women). That bias should be explicitly stated.	Thank you. We edited the language in Table 2 to reflect one point for multi-site studies and data from national samples. With regard to bias, you are correct that if we were using sample size as a measure of confidence across populations, small samples would be at a disadvantage. However, our confidence scores are presented in a way that they are only relevant within each population (i.e., for each population, including each racial and ethnic group, we present separate tables with study-level confidence scores, and maps with mean confidence scores represented by bubble size by outcome type/finding). In addition, we prioritized conveying the relative differences, rather than the absolute sizes. To clarify, we have added a statement in our discussion/limitations.
1	Page 32, table 5: Other than the first 2 rows, the studies appear to be listed alphabetically by title. The table would be much more useful if studies were ordered by disparity type, with studies addressing more than one disparity type grouped together at either the top or bottom of the table.	Thank you. We have re-organized the table based on your suggestion.
2	Fine job to the authors! Thank you for the opportunity to review Prevalence of and Interventions to Reduce Disparities in Vulnerable Populations within the VA: A Map of the Evidence. I agree with the report's authors in that this product sheds a light on available disparity research and areas ripe for action by VA researchers, program offices, and stakeholders. I offer several comments for consideration. However, and because a lot of the report focuses on maps, I do have specific comments regarding the maps. Visually, I think it is important to list the mean confidence level in the bubbles. Additionally, I am curious about studies classified as mixed/unclear. This may be misleading and I give an example of a study that I am familiar with that was included in the study. I am available to provide additional details as needed.	Thank you.
2	Page 5 Line 8 - The use of the term "diverse" is broad. Suggest qualifying diverse in terms in race, gender, etc. to bring additional focus that health equity involves addressing issues for groups that have experience inequalities and inequities, historical and contemporary injustices, and other types of marginalization.	Thank you. We have revised the introductory paragraph to be more specific.
2	Page 5 Line 14 - Suggest referencing the VHA Health Equity Action Plan as it outlines VHA's strategic plan to eliminate health disparities/achieve health equity specifically.	Thank you. The introductions of both the Executive Summary and the Evidence Report now refer to the VHA Health Equity Plan.

	Page 5 Line 22 - I would reference partnering with the nominating partner (OHE). For example, other ESPs included the following language: In order to guide future research and policy decisions for the VA, the VA Office of Heath Equity partnered with the Evidence-based Synthesis Program (ESP)	Thank you. Yes, absolutely. We have edited the statement accordingly.
2	Page 5 Line 23 - Modify to "health disparities affecting vulnerable Veterans"	Thank you. We have added "vulnerable" to this sentence.
2	Page 5 Line 49 - Suggest changing "all" to "select" as the review does not capture "all Veteran populations for whom a health disparity might exist."	We have changed "all" to "select."
2	Line 6 Line 12 - Consider alternate word other than "pearled."	We have changed "pearled" to "manually searched."
2	Page 6 Line 45 - Was a threshold used for the number that had to be in agreement? For example, if 90% of the findings are in agreement classifying the study as mixed may cause undue confusion about the evidence in the article.	No, we did not use a threshold for agreement. Because we classified studies into outcome categories (i.e., utilization, quality, and patient health) a single study may have provided data for more than one category. For example, a hypothetical study may have found no evidence of a disparity in utilization, but may have found evidence of a disparity in the quality of care. Within each outcome category, given the range of clinical areas and the vast number of studies, we were unable to extract the amount of data required to make clinically informed judgements for each study, and did not want to arbitrary cutoffs based on percentages which may be misleading (for example, no disparity may have been identified for the vast majority of outcomes examined, but was identified for the primary outcome of interest). In general, if possible, we aligned our finding with findings of the primary outcomes. However, if a study had multiple primary outcomes of interest (eg, a study of Veterans with diabetes may examine HbA1c testing, HbA1c control, blood pressure testing, blood pressure control, LDL-C testing, LDL-C control), we classified the finding as mixed/unclear if any disagreement existed.
2	Page 7 Line 8 - Suggest restating Key Question for those who may only read the executive summary.	Thank you. We have added the key questions to this section.
2	Page 7 Line 14 - What about military era, SES or any other target populations that not included?	Thank you. Instead of adding additional text outlining our findings for each population, we have added maps/figures.
2	Page 7 Line 36 - Suggest restating this sentence.	Thank you. We have restated this sentence for clarity.
	Page 7 Line 59 - This paragraph doesn't reflect what is stated in the prior paragraph. Suggest adding Veterans with memberships in multiple vulnerable groups (although the maps may not convey this fully).	Thank you. We have restated these paragraphs.
2	Page 8 Line 25 - Strike "of the" in "They inform of the areas"	Thank you, "of the" has been removed.

2 Page 9 Line 3 - Aforementioned comments in Executive Summary apto ongoing section as well.	Thank you. Where applicable, we have applied previous comments to the full report.
2 Page 9 Line 50 - Spell out OEF/OIF if first time used.	Thank you, we have corrected this.
Page 10 Line 26 - Strike Operation Enduring Freedom, Operation Irac Freedom, and the parens before and after OEF and OIF. OEF and OIF previously used. See prior comment.	Thank you, we have corrected this.
Page 11 Line 27 - I recommend including the nominating partner. Oth reviews have included the following language"In order to guide futures research and policy decisions for the VA, the VA Office of Heath Equipartnered with the Evidence-based Synthesis Program (ESP)"	re recommended language.
2 Page 12 Line 6 - The topic was developed in collaboration with VHA Office of Health Equity. I would mention that.	Thank you. We apologize for this oversight. We have added reference to the Office of Health Equity to the Topic Development section of Methods.
2 Page 13 Line 23 - Are the Veteran populations listed according to son order? I'd suggest listing alphabetically or according to evidence of disparity according to key questions.	e Thank you. We have alphabetized the list.
2 Page 14 Line 38 - Identify stakeholder	We have changed "our stakeholder" to "Dr. Uchendu."
Page 16 Line 3 - Is there a citation to support this approach?	Unfortunately, there is not. Previous evidence maps have focused largely on systematic reviews, and have reported the quality ratings assigned by those reviews. Because we examined over 400 primary studies, we were unable to, due to time constraints, perform a formal evaluation of the quality of evidence. We chose these variables to represent a rough estimate of confidence.
Page 20 Line 7 - LGB and Transgender are separate but I believe in al other prior cases LGBT studies were lumped together. Should these be combined?	

2	Page 21 Line 20 - I am not sure but I think the bubbles, visually, would	Thank you. We considered including confidence estimates on
	be easier to understand if the confidence level (number) was included in each bubble.	the maps. We decided not to include the numerical values, considering that the bubbles represent mean confidence estimates, that the differences between bubbles on most maps were relatively small (and were noticeable when large), and we did not want to add potentially distracting visual information. Study-level confidence estimates are provided for each map (Appendices E-R).
2	Page 162 Line 45 - Study found disparities in all 10 mental health diagnoses and 14/17 medical diagnoses. I point this out as an example of how the "mixed/unclear" category can be misleading for studies with multiple outcomes.	Yes, this is a good example. This particular study examined outcomes related to utilization, quality, and health outcomes. We classified diagnoses as health outcomes, and did determine that the findings were "mixed/unclear." As mentioned above, we tried to align our determination with primary outcomes, and we tried to, if possible, base our determination on the results authors chose to highlight in the abstract. This particular study's abstract stated, "Multivariate analyses found few differences between homeless and non-homeless ED users on the medical conditions examined, but homeless ED users were more likely to have been diagnosed with a drug use disorderalcohol use disorder, or schizophrenia in the past year. We determined that the findings were mixed, given the presence of disparities related to substance use disorders and schizophrenia, but few differences in medical conditions.
3	The authors have done a very impressive job bringing together an enormous number of studies to address these important Key Questions. The review is well organized, straightforward, and easy to follow. The evidence maps are very well done and convey information clearly. There are some minor stylistic issues that would make the report a bit easier to follow, and some conceptual issues of more significant concern.	Thank you.
3	In the executive summary would be helpful if the Key Questions were clearly laid out for those readers who will not read the full-length report. Although there is a brief mention of how authors defined study outcome categories of "utilization", "quality", and "health outcome", a more detailed explanation of these terms would help the reader better understand their classification system, and to ascertain the evidence available in each area. Additionally, briefly providing those definitions with each map would allow the reader to continue through the report without having to go back and forth.	Thank you. To better highlight the key questions in the executive summary, we have added numbers to the introduction, and included each key question in full in the results section. In addition, we have added examples to expand our description of our study outcome categories, and include the statement, "Quality of care studies included processes of care, intermediate outcomes, and patient evaluations of care" in the footer of each relevant map.

Health Disparities in Veterans: A N	nap of the Evidence	Evidence-based Synthesis Program
3	It is unclear what is meant by some statements, particularly those later in the report. For example, the statement, "Mean confidence estimates for African American/Black Veterans and to a certain extent Hispanic/Latino Veterans, were lower than for other groups, given a much larger literature base, and regression toward the mean," seems to include several ideas that might be more clear if teased apart or rephrased.	Thank you. We have rephrased this statement for clarity.
3	There are 3 conceptual issues that the authors should consider. First, by reporting study authors' conclusions regarding the presence or absence of a disparity, the authors are tacitly agreeing with the studies' findings. While it may be tempting to provide policy makers with quick summaries of the literature, providing a "rough estimate of confidence for each study" gives the impression that study quality is evaluated and that a firm conclusion exists when this is not the case. Factors that could impact determinations of the presence or absence of a disparity include appropriateness of confounders, biases in sampling, quality and appropriateness of the outcome measures used, and types of analyses and adjustments employed. These limitations are not trivial and should be acknowledged.	Thank you. Although we made our own determinations of whether study findings represented a disparity, you are absolutely correct that we are taking studies on face value, without formal evaluations of study quality. Our intention was never that our findings be used as a basis from which to guide policy, but instead, the hope is that it will serve a tool used to inform future research. We have edited our conclusion, with more emphasis on this point.
3	Second, in addition to ignoring limitations of the "rough confidence estimate", the evidence maps for Key Question 1 do not consider whether a statistically significant finding reflects a minimally important difference or whether an or insignificant finding occurs due to insufficient power. For example, Appendix I presents the Evidence Map for Hawaiian and Pacific Islander Veterans. The absence of findings is most likely due to the fact that the numbers of Veterans identifying as HPI are very low, even in large scale studies. This is particularly problematic in studies in which outcomes are low frequency events. Given that this is a very understudied group of Veterans, and it seems premature to convey the impression that no disparities exist for these groups (or any other). This should also be acknowledged in a more detailed limitations section, but perhaps summarizing studies identified for Key Question 1 in a manner similar as was done for Key Question 2 would be more appropriate.	Thank you. You are absolutely correct that findings of no difference in populations such as Native Hawaiians, may be due to a lack of statistical power. We have included a statement to this point in the body of the report, as well as in the discussion, and included a call for targeted research examining these smaller groups. With regard to summarizing Key Question 1 in a manner more similar to Key Question 2 We identified 358 studies for Key Question 1, and 64 studies for Key Question 2. The goal of Key Question 1 was to provide an overview of the prevalence of disparities, and the studies examining disparities, for a broad range of populations. Instead of providing study and outcomelevel detail for each population, which would have dramatically increased the length of the report, we focused on largest populations within the body of the report, and provided maps and tables for all populations in the appendices. In addition, the 2 questions were very different. For Key Question 2, the focus was the interventions designed to mitigate disparities; thus, we ware able to organize our results by type of intervention.

were able to organize our results by type of intervention. However, for Key Question 1, the focus was prevalence. Given that the mechanisms through which disparities occur are likely

different by Veteran population, we chose to organize our maps and our findings by population, rather than by type of outcome.



3	Finally, the authors appropriately note the paucity of studies evaluating possible disparities for LGBT Veterans. However, numerous understudied areas exist that are not acknowledged. For example, despite numerous studies examining lung, prostate and colorectal cancers, none evaluated possible disparities in the prevalence, treatment or outcomes of Veterans with breast cancer or melanoma. Moreover, there is an absence of studies on subgroups of Veteran populations of interest (e.g, Asian women veterans). Clearly, it is unreasonable to expect that all areas in which there is limited or no information will be mentioned; however, it would seem reasonable to acknowledge that the current evidence base is more limited than is suggested by the authors.	Thank you. Due to the number of studies we identified and our time limitations, we broadly categorized studies by clinical area, but did not examine the frequencies of specific conditions. Similarly, we did not have the bandwidth to examine disparities related to the intersecting identities of Veterans belonging to multiple vulnerable populations. The maps presented here are meant to provide a high-level overview, and to inform future research, including systematic reviews. Future population specific systematic reviews (women) should include an examination of both subgroups of interest (eg, racial/ethnic minorities, sexual orientation, age, etc.) and clinical areas. We have added these limitations and recommendations to the report.
3	The findings for Key Question 2 are concise and well written. This section has similar limitations as the section covering Key Question 1. The results of Key Question 3 are clearly presented and well summarized. This report will be extremely helpful for policy makers in ORD.	Thank you.
4	The report is very good. It was a big undertaking, and the authors should be commended on their work.	Thank you.
4	There are a couple of typos in the executive summary (an additional space in line 10, page 7; 'studies' repeated in line 16, page 7).	Thank you, we have corrected these errors.
4	There are 2 aspects I'd suggest adding, if only in the conclusions section. First would be some kind of context. While it is true that most studies on disparities have evaluated race and gender and rurality/distance to care, these probably represent a relatively high proportion of minorities. It would be helpful to know the prevalence of the LGBT population in the veteran population to be able to contextualize the degree to which studies addressing potential disparities therein might be feasible to do.	Thank you. You are correct. We have added LGBT Veteran estimates to the introduction/background. In addition, we have added a statement to the conclusion referencing both the small number of LGBT Veterans and the Don't Ask Don't Tell Repeal Act, which took effect midway through our search period.
4	Second, it may be that VA disparities are offset or worsened by non-VA care (where most veterans - even VA users - get healthcare. For instance, we found that minority VA enrollees who used private sector care for CABG went to lower quality private sector hospitals, even though higher quality ones were frequently closer to where they lived (Weeks WB, Fisher ES. Characteristics of VA patients who use low quality private sector CABG centers in New York. Medical Care Research and Review 2007; 64(6):691-705. PMID: 17878291.)	Thank you. We have added a statement that we did not stratify or analyze studies by site of care; thus, are unable to differentiate between care received at the VHA and the private sector. In addition, we have included a statement emphasizing the need for future research examining disparities by site of care.

APPENDIX C. STUDY SELECTION

Inclusion Criteria 1. Language: Is the full text of the article in English? 2. Population: Are the participants exclusively Veterans/at a VA Medical Center? 3. Study Design: Is the study original research, a systematic review or meta-analysis? 4. Comparator: The study's primary comparison is populations/groups for whom a disparity may exist (eg, race/ethnicity, gender, LGBT, age, mental illness, physical or cognitive disability, geographic location, era of military service, etc.)? 5. Outcomes: Does the study report one or more of the following outcomes: utilization, quality (ie, patient outcomes [eg, mortality, morbidity], intermediate/process of care measures, patient evaluations of care, direct observation [eg, communication patterns], other [eg, medication adherence, health education, etc.? Mediators (ie, system level [eg, distribution of services], provider level [eg, racial bias], patient level [eg, trust], provider-patient level [eg, communication]) without an accompanying utilization, quality, intermediate/process of care, patient evaluations of care, direct observation, other outcome of interest are excluded. 6. Intervention: Does the study include interventions that were designed specifically for, or are being specifically used to reduce disparities, or examine mediators associated with health disparities for Veterans?

Key Questions

- KQ1. For what groups/populations, and in which clinical areas are health and healthcare disparities prevalent within the VHA?
- KQ2. What are the effects of interventions implemented within the VHA to reduce health disparities?
- KQ3. What research projects have been funded by the VA Office of Research and Development (ORD) to address any of the components in the other key questions from 2010 to present?



APPENDIX D. KEY QUESTION 1 STUDY DISTRIBUTION BY CLINICAL AREA AND CATEGORY

Mental health represented the most widely studied clinical area, followed by cardiovascular disease, cancer, and diabetes. Most of the studies in cardiovascular disease (69.2%), cancer (76.3%), and diabetes (63.3%) reported quality of care outcomes. The table below shows the distribution of studies by clinical area and outcome category.

Table. Distribution of Studies by Clinical Area and Outcome Category

Clinical area	Total studies ^a N (%) ^b	Utilization N (%) ^c	Quality N (%) ^c	Health Outcome N (%) ^c
Mental health	100 (27.6)	35 (35.0)	36 (36.0)	48 (48.0)
Cardiovascular	52 (14.4)	4 (7.7)	36 (69.2)	21 (40.4)
Cancer	38 (10.5)	2 (5.3)	29 (76.3)	18 (47.4)
Diabetes	30 (8.3)	2 (6.7)	19 (63.3)	12 (40.0)
Pain	19 (5.2)	5 (26.3)	10 (52.6)	7 (36.8)
Utilization	14 (3.9)	12 (85.7)	2 (14.3)	2 (14.3)
Women's health	14 (3.9)	5 (35.7)	6 (42.9)	4 (28.6)
Preventive and ambulatory care	12 (3.3)	4 (33.3)	8 (66.7)	
General health	10 (2.8)	3 (30.0)	7 (70.0)	4 (40.0)
Hepatitis C	8 (2.2)	1 (12.5)	6 (75.0)	4 (50.0)
HIV	7 (1.9)	2 (28.6)	2 (28.6)	4 (57.1)
Geriatrics, Prescribing	6 (1.7)		6 (100.0)	
Renal	6 (1.7)		1 (16.7)	5 (83.3)
Surgery	6 (1.7)	2 (33.3)	1 (16.7)	4 (66.7)
Dementia	5 (1.4)	1 (20.0)	3 (60.0)	2 (40.0)
Inpatient care	4 (1.1)	1 (25.0)	3 (75.0)	
Physical & mental health status	4 (1.1)			4 (100.0)
Pneumonia	4 (1.1)	1 (25.0)	1 (25.0)	4 (100.0)
End-of-life care	3 (0.8)		3 (100.0)	
Quality of life, health-related	3 (0.8)			3 (100.0)
Traumatic brain injury	3 (0.8)	2 (66.7)		2 (66.7)
Access	2 (0.6)	2 (100.0)		
Chronic disease	2 (0.6)			1 (100.0)
Chronic obstructive pulmonary disease	2 (0.6)		1 (50.0)	1 (50.0)
Disability	2 (0.6)		2 (100.0)	
Mortality	2 (0.6)			2 (100.0)
Smoking cessation	2 (0.6)		2 (100.0)	
Clinical pharmacy services	1 (0.3)	1 (100.0)		
Dental	1 (0.3)		1 (100.0)	
Epilepsy	1 (0.3)		1 (100.0)	
Gastroenterology	1 (0.3)		1 (100.0)	
Obstructive sleep apnea	1 (0.3)		1 (100.0)	
Prosthetic care	1 (0.3)		1 (100.0)	
Sleep	1 (0.3)		1 (100.0)	
Transplantation	1 (0.3)		1 (100.0)	1 (100.0)
Varices care	1 (0.3)		1 (100.0)	

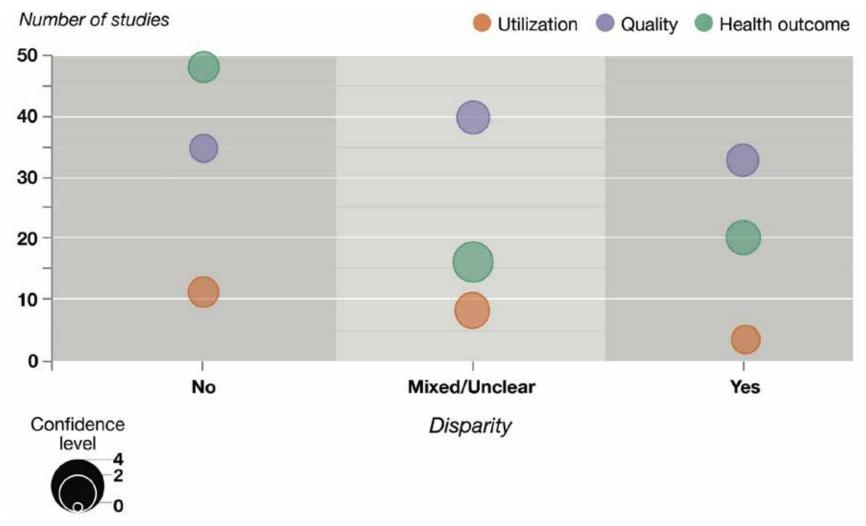
Venous thromboembolism	1 (0.3)		1 (100.0)	1 (100.0)
Vitamin D levels	1 (0.3)	1 (100.0)	1 (100.0)	
Wound care	1 (0.3)	1 (100.0)		1 (100.0)

^a Ten studies were represented in more than one clinical area. ^b Percent of total included studies (N=362).

^c Percent of total studies in clinical area. Some studies reported outcomes in multiple categories.

APPENDIX E. HEALTH DISPARITIES BY RACE/ETHNICITY – AFRICAN AMERICAN/BLACK

Evidence Map. Health Disparities in Veterans by Race/Ethnicity – African American/Black



Legend: The bubble plot shows the number of studies identified (y-axis) that provided evidence of no disparity, mixed or unclear findings, or a disparity (x-axis) for each outcome category (utilization, quality, patient health outcomes). Quality of care studies included processes of care, intermediate outcomes, and patient evaluations of care. Bubble size represents the mean confidence score, with a range of -1 to 4.



Table. Health Disparities in Veterans by Race/Ethnicity – African American/Black

Author, Year: Title	Clinical area	Total N	Category	Outcomes	Disparity	Confi- dence
Agarwal, 2008: Competing risk factor analysis of end-stage renal disease and mortality in chronic kidney disease ⁷⁰	Renal disease	220	Health Outcome	End-stage renal disease, mortality	Mixed/ Unclear	1
Allott, 2014: Racial differences in adipose tissue distribution and risk of aggressive prostate cancer among men undergoing radiotherapy ⁷¹	Cancer (prostate)	308	Quality	Relationship between visceral obesity and prostate cancer	Yes	0
Alston, 2014: Assistive technology and Veterans with severe disabilities: examining the relationships among race, personal factors, medical support, income support, and use ⁷²	Disability	16370	Quality	Use of assistive technology by disabled Veterans	Yes	2
Arora, 2012: The MDRD equation underestimates the prevalence of CKD among blacks and overestimates the prevalence of CKD among whites compared to the CKD-EPI equation: a retrospective cohort study ⁷³	Renal	97451	Health Outcome	Mean estimated glomerular filtration rate at first serum creatinine	No	3
Aujesky, 2007: African American race was associated with an increased risk of complications following venous thromboembolism ⁷⁴	Venous thromboembolism	168	Quality	Processes of care, the time to administration of heparin after the diagnosis, and whether heparin therapy was initiated empirically before the diagnosis was objectively confirmed	No	1
			Health Outcome	Mortality, recurrent venous thromboembolism, major bleeding	Yes	1
Axon, 2011: Racial and ethnic differences in longitudinal blood pressure control in Veterans with type 2 diabetes mellitus ⁷⁵	Diabetes	5319	Quality	Proportion of patients with controlled blood pressure	Yes	0
Ayotte, 2010: Race differences in cardiac catheterization: the role of social contextual variables ⁷⁶	Cardiovascular disease	237	Quality	Access to care	No	2
Backus, 2014: Impact of race/ethnicity and gender on HCV screening and prevalence	HCV	5500392	Quality	HCV screening rates	Mixed/ Unclear	2
among US Veterans in Department of Veterans Affairs care ⁷⁷			Health Outcome	HCV prevalence	Yes	2
Banerjea, 2007: Chronic illness with complexities: Mental illness and substance use among Veteran clinic users with diabetes ⁷⁸	Diabetes, co- occurring substance use and mental	485893	Health Outcome	Mental health status, substance use disorder, combined mental health and substance use disorder, access to care,	Mixed/ Unclear	3



Author, Year: Title	Clinical area	Total N	Category	Outcomes	Disparity	Confi- dence
	health disorders in patients with diabetes			and diabetes-related health complications		
Banerjea, 2009: Mental illness and substance use disorders among women Veterans with diabetes ⁷⁹	Mental health in women with diabetes	14984	Health Outcome	Serious mental illness and/or substance use disorder diagnoses	No	2
Banez, 2009: Race and time from diagnosis to radical prostatectomy: does equal access mean equal timely access to the operating room?Results from the SEARCH database ⁸⁰	Cancer (prostate)	1532	Quality	Time between biopsy and radical prostatectomy	No	1
Bean-Mayberry, 2009: Does sex influence immunization status for influenza and pneumonia in older Veterans ⁸¹	Preventive care (immunization status)	48424	Quality	Receipt of influenza immunization in the prior influenza season and receipt of pneumonia immunization ever	Yes	2
Bierman, 2007: Sex differences in inappropriate prescribing among elderly Veterans ⁸²	Geriatrics, prescribing	965756	Quality	Zhan criteria for inappropriate prescribing for older adults	No	3
Boehmer, 2016: Dental care in an equal access system valuing equity: Are there racial disparities? ⁸³	Dental	71315	Quality	Receipt of root canal versus extraction	Yes	1
Borrero, 2012: Contraceptive care in the VA health care system ⁸⁴	Women's health (contraceptive care)	103950	Quality	Receipt and type of contraception	Yes	3
Borrero, 2013: Adherence to hormonal contraception among women Veterans: differences by race/ethnicity and contraceptive supply ⁸⁵	Women's health (contraceptive care)	6946	Health Outcome	Adherence to hormonal contraceptive medication	No	1
Braun, 2008: Racial and ethnic differences in the treatment of seriously ill patients: a comparison of African-American, Caucasian and Hispanic Veterans ⁸⁶	Inpatient/acute care, elderly	166059	Quality	Use of life-sustaining treatment (resuscitation, mechanical ventilation, intensive care unit, enteral nutrition, transfusion)	Mixed/ Unclear	3
Bravata, 2008: Racial disparities in blood pressure management among stroke patients ⁸⁷	Cardiovascular (stroke)	287	Quality	Blood pressure control	No	0
Buchanan, 2014: The quality of care provided to patients with varices in the department of Veterans Affairs ⁸⁸	Varices-related care	550	Quality	Rate of meeting specified quality indicators for varices-related care	No	1
Burgess, 2011: Presence and correlates of racial disparities in adherence to colorectal cancer screening guidelines ⁸⁹	Cancer (colorectal)	2115	Quality	Screening adherence	No	1
Burgess, 2011: Presence and correlates of racial	Pain	261448	Quality	Screening for pain	Yes	3



Author, Year: Title	Clinical area	Total N	Category	Outcomes	Disparity	Confi- dence
disparities in pain management ⁹⁰						
Burgess, 2013: A national study of racial differences in pain screening rates in the VA health care system ⁹¹	Pain	245504	Quality	Pain screening	Yes	3
Burgess, 2014: Racial differences in prescription of opioid analgesics for chronic noncancer pain in a national sample of Veterans ⁹²	Pain (arthritis and pain management)	99903	Quality	Receipt of any opioid prescription	Mixed/ Unclear	2
Butt, 2006: Rates and predictors of hepatitis C virus treatment in HCV-HIV-coinfected subjects ⁹³	HCV, HIV	6502	Quality	Prescribed treatment for HCV	Yes	1
Cannon, 2009: Use of mechanical and noninvasive ventilation in black and white chronic obstructive pulmonary disease patients within the Veterans Administration health care system ⁹⁴	Inpatient/acute care	40498	Quality	Use of mechanical ventilation and noninvasive ventilation	Mixed/ Unclear	2
C'De Baca, 2014: Ethnic differences in personality disorder patterns among women Veterans diagnosed with PTSD ⁹⁵	Mental health (personality disorders)	260	Health Outcome	Personality Disorder diagnosis	Yes	0
Cecere, 2012: Adherence to long-acting inhaled therapies among patients with chronic obstructive pulmonary disease (COPD) ⁹⁶	Chronic obstructive pulmonary disease	376	Quality	Medication adherence	Yes	2
Chapko, 2013: Hepatitis C antiviral treatment rates: Understanding racial disparities ⁹⁷	HCV treatment	118	Quality	Decision to start antiviral treatment, likelihood of recommending imaging, patient satisfaction/concerns	Mixed/ Unclear	1
Cheng, 2012: Lower use of carotid artery imaging at minority-serving hospitals ⁹⁸	Cardiovascular disease	2162	Quality	Receipt of carotid artery imaging 12 months prior and 2 months post-hospital admission for ischemic stroke	Mixed/ Unclear	1
Choi, 2007: Racial differences in end-stage renal disease rates in HIV infection versus diabetes ⁹⁹	HIV	2015891	Health Outcome	Progression to end-stage renal disease	Yes	3
Choi, 2009: White/black racial differences in risk of end-stage renal disease and death ¹⁰⁰	Renal (end-stage renal disease)	2015891	Health Outcome	Progression to end-stage renal disease, time to death, rates of change in estimated glomerular filtration rate	Yes	3
Cone, 2011: Demographic determinants of response to statin medications ¹⁰¹	Cardiovascular (coronary artery disease)	5191	Quality	Achieving goal of LDL-C <100	No	0

Author, Year: Title	Clinical area	Total N	Category	Outcomes	Disparity	Confi- dence
Copeland, 2008: Treatment adherence and illness insight in Veterans with bipolar disorder ¹⁰²	Mental health	435	Quality	Medication adherence	Yes	0
Copeland, 2011: Ethnicity and race variations in receipt of surgery among Veterans with and without depression ¹⁰³	Surgery, mental health (depression)	309068	Quality	Surgery	Mixed/ Unclear	3
Copeland, 2014: Prevalence of suicidality among Hispanic and African American Veterans following surgery ¹⁰⁴	Mental health, surgery (organ, bone or joint, cancers, vascular, and amputations)	89995	Health Outcome	Diagnosis of suicidal behavior or ideation	Yes	2
Curran, 2009: Individual and program predictors of attrition from VA substance use treatment 105	Mental health (substance use disorder)	8064	Quality	Rates of attrition	No	1
Dahodwala, 2011: Delayed Parkinson's disease diagnosis among African-Americans: the role of reporting of disability ¹⁰⁶	Dementia, Parkinson's disease	74	Quality	Stage of Parkinson's disease at which patients presented for care	No	0
Daskivich, 2015: Racial parity in tumor burden,	Cancer (prostate)	1258	Quality	Tumor risk, Gleason score, stage	No	1
treatment choice and survival outcomes in men with prostate cancer in the VA healthcare system ¹⁰⁷			Health Outcome	Prostate cancer mortality	No	1
Deswal, 2006: Racial variations in quality of	Cardiovascular	18611	Utilization	Heart failure-caused hospitalization	Yes	2
care and outcomes in an ambulatory heart failure cohort ¹⁰⁸	(heart failure)		Quality	Quality of care (documentation of left ventricular ejection fraction, appropriate prescription of angiotensin-converting enzyme inhibitors and beta-blockers, or if intolerant, angiotensin receptor blockers or hydralazine and nitrates among patients intolerant)	Mixed/ Unclear	2
			Health Outcome	1-year mortality	No	2
Dismuke, 2016: Racial/ethnic disparities in VA services utilization as a partial pathway to	TBI	14960	Utilization	Number of rehabilitation, neurology, and TBI visits	No	2
mortality differentials among Veterans diagnosed with TBI ¹⁰⁹			Health Outcome	Mortality	No	2
Dobscha, 2009: Associations between race and ethnicity and treatment for chronic pain in the VA ¹¹⁰	Pain (chronic)	255522	Utilization	Veterans Rand Health Survey-12, question on receipt of treatment for chronic pain in past year	Mixed/ Unclear	3
			Quality	Veterans Rand Health Survey-12,	Yes	3



Author, Year: Title	Clinical area	Total N	Category	Outcomes	Disparity	Confi- dence
				question on effectiveness of chronic pain care		
Duffy, 2012: Risk of smoking and receipt of cessation services among Veterans with mental disorders ¹¹¹	Smoking cessation	224193	Quality	Physician advised quitting, physician recommended medication, physician discussed quitting methods	Yes	3
Egede, 2010: Longitudinal differences in glycemic control by race/ethnicity among Veterans with type 2 diabetes ¹¹²	Diabetes	8813	Quality	Mean change in hemoglobin A1c, odds of poor control of hemoglobin A1c (<80%)	Yes	0
Egede, 2011: Longitudinal ethnic differences in multiple cardiovascular risk factor control in a cohort of US adults with diabetes ¹¹³	Cardiovascular disease, diabetes	11203	Quality	Cardiovascular risk factor control (glycemic, blood pressure, LDL-C)	Yes	1
Egede, 2011: Regional, geographic, and ethnic differences in medication adherence among adults with type 2 diabetes ¹¹⁴	Diabetes	690968	Quality	Medication adherence	Yes	3
Egede, 2011: Regional, geographic, and racial/ethnic variation in glycemic control in a national sample of Veterans with diabetes ¹¹⁵	Diabetes	690968	Quality	Hemoglobin A1c level, poor control of hemoglobin A1c (<80%)	Yes	3
Egede, 2012: Racial/ethnic disparities in mortality risk among US Veterans with traumatic brain injury ¹¹⁶	TBI	14690	Health Outcome	Mortality	No	2
Egede, 2013: Differential impact of longitudinal medication non-adherence on mortality by race/ethnicity among Veterans with diabetes ¹¹⁷	Diabetes	629563	Health Outcome	Medication nonadherence-associated mortality	No	3
Ellis, 2009: Racial/ethnic differences in stroke mortality in Veterans ¹¹⁸	Cardiovascular (stroke)	4115	Health Outcome	All-cause mortality	Yes	0
Ellis, 2010: Racial/ethnic disparities in poststroke outpatient rehabilitation among Veterans ¹¹⁹	Cardiovascular (stroke), rehabilitative care	4115	Quality	Receipt of physical therapy, occupational therapy evaluations, visits and procedures	No	0
Ellis, 2013: Factors associated with delays in seeking treatment for stroke care in Veterans ¹²⁰	Cardiovascular (stroke)	100	Utilization	Delay in seeking care for treatment for stroke care	Yes	0
El-Serag, 2014: Racial differences in the progression to cirrhosis and hepatocellular carcinoma in HCV-infected Veterans ¹²¹	HCV, cancer (liver)	149407	Health Outcome	Risk of cirrhosis or hepatocellular cancer	No	3
Fischer, 2007: Lack of ethnic differences in end-of-life care in the Veterans Health Administration ¹²²	End-of-life (palliative) care	217	Quality	Receipt of palliative care measures (advanced directive discussions, treatment of pain if present, symptom-directed plan, do-not-resuscitate orders)	No	0

Author, Year: Title	Clinical area	Total N	Category	Outcomes	Disparity	Confi- dence
Fischer, 2008: Longitudinal patterns of health	Mental health	164150	Utilization	Retention in VHA care	Yes	3
system retention among Veterans with schizophrenia or bipolar disorder ¹²³	(serious mental illness)		Health Outcome	5-year survival	No	3
Fisher, 2006: Barriers to full colon evaluation for a positive fecal occult blood test ¹²⁴	Cancer (colorectal)	538	Quality	Full colon evaluation	No	0
Frei, 2010: Disparities of care for African-	Pneumonia	40878	Utilization	Length of hospital stay	No	2
Americans and Caucasians with community-acquired pneumonia: a retrospective cohort			Quality	Antibiotic prescribing, pneumonia processes of care	No	2
study ¹²⁵			Health Outcome	30-day mortality	No	2
Gaines, 2014: The association between race and prostate cancer risk on initial biopsy in an equal access, multiethnic cohort ¹²⁶	Cancer (prostate)	887	Health Outcome	Prostate cancer risk on initial biopsy and prostate cancer grade	Yes	0
Ganti, 2014: Association between race and	Cancer	82414	Utilization	Received treatment	Yes	1
survival of patients with non-small-cell lung			Quality	Stage-appropriate treatment	Yes	1
cancer in the United States Veteran Affairs population ¹²⁷			Health Outcome	Mortality	No	1
Garrido, 2014: Benzodiazepine and sedative- hypnotic use among older seriously Ill Veterans: choosing wisely? ¹²⁸	Geriatrics, prescribing	222	Quality	Potentially inappropriate use of benzodiazepines or other sedative-hypnotics	No	0
Gebregziabher, 2011: Using quantile regression to investigate racial disparities in medication non-adherence ¹²⁹	Diabetes	11272	Quality	Medication adherence	Yes	1
Gerber, 2015: Hormone therapy use in women Veterans accessing Veterans Health Administration care: a national cross-sectional study ¹³⁰	Women's health (hormone therapy)	157195	Quality	Prescription of hormone therapy	No	3
Giordano, 2006: Is there a race-based disparity in the survival of Veterans with HIV? ¹³¹	HIV	5945	Health Outcome	Overall survival, hospital mortality (death during hospitalization or within 30 days of discharge), long-term survival (proportion who survived >30 days post-discharge)	No	1
Goldstein, 2014: Heart matters: Gender and racial differences cardiovascular disease risk factor control among Veterans ¹³²	Cardiovascular disease	24965	Quality	Measures of blood pressure, LDL-C values, hemoglobin A1c levels	Mixed/ Unclear	2
Gordon, 2006: Racial differences in doctors' information-giving and patients' participation ¹³³	Cancer (lung)	137	Quality	Provider's information-giving utterances	Mixed/ Unclear	1
Gordon, 2014: Examining patients' trust in	Cardiovascular	159	Quality	Trust in physician, trust in VHA	Mixed/	2



Author, Year: Title	Clinical area	Total N	Category	Outcomes	Disparity	Confi- dence
physicians and the VA healthcare system in a prospective cohort followed for six-months after an exacerbation of heart failure ¹³⁴	(heart failure)				Unclear	
Graham-Steed, 2013: 'Race' and prostate cancer mortality in equal-access healthcare systems ¹³⁵	Cancer (prostate)	1249	Health Outcome	Prostate cancer mortality	No	1
Groeneveld, 2007: Variation in cardiac procedure use and racial disparity among Veterans Affairs Hospitals ¹³⁶	Cardiovascular (interventions)	300614	Utilization	Receipt of care in academic and non- academic hospitals with <30% or ≥30% black inpatients within 90 days	Mixed/ Unclear	3
Grubaugh, 2006: Racial differences in psychiatric symptom patterns and service use in VA primary care clinics ¹³⁷	Mental health	713	Utilization	Use of VA services and benefits	Mixed/ Unclear	1
			Health Outcome	Rates of trauma, PTSD diagnosis, other psychiatric diagnoses	No	1
Grubaugh, 2008: Racial disparities in trauma exposure, psychiatric symptoms, and service	Mental health	183	Utilization	Service use (inpatient, ED, women's clinic, primary care, mental health)	No	1
use among female patients in Veterans Affairs primary care clinics ¹³⁸			Health Outcome	Rates of PTSD, mood disorder, anxiety, substance use, any mental health disorder	No	1
Grubaugh, 2009: Equity in Veterans Affairs disability claims adjudication in a national sample of Veterans ¹³⁹	Disability	20048	Quality	Disability benefits	Mixed/ Unclear	2
Halanych, 2006: Racial/ethnic differences in diabetes care for older Veterans: Accounting for dual health system use changes conclusions ¹⁴⁰	Diabetes, geriatrics	5931	Quality	Hemoglobin A1c, LDL-C screenings, eye exam	Mixed/ Unclear	1
Haskell, 2008: Determinants of hormone therapy discontinuation among female Veterans nationally ¹⁴¹	Women's health (hormone therapy)	36222	Quality	Hormone therapy discontinuation	No	2
Haskell, 2009: Pain among Veterans of Operations Enduring Freedom and Iraqi Freedom: Do women and men differ? ¹⁴²	Pain	153212	Health Outcome	Pain (reported any pain, reported moderate-severe pain, reported persistent pain)	Yes	3
Hausmann, 2010: The effect of patient race on total joint replacement recommendations and utilization in the orthopedic setting ¹⁴³	Pain (arthritis and pain management)	457	Quality	Receipt of/recommendation for total joint replacement	No	2
Hausmann, 2011: Orthopedic communication about osteoarthritis treatment: Does patient race matter? ¹⁴⁴	Pain (osteoarthritis)	402	Quality	Communication (Roter Interaction Analysis System, Informed Decision Making Model)	No	2
Hausmann, 2013: Racial disparities in the monitoring of patients on chronic opioid therapy ¹⁴⁵	Pain (arthritis and pain management)	1899	Quality	Following recommended opioid monitoring and treatment practices	Yes	0

Author, Year: Title	Clinical area	Total N	Category	Outcomes	Disparity	Confi- dence
Hausmann, 2013: Understanding racial and ethnic differences in patient experiences with outpatient health care in Veterans Affairs Medical Centers ¹⁴⁶	Preventive and ambulatory care	211459	Quality	Getting needed care, getting care quickly, how well doctors and nurses communicate, rating of personal doctor, nurse, specialist, overall healthcare rating, use of shared decision-making, pharmacy services	Mixed/ Unclear	3
Hausmann, 2014: Patterns of sex and racial/ethnic differences in patient health care experiences in US Veterans Affairs hospitals ¹⁴⁷	General health	50471	Quality	Patient reports of positive and negative healthcare experiences at VHA facilities	Mixed/ Unclear	2
Heidenreich, 2009: Disparities in VA heart failure care ¹⁴⁸	Cardiovascular (heart failure)	NR - likely large	Health Outcome	Mortality, rehospitalization	Mixed/ Unclear	2
Higgins, 2014: Persistent pain and comorbidity among Operation Enduring Freedom/Operation Iraqi Freedom/Operation New Dawn Veterans ¹⁴⁹	Pain (chronic)	5242	Health Outcome	Persistent pain (either self-rated scale, pain diagnosis, pain clinic visit, or opioid prescription)	Yes	1
Hope, 2009: New-onset geriatric epilepsy care: Race, setting of diagnosis, and choice of antiepileptic drug ¹⁵⁰	Epilepsy	9682	Quality	Suboptimal antiepileptic drug prescribing	Yes	1
Horner, 2007: Factors associated with a provider's recommendation of carotid endarterectomy: implications for understanding disparities in the use of invasive procedures ¹⁵¹	Cardiovascular (carotid endarterectomy)	251	Quality	Provider recommendation for carotid endarterectomy	No	2
Hou, 2012: Myelosuppression monitoring after immunomodulator initiation in Veterans with inflammatory bowel disease: a national practice audit ¹⁵²	Gastroenterology (inflammatory bowel disease)	6045	Quality	White blood cell monitoring	No	1
Hou, 2012: Risk of colorectal cancer among Caucasian and African American Veterans with ulcerative colitis ¹⁵³	Cancer (colorectal)	16490	Health Outcome	Colorectal cancer	No	2
Hudson, 2014: Do racial disparities exist in the use of prostate cancer screening and detection tools in Veterans? ¹⁵⁴	Cancer (prostate, screening)	275832	Quality	Prostate-specific antigen screening uptake	Mixed/ Unclear	3
Hunt, 2013: Impact of diabetes control on mortality by race in a national cohort of Veterans ¹⁵⁵	Diabetes	892223	Health Outcome	Mortality	Mixed/ Unclear	4
Ibrahim, 2008: Race, ethnicity and length of hospital stay after knee or hip arthroplasty ¹⁵⁶	Pain (osteoarthritis)	18263	Utilization	Length of hospital stay	No	2



Author, Year: Title	Clinical area	Total N	Category	Outcomes	Disparity	Confi- dence
Ilgen, 2009: Exploratory data mining analysis identifying subgroups of patients with depression who are at high risk for suicide ¹⁵⁷	Mental health (depression)	887869	Health Outcome	Suicide	No	2
Irmiter, 2007: Reinstitutionalization following psychiatric discharge among VA patients with serious mental illness: a national longitudinal study ¹⁵⁸	Mental health (serious mental illness)	35527	Health Outcome	Time to reinstitutionalization/rehospitalization	No	1
Jha, 2010: The concentration of hospital care for black Veterans in Veterans Affairs hospitals: implications for clinical outcomes ¹⁵⁹	Cardiovascular, hip fracture, stroke, gastrointestinal hemorrhage, and pneumonia	406537 hospital- izations	Health Outcome	Mortality	Mixed/ Unclear	3
Jia, 2010: Racial and ethnic disparities in post- stroke depression detection ¹⁶⁰	Cardiovascular (stroke), mental health	5825	Health Outcome	Diagnosis of post-stroke depression	No	1
Jones, 2015: Characteristics and outcomes of patients with advanced chronic systolic heart failure receiving care at the Veterans Affairs versus other hospitals: insights from the Betablocker Evaluation of Survival Trial (BEST) ¹⁶¹	Cardiovascular (advanced chronic systolic heart failure)	898	Health Outcome	Mortality	No	1
Kales, 2010: Who receives outpatient monitoring during high-risk depression treatment periods? ¹⁶²	Mental health (depression)	494673	Utilization	Number of outpatient visits following mental health hospitalization or outpatient initiation of antidepressant medication	No	3
Kalkonde, 2009: Ethnic disparities in the treatment of dementia in Veterans ¹⁶³	Mental health	410	Quality	Neuropsychological testing, depression screening	Mixed/ Unclear	0
			Health Outcome	Dementia diagnosis	No	0
Kamalesh, 2007: Stroke mortality and race: does access to care influence outcomes? ¹⁶⁴	Cardiovascular (stroke)	55094	Health Outcome	Mortality	No	2
Kazerooni, 2014: Predictors of adherence to hormonal contraceptives in a female Veteran population ¹⁶⁵	Women's health (contraceptive care)	805	Health Outcome	Adherence to hormonal contraceptive medication	No	0
Keyhani, 2014: The underuse of interventions in Veterans with symptomatic carotid stenosis ¹⁶⁶	Cardiovascular (stroke)	229	Quality	Receipt of carotid intervention	Yes	1
Kilbourne, 2006: Quality of care for substance use disorders in patients with serious mental illness ¹⁶⁷	Mental health (substance use disorder)	8083	Quality	Identification of substance use disorders, initiation of treatment, engagement in treatment	No	1



Author, Year: Title	Clinical area	Total N	Category	Outcomes	Disparity	Confi- dence
Kilbourne, 2008: Guideline-concordant hepatitis C virus testing and notification among	HCV	19397	Quality	Receipt of HCV testing, notified ≤60 days	Mixed/ Unclear	2
patients with and without mental disorders ¹⁶⁸			Health Outcome	HCV positive	Yes	2
Kilbourne, 2008: Quality of care for cardiovascular disease-related conditions in patients with and without mental disorders ¹⁶⁹	Cardiovascular (hypertension)	24016	Quality	Poor hypertension control (blood pressure $\geq 160/100$) and good hypertension control (blood pressure $\leq 140/90$).	Mixed/ Unclear	2
Kimerling, 2011: Military sexual trauma and patient perceptions of Veteran Health Administration health care quality ¹⁷⁰	Mental health (military sexual trauma)	164632	Quality	Patient satisfaction with VHA outpatient care	Yes	3
Kokkinos, 2009: Exercise Capacity and All- Cause Mortality in African American and Caucasian Men with Type 2 Diabetes ¹⁷¹	Diabetes	3148	Health Outcome	All-cause mortality	Yes	1
Koo, 2015: Race-ethnicity and gender differences in VA health care service utilization among US Veterans of recent conflicts ¹⁷²	Preventive and ambulatory care	309050	Utilization	Healthcare utilization	Mixed/ Unclear	3
Koscuiszka, 2012: Impact of race on survival in patients with clinically nonmetastatic prostate cancer who deferred primary treatment ¹⁷³	Cancer (prostate)	518	Health Outcome	Mortality	Mixed/ Unclear	0
Koshiol, 2011: Racial differences in chronic immune stimulatory conditions and risk of non-Hodgkin's lymphoma in Veterans from the United States ¹⁷⁴	Cancer (non- Hodgkin lymphoma)	9496	Health Outcome	Risk of non-Hodgkin lymphoma diagnosis by associated condition (infections, allergies, autoimmune conditions)	Mixed/ Unclear	1
Kovesdy, 2013: Survival advantage in black versus white men with CKD: effect of estimated GFR and case mix ¹⁷⁵	Renal (chronic kidney disease)	570808	Health Outcome	5-year mortality	Mixed/ Unclear	3
Kovesdy, 2015: Association of race with mortality and cardiovascular events in a large cohort of US Veterans ¹⁷⁶	Cardiovascular disease	3072966	Health Outcome	Mortality	Mixed/ Unclear	3
Kressin, 2007: Functional status outcomes among white and African-American cardiac patients in an equal access system ¹⁷⁷	Cardiovascular	1022	Quality	Receipt of percutaneous transluminal coronary angioplasty, cardiac catheterization, coronary artery bypass grafting	Mixed/ Unclear	2
			Health Outcome	Functional status	No	2
Kressin, 2007: Hypertensive patients' race, health beliefs, process of care, and medication adherence ¹⁷⁸	Cardiovascular disease	793	Quality	Antihypertensive medication adherence	No	1



Author, Year: Title	Clinical area	Total N	Category	Outcomes	Disparity	Confi- dence
Landrum, 2012: Race and income association with health service utilization for Veterans with heart failure ¹⁷⁹	Cardiovascular (heart failure)	149	Utilization	Heart failure-related outcomes (30-day, 90-day, 1-year and total readmissions, ED visits and total bed days of care)	No	0
Landrum, 2012: Reasons for underuse of recommended therapies for colorectal and lung cancer in the Veterans Health Administration 180	Cancer	584	Quality	Access, recommendation and receipt of recommended cancer therapy	Mixed/ Unclear	1
Liang, 2013: Outcomes and predictors of incisional surgical site infection in stoma reversal ¹⁸¹	Surgery, surgical site infection	128	Health Outcome	Surgical site infections	No	0
Luca, 2015: Mental health care utilization: how race, ethnicity and veteran status are associated with seeking help ¹⁸²	Mental health	1124	Utilization	Receipt of mental health treatment	No	1
Luncheon, 2012: Health-related quality of life among US Veterans and civilians by race and ethnicity ¹⁸³	Quality of life, health-related	110000	Health Outcome	Physically unhealthy days, mentally unhealthy days, recent activity limitation days	No	3
Lynch, 2010: Racial disparities in all-cause mortality among Veterans with type 2 diabetes ¹⁸⁴	Diabetes	8812	Health Outcome	Time to death	No	0
Lynch, 2015: Geographic and racial/ethnic variations in patterns of multimorbidity burden in patients with type 2 diabetes ¹⁸⁵	Diabetes	892223	Health Outcome	Multimorbidity	Yes	3
Mackenzie, 2010: Impact of rural residence on survival of male Veterans affairs patients after age 65 ¹⁸⁶	Mortality in older adults	372463	Health Outcome	Mortality	No	3
Mattocks, 2015: Infertility care among OEF/OIF/OND women Veterans in the Department of Veterans Affairs ¹⁸⁷	Women's health (reproductive health)	1323	Quality	Received an infertility assessment	Mixed/ Unclear	0
May, 2014: Low uptake of colorectal cancer screening among African Americans in an integrated Veterans Affairs health care network ¹⁸⁸	Cancer (colorectal)	357	Quality	Screening uptake, time to screening	Yes	1
Maynard, 2006: The use of percutaneous coronary intervention in black and white Veterans with acute myocardial infarction ¹⁸⁹	Cardiovascular (acute coronary syndrome)	4209	Quality	Use of percutaneous coronary intervention, 30-day rates of cardiac catheterization, and coronary artery bypass surgery	No	1
Mehta, 2010: Racial disparities in prescriptions for cardioprotective drugs and cardiac outcomes in Veterans Affairs Hospitals ¹⁹⁰	Cardiovascular disease	474565	Quality	Prescriptions for cardioprotective drugs (aspirin, beta-blocker, statin, angiotensin-converting enzyme inhibitor)	Mixed/ Unclear	3



Author, Year: Title	Clinical area	Total N	Category	Outcomes	Disparity	Confi- dence
			Health Outcome	Angina, acute myocardial infarction	Yes	3
Merkow, 2013: Efficiency of colorectal cancer care among veterans: analysis of treatment wait times at Veterans Affairs Medical Centers ¹⁹¹	Cancer (colon, rectal)	17487	Quality	Wait time from diagnosis to first-course therapy for colon and rectal cancers	Mixed/ Unclear	2
Merriman, 2006: Racial difference in mortality among U.S. Veterans with HCV/HIV coinfection ¹⁹²	HCV, HIV	743	Health Outcome	3-year all-cause mortality	No	0
Meyers, 2008: Racial differences in mortality among men hospitalized in military hospitals ¹⁹³	Cardiovascular, gastrointestinal hemorrhage, stroke, diabetes	14122	Health Outcome	Hospital mortality	No	2
Moore, 2015: Racial, income, and marital status disparities in hospital readmissions within a Veterans-integrated health care network ¹⁹⁴	Inpatient/acute care	8718	Utilization	Number of hospital readmissions	No	1
Morasco, 2010: Clinical characteristics of Veterans prescribed high doses of opioid medications for chronic non-cancer pain ¹⁹⁵	Pain (arthritis and pain management)	1478	Health Outcome	High-dose opioid use	No	0
Morikawa, 2008: Counting alleles in single lesions of prostate tumors from ethnically diverse patients ¹⁹⁶	Cancer (prostate)	153	Quality	8p allelic status	No	1
Myaskovsky, 2012: Perceived discrimination predicts longer time to be accepted for kidney transplant ¹⁹⁷	Renal (end-stage renal disease)	127	Quality	Time to be accepted for kidney transplant	No	1
Nguyen, 2014: Risk factors for Barrett's esophagus compared between African Americans and non-Hispanic Whites ¹⁹⁸	Cancer (esophageal adenocarcinoma)	1952	Health Outcome	Diagnosis of Barrett's esophagus	No	0
Peiris, 2011: Race and vitamin D status and monitoring in male Veterans ¹⁹⁹	Preventive and ambulatory care	14148	Quality	Follow-up testing for vitamin D	Yes	2
Phillips, 2015: Racial/ethnic disparities in monitoring metabolic parameters for patients with schizophrenia receiving antipsychotic medications ²⁰⁰	Mental health (schizophrenia)	30258	Quality	Monitoring of metabolic dysregulation	Yes	1
Polsky, 2007: Is lower 30-day mortality posthospital admission among blacks unique to the Veterans Affairs health care system? ²⁰¹	Pneumonia, congestive heart failure, gastrointestinal bleeding, hip	369155	Health Outcome	30-day mortality	No	3

Author, Year: Title	Clinical area	Total N	Category	Outcomes	Disparity	Confi- dence
	fracture, stroke, or acute myocardial infarction					
Polsky, 2008: Short- and long-term mortality after an acute illness for elderly whites and blacks ²⁰²	Pneumonia, congestive heart failure, gastrointestinal bleeding, hip fracture, stroke, or acute myocardial infarction	155529	Health Outcome	30-day to 2-year mortality	Mixed/ Unclear	3
Poon, 2010: Racial/ethnic differences in blood pressure control and medication utilization in a cohort of older Veterans with dementia ²⁰³	Cardiovascular (hypertension), Dementia	304	Quality	Use of hypertensive medications, blood pressure control, use of dementia medications, MMSE score	Mixed/ Unclear	-1
Poon, 2009: Racial/ethnic disparities in medication use among Veterans with hypertension and dementia: a national cohort study ²⁰⁴	Preventive and ambulatory care	56561	Quality	Prevalence of each medication class and medication adherence	Yes	2
Pugh, 2006: Assessing potentially inappropriate prescribing in the elderly Veterans Affairs population using the HEDIS 2006 quality measure ²⁰⁵	Geriatrics, prescribing	1096361	Quality	Potentially inappropriate prescribing based on HEDIS criteria	No	3
Pugh, 2008: Potentially inappropriate prescribing for the elderly: effects of geriatric care at the patient and health care system level ²⁰⁶	Geriatrics, prescribing	714130	Quality	Potentially inappropriate prescribing in the elderly	No	3
Pugh, 2011: Trends in use of high-risk medications for older Veterans: 2004 to 2006 ²⁰⁷	Geriatrics, prescribing	1567467	Quality	Use of high-risk medications for the elderly	Mixed/ Unclear	3
Quinones, 2014: Racial and ethnic differences in receipt of antidepressants and psychotherapy by Veterans with chronic depression ²⁰⁸	Mental health (depression)	62095	Quality	Adequate depression care	Mixed/ Unclear	2
Rawaf, 2007: Exploring racial and sociodemographic trends in physician behavior, physician trust and their association with blood pressure control ²⁰⁹	Cardiovascular disease	793	Quality	Blood pressure control	No	1
Richardson, 2008: Effect of race/ethnicity and persistent recognition of depression on mortality in elderly men with type 2 diabetes	Diabetes	14500	Health Outcome	Mortality	No	1



Author, Year: Title	Clinical area	Total N	Category	egory Outcomes		Confi- dence
and depression ²¹⁰						
Robinson, 2010: Ethnic disparities are reduced in VA colon cancer patients ²¹¹	Cancer (colorectal)	214	Quality	Stage of disease at presentation, mean times from diagnosis to surgical resection, time from surgical consultation to surgery, mean time to adjuvant therapy with among stage III patients	No	0
			Health Outcome	Survival time	No	0
Rogers, 2014: Healthcare utilization following mild traumatic brain injury in female Veterans ²¹²	Preventive and ambulatory care	12144	Utilization	Healthcare utilization, outpatient	Mixed/ Unclear	2
Rose, 2013: Racial/ethnic differences in	Cardiovascular	3611	Quality	Cardiovascular disease risk factors	Yes	1
cardiovascular risk factors among women Veterans ²¹³	disease risk factors		Health Outcome	Diabetes diagnosis	Yes	1
Rosen, 2013: Racial differences in Veterans' satisfaction with examination of disability from posttraumatic stress disorder ²¹⁴	Mental health (PTSD)	384	Quality	Patient evaluation of interview quality	Yes	2
Roumie, 2011: Prevalence of inadequate blood pressure control among veterans after acute ischemic stroke hospitalization: a retrospective cohort ²¹⁵	Cardiovascular (stroke, hypertension)	3640	Quality	BP control at the time of discharge and 6-month follow-up in patients hospitalized for stroke	Mixed/ Unclear	1
Sabounchi, 2012: Impact of race on colorectal cancer ²¹⁶	Cancer (colorectal)	300	Quality	Access to care	Mixed/ Unclear	-1
			Health Outcome	Mortality	No	-1
Sajatovic, 2007: Treatment adherence with lithium and anticonvulsant medications among patients with bipolar disorder ²¹⁷	Mental health (bipolar)	44637	Quality	Medication adherence	Yes	1
Sambamoorthi, 2010: Depression treatment patterns among women Veterans with cardiovascular conditions or diabetes ²¹⁸	Women's health (cardiovascular health or diabetes)	7354	Utilization	Depression services (antidepressants, psychotherapy)	Mixed/ Unclear	0
Sambamoorthi, 2012: Decomposing gender differences in low-density lipoprotein cholesterol among Veterans with or at risk for cardiovascular illness ²¹⁹	Cardiovascular (lipid management)	527568	Quality	LDL-C greater than or equal to 130	Mixed/ Unclear	3
Samuel, 2014: Racial disparities in cancer care	Cancer	76707	Quality	Early-stage diagnosis, receipt of surgery	Yes	2
in the Veterans Affairs health care system and the role of site of care ²²⁰			Health Outcome	Survival	Mixed/ Unclear	2
Sandulache, 2013: Impact of race/ethnicity on	Cancer (laryngeal)	205	Quality	Patient and tumor characteristics,	No	0



Author, Year: Title	Clinical area	Total N	Category	Outcomes	Disparity	Confi- dence
laryngeal cancer in patients treated at a Veterans Affairs Medical Center ²²¹				compliance with National Comprehensive Cancer Network guidelines		
			Health Outcome	Survival outcomes	No	0
Sarrazin, 2009: Racial differences in mortality among Veterans hospitalized for exacerbation of chronic obstructive pulmonary disease ²²²	Chronic obstructive pulmonary disease	50979	Health Outcome	Mortality	No	2
Schreiber, 2014: Impact of race in a predominantly African-American population of patients with low/intermediate risk prostate cancer undergoing radical prostatectomy within an equal access care institution ²²³	Cancer (prostate)	222	Quality	Biochemical failure (prostate-specific antigen >0.2 ng/mL followed by repeat measure higher than 0.2 ng/mL or initiation of salvage treatment), distant control	Mixed/ Unclear	0
•			Health Outcome	Survival	No	0
Schwartz, 2016: Racial disparity in adherence to positive airway pressure among US Veterans ²²⁴	Obstructive sleep apnea	2172	Quality	Continuous positive airway pressure compliance	Yes	0
Seal, 2007: Bringing the war back home: Mental health disorders among 103 788 US Veterans returning from Iraq and Afghanistan seen at Department of Veterans Affairs Facilities ²²⁵	Mental health	103788	Health Outcome	PTSD or other mental health diagnoses	No	3
Seal, 2011: Substance use disorders in Iraq and Afghanistan Veterans in VA healthcare, 2001-2010: Implications for screening, diagnosis and treatment ²²⁶	Mental health (substance use disorder)	456502	Health Outcome	Presence or absence of substance use disorders (alcohol or drug use disorder)	Mixed/ Unclear	3
Shaw, 2014: Posttraumatic stress disorder and risk of spontaneous preterm birth ²²⁷	Women's health (preterm birth), mental health (PTSD)	16334	Health Outcome	Spontaneous preterm birth	Yes	2
Shimada, 2008: Advances in patient safety: racial disparities in Patient Safety Indicator (PSI) rates in the Veterans Health Administration ²²⁸	Inpatient care	1032103	Quality	Patient safety indicators	Mixed/ Unclear	2
Shimada, 2008: Racial disparities in patient safety indicator (PSI) rates in the Veterans Health Administration ²²⁹	Surgery (postoperative and surgical complications)	1032103	Health Outcome	Death in low mortality Diagnosis-Related Groups	Mixed/ Unclear	3
Spoont, 2009: Race and ethnicity as factors in	Mental health	20284	Utilization	Mental health care receipt (medication	No	2



Author, Year: Title	Clinical area	Total N	Category	Outcomes	Disparity	Confi- dence
mental health service use among Veterans with PTSD ²³⁰	(PTSD)			prescription, counseling)		
Spoont, 2015: Are there racial/ethnic disparities in VA PTSD treatment retention? ²³¹	Mental health (PTSD)	6788	Quality	PTSD treatment retention	Mixed/ Unclear	2
Taber, 2016: Overall graft loss versus death- censored graft loss: unmasking the magnitude of racial disparities in outcomes among US kidney transplant recipients ²³²	Renal	4918	Health Outcome	Overall graft loss, death and death- censored graft loss	Mixed/ Unclear	1
Tiwari, 2008: Guideline-consistent antidepressant treatment patterns among Veterans with diabetes and major depressive disorder ²³³	Mental health (depression), diabetes	3953	Quality	Proportion who have guideline-consistent antidepressant treatment	Yes	1
Trivedi, 2011: Despite improved quality of care in the Veterans Affairs health system, racial disparity persists for important clinical outcomes ²³⁴	Preventive and ambulatory care	1126254	Quality	Quality of care measures: diabetes (control of hemoglobin A1c, control of LDL-C), cardiovascular disease (control of LDL-C), hypertension control	Mixed/ Unclear	3
Tsai, 2014: The effects of race and other socioeconomic factors on health service use among American military Veterans ²³⁵	Preventive and ambulatory care	19270	Utilization	Health service use	Mixed/ Unclear	2
Tseng, 2006: Diabetes care among Veteran women with disability ²³⁶	Diabetes	2344	Quality	Hemoglobin A1c and LDL-C screening and control	Mixed/ Unclear	1
Tseng, 2007: The association between mental health functioning and nontraumatic lower extremity amputations in Veterans with diabetes ²³⁷	Diabetes	114890	Health Outcome	Major and minor non-traumatic lower extremity amputations	Mixed/ Unclear	3
Tseng, 2011: Trends in initial lower extremity amputation rates among Veterans Health Administration Health Care System users from 2000 to 2004 ²³⁸	Diabetes	405580 to 739377	Health Outcome	Lower extremity amputation	No	3
Twombly, 2010: Diabetes care in black and	Diabetes	4080	Utilization	Number of outpatient visits	No	1
white Veterans in the southeastern U.S. ²³⁹			Quality	Hemoglobin A1c level, number of random plasma glucose measurements, and number of hemoglobin A1c measurements	Mixed/ Unclear	1
Vimalananda, 2013: Cardiovascular disease risk factors among women Veterans at VA medical	Cardiovascular disease	2515015	Quality	Hypertension, hyperlipidemia, obesity	Mixed/ Unclear	2
facilities ²⁴⁰			Health Outcome	Diabetes prevalence	Yes	2



Author, Year: Title	Clinical area	Total N	Category	Outcomes	Disparity	Confi- dence
Volpp, 2007: Is thirty-day hospital mortality really lower for black Veterans compared with white Veterans? ²⁴¹	Pneumonia, congestive heart failure, gastrointestinal bleeding, hip fracture, stroke, or acute myocardial infarction	406550	Health Outcome	30-day mortality after hospitalization	Mixed/ Unclear	3
Washington, 2009: Women Veterans ambulatory care use project, phase II ²⁴²	Women's health	2174	Utilization	Utilization of VHA mental health care	Yes	0
Washington, 2011: VA facility determinants of racial-ethnic variations in quality of care ²⁴³	Preventive and ambulatory care	NR - likely large	Quality	Control of blood pressure, LDL- cholesterol, and diabetes, colorectal cancer screening, receipt of immunizations	Yes	2
Wendel, 2006: Racial and ethnic disparities in the control of cardiovascular disease risk factors in Southwest American Veterans with type 2 diabetes: the Diabetes Outcomes in Veterans Study ²⁴⁴	Diabetes, cardiovascular disease risk	338	Quality	Glycemic control, insulin treatment intensity, lipid levels, and blood pressure control	Mixed/ Unclear	1
Whittle, 2006: Racial differences in prevalence of coronary obstructions among men with positive nuclear imaging studies ²⁴⁵	Cardiovascular disease	1025	Health Outcome	Significant coronary obstruction	No	2
Whittle, 2011: Better hypertension and lipid care in racially diverse, Veterans at risk ²⁴⁶	Cardiovascular (acute coronary syndrome)	36000	Health Outcome	Mortality	Yes	2
Williams, 2013: Influence of comorbidity on racial differences in receipt of surgery among US Veterans with early-stage non-small-cell lung cancer ²⁴⁷	Cancer (lung)	1314	Quality	Access to care (non-small-cell lung cancer surgery)	Yes	1
Yang, 2006: Long-term morbidity and mortality among a sample of cocaine-dependent black and white Veterans ²⁴⁸	Mental health (substance use disorder, cocaine dependence)	294	Health Outcome	Mortality, utilization of medical, mental health, drug, and alcohol services	No	1
Zeber, 2007: Self-reported access to general medical and psychiatric care among Veterans with bipolar disorder ²⁴⁹	Mental health (bipolar)	435	Utilization	Patient perception of access to health and mental health	No	0
Zeber, 2009: Perceived access to general medical and psychiatric care among Veterans	Preventive and ambulatory care	435	Utilization	Obtaining necessary care	Mixed/ Unclear	0



Author, Year: Title	Clinical area	Total N	Category	Outcomes	Disparity	Confi- dence
with bipolar disorder ²⁵⁰						
Zeber, 2011: Medication adherence, ethnicity, and the influence of multiple psychosocial and financial barriers ²⁵¹	Mental health	435	Quality	Medication adherence	Mixed/ Unclear	0
Zevallos, 2016: Impact of race on oropharyngeal squamous cell carcinoma presentation and outcomes among Veterans ²⁵²	Cancer (oropharyngeal squamous cell carcinoma)	158	Health Outcome	Survival	No	0
Zickmund, 2015: Racial and ethnic disparities in satisfaction with VA care ²⁵³	Utilization (satisfaction)	1219	Quality	Patient satisfaction (access)	No	1
Zivin, 2007: Suicide mortality among individuals receiving treatment for depression in the Veterans Affairs health system: Associations with patient and treatment setting characteristics ²⁵⁴	Mental health (depression)	807694	Health Outcome	Suicide mortality	No	3
Zullig, 2013: An examination of racial differences in process and outcome of colorectal cancer care quality among users of the Veterans Affairs Health Care System ²⁵⁵	Cancer (colorectal)	2022	Quality	Time from surgery to initiation of adjuvant chemotherapy, surgery to surveillance colonoscopy, and surgery to death	Mixed/ Unclear	1
			Health Outcome	Time from surgery to death	No	1
Zullig, 2013: Examining potential colorectal cancer care disparities in the Veterans Affairs health care system ²⁵⁶	Cancer (colorectal)	2022	Quality	Guideline-concordant care	No	1
Zullig, 2013: The association of race with timeliness of care and survival among Veterans	Cancer (non-small cell lung carcinoma)	2200	Quality	Time to receiving recommended care (treatment initiation and palliative care)	No	1
Affairs health care system patients with late- stage non-small cell lung cancer ²⁵⁷			Health Outcome	Survival	No	1

APPENDIX F. HEALTH DISPARITIES BY RACE/ETHNICITY - HISPANIC/LATINO

Evidence Map. Health Disparities in Veterans by Race/Ethnicity – Hispanic/Latino

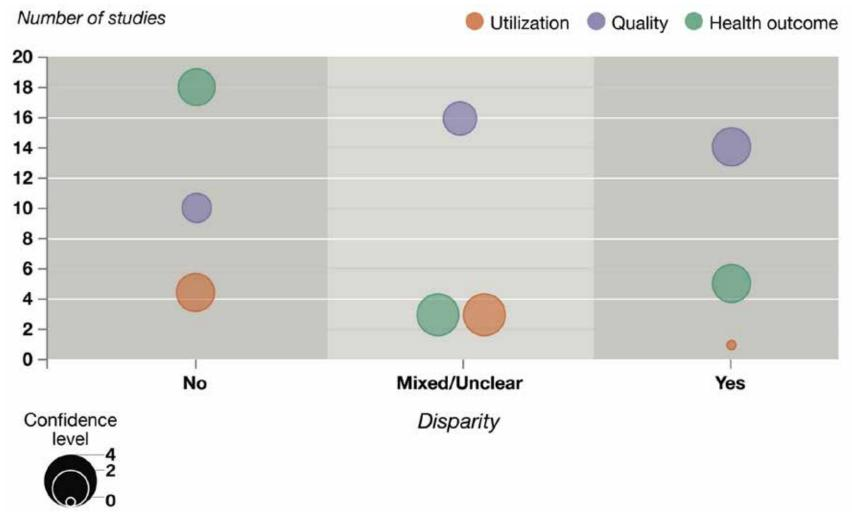




Table. Health Disparities in Veterans by Race/Ethnicity – Hispanic/Latino

Author, Year: Title	Clinical area	Total N	Category	Outcomes	Disparity	Confi- dence
Axon, 2011: Racial and ethnic differences in longitudinal blood pressure control in Veterans with type 2 diabetes mellitus ⁷⁵	Diabetes	5319	Quality	Proportion of patients with controlled blood pressure	Yes	0
Backus, 2014: Impact of race/ethnicity and gender on HCV screening and prevalence among US	HCV	3907136	Quality	HCV screening rates	No	2
Veterans in Department of Veterans Affairs care ⁷⁷			Health Outcomes	HCV prevalence	Yes	2
Banerjea, 2007: Chronic illness with complexities: Mental illness and substance use among Veteran clinic users with diabetes ⁷⁸	Diabetes, co- occurring substance use and mental health disorders in patients with diabetes	485893	Health Outcomes	Mental health status, substance use disorder, combined mental health and substance use disorder, access to care, and diabetes-related health complications	Mixed/ Unclear	3
Banerjea, 2009: Mental illness and substance use disorders among women Veterans with diabetes ⁷⁹	Mental health (Substance Use Disorder), diabetes	14984	Health Outcomes	Serious mental illness and/or substance use disorder diagnoses	No	2
Bierman, 2007: Sex differences in inappropriate prescribing among elderly Veterans ⁸²	Geriatrics, Prescribing	965756	Quality	Zhan criteria for inappropriate prescribing for older adults	Yes	3
Boehmer, 2016: Dental care in an equal access system valuing equity: are there racial disparities? ⁸³	Dental	71315	Quality	Receipt of root canal vs extraction	Mixed/ Unclear	1
Borrero, 2012: Contraceptive care in the VA health care system ⁸⁴	Women's health (contraceptive care)	103950	Quality	Receipt and type of contraception	Mixed/ Unclear	3
Borrero, 2013: Adherence to hormonal contraception among women Veterans: differences by race/ethnicity and contraceptive supply ⁸⁵	Women's health (hormonal contraceptives)	6946	Health Outcomes	Adherence to hormonal contraceptive medication (time between refills, total months of contraceptive coverage, whether the woman had contraceptive coverage during the last week of FY 2008)	Yes	1
Braun, 2008: Racial and ethnic differences in the treatment of seriously ill patients: a comparison of African-American, Caucasian and Hispanic Veterans ⁸⁶	Inpatient/acute care, elderly	166059	Quality	Use of life-sustaining treatment (Resuscitation, Mechanical Ventilation, Intensive Care Unit, Enteral Nutrition, Transfusion)	Mixed/ Unclear	3
Butt, 2006: Rates and predictors of hepatitis C virus treatment in HCV-HIV-coinfected subjects ⁹³	HCV, HIV	6502	Quality	Prescribed treatment for HCV	Yes	1
C'De Baca, 2014: Ethnic differences in personality disorder patterns among women Veterans	Mental health (Personality	260	Health Outcomes	Personality disorder diagnosis	No	0



Author, Year: Title	Clinical area	Total N	Category	Outcomes	Disparity	Confi- dence
diagnosed with PTSD ⁹⁵	Disorders)					
Cone, 2011: Demographic determinants of response to statin medications ¹⁰¹	Cardiovascular (coronary artery disease)	5191	Quality	Achieving goal of LDL-C <100	No	0
Copeland, 2011: Ethnicity and race variations in receipt of surgery among Veterans with and without depression ¹⁰³	Surgery	309068	Quality	Surgery	Mixed/ Unclear	3
Copeland, 2014: Prevalence of suicidality among Hispanic and African American Veterans following surgery ¹⁰⁴	Mental health (SBI), surgery (organ, bone or joint, cancers, vascular, and amputations)	89995	Health Outcomes	Diagnosis of suicidal behavior or ideation	No	2
Daskivich, 2015: Racial parity in tumor burden, treatment choice and survival outcomes in men with prostate cancer in the VA healthcare system ¹⁰⁷	Cancer (prostate)	1258	Quality	Tumor risk, Gleason score, clinical stage, aggressive treatment for low-, intermediate-, and high-risk disease	Mixed/ Unclear	1
			Health Outcomes	Cancer-related mortality, all-cause mortality	No	1
Dismuke, 2016: Racial/ethnic disparities in VA services utilization as a partial pathway to mortality	TBI	14960	Utilization	Total visits	Mixed/ Unclear	2
differentials among Veterans diagnosed with TBI ¹⁰⁹			Health Outcomes	Mortality	No	2
Dobscha, 2009: Associations between race and ethnicity and treatment for chronic pain in the VA ¹¹⁰	Pain (chronic)	9121 women 246,401 men	Utilization	Question on receipt of treatment for chronic pain in past year, question on effectiveness of chronic pain care	Mixed/ Unclear	3
Duffy, 2012: Risk of smoking and receipt of cessation services among Veterans with mental disorders ¹¹¹	Smoking cessation	224193	Quality	Physician advised quitting, physician recommended medication, physician discussed quitting methods	Yes	3
Egede, 2011: Longitudinal ethnic differences in multiple cardiovascular risk factor control in a cohort of US adults with diabetes ¹¹³	Cardiovascular disease, Diabetes	11203	Quality	CV risk factor control (glycemic, BP, LDL-C)	Yes	1
Egede, 2011: Regional, geographic, and ethnic differences in medication adherence among adults with type 2 diabetes ¹¹⁴	Diabetes	690968	Quality	Medication adherence (MPR-med possession ratio)	Yes	3
Egede, 2011: Regional, geographic, and racial/ethnic variation in glycemic control in a national sample of Veterans with diabetes ¹¹⁵	Diabetes	690698	Quality	Hemoglobin A1c level, poor control of hemoglobin A1c (<80%)	Yes	3
Egede, 2012: Racial/ethnic disparities in mortality	TBI	14690	Health	Mortality	Yes	2



Author, Year: Title	Clinical area	Total N	Category	Outcomes	Disparity	Confi- dence
risk among US Veterans with traumatic brain injury ¹¹⁶			Outcomes			
Egede, 2013: Differential impact of longitudinal medication non-adherence on mortality by race/ethnicity among Veterans with diabetes ¹¹⁷	Diabetes	629563	Health Outcomes	Medication nonadherence-associated mortality	Yes	3
El-Serag, 2014: Racial differences in the progression to cirrhosis and hepatocellular carcinoma in HCV-infected Veterans ¹²¹	HCV, cancer (liver)	149407	Health Outcomes	Risk of cirrhosis or hepatocellular cancer	Yes	3
Fischer, 2007: Lack of ethnic differences in end-of- life care in the Veterans Health Administration ¹²²	End-of-life care (palliative care)	217	Quality	Receipt of palliative care measures (advanced directive discussions, treatment of pain if present, symptom-directed plan, DNR orders)	No	0
Fischer, 2008: Longitudinal patterns of health	Mental health	164150	Utilization	Retention in VA care	No	3
system retention among Veterans with schizophrenia or bipolar disorder ¹²³	(serious mental illness)		Health Outcomes	5-year survival	No	3
Garrido, 2014: Benzodiazepine and sedative- hypnotic use among older seriously III Veterans: choosing wisely? ¹²⁸	Geriatrics, Prescribing	222	Quality	Potentially inappropriate use of benzodiazepines or other sedative-hypnotics (BSHs)	Yes	0
Gerber, 2015: Hormone therapy use in women Veterans accessing Veterans Health Administration care: a national cross-sectional study ¹³⁰	Women's health (hormone therapy)	157195	Quality	Rx of HT (hormone therapy)	No	3
Halanych, 2006: Racial/ethnic differences in diabetes care for older Veterans: accounting for dual health system use changes conclusions ¹⁴⁰	Diabetes, geriatrics	5931	Quality	Hemoglobin A1c, LDL-C screenings, eye exam	Mixed/ Unclear	1
Haskell, 2008: Determinants of hormone therapy discontinuation among female Veterans nationally ¹⁴¹	Women's health (hormone therapy)	36222	Quality	Hormone therapy discontinuation	No	2
Haskell, 2009: Pain among Veterans of Operations Enduring Freedom and Iraqi Freedom: Do women and men differ? ¹⁴²	Pain	153212	Health Outcomes	Pain: reported any pain, reported moderate- severe pain, reported persistent pain	No	3
Hausmann, 2013: Understanding racial and ethnic differences in patient experiences with outpatient health care in Veterans Affairs Medical Centers ¹⁴⁶	Preventive and ambulatory care	211459	Quality	Getting needed care, getting care quickly, how well doctors and nurses communicate, rating of personal doctor/nurse/specialist, overall healthcare rating, use of shared decision- making, pharmacy services	Mixed/ Unclear	3
Hausmann, 2014: Patterns of sex and racial/ethnic differences in patient health care experiences in US Veterans Affairs hospitals ¹⁴⁷	General health	50471	Quality	Patient reports of positive and negative healthcare experiences at VA facilities	Mixed/ Unclear	2



Author, Year: Title	Clinical area	Total N	Category	Outcomes	Disparity	Confi- dence
Higgins, 2014: Persistent pain and comorbidity among Operation Enduring Freedom/Operation Iraqi Freedom/Operation New Dawn Veterans ¹⁴⁹	Pain (chronic)	5242	Health Outcomes	Persistent pain (either self-rated scale, ICD-9 pain diagnosis, pain clinic visit, or opioid Rx)	No	1
Hope, 2009: New-onset geriatric epilepsy care: race, setting of diagnosis, and choice of antiepileptic drug ¹⁵⁰	Epilepsy	9682		Suboptimal antiepileptic drug (AED) prescribing	No	1
Hunt, 2013: Impact of diabetes control on mortality by race in a national cohort of Veterans ¹⁵⁵	Diabetes	892223	Health Outcomes	Mortality	Mixed/ Unclear	4
Ibrahim, 2008: Race, ethnicity and length of hospital stay after knee or hip arthroplasty ¹⁵⁶	Pain (chronic)	18,263	Utilization	Length of hospital stay	No	2
Irmiter, 2007: Reinstitutionalization following psychiatric discharge among VA patients with serious mental illness: a national longitudinal study ¹⁵⁸	Mental health (serious mental illness)	35527	Health Outcomes	Time to reinstitutionalization/rehospitalization	No	1
Jackson, 2008: Racial/ethnic and educational-level differences in diabetes care experiences in primary care ²⁵⁸	Diabetes	189	Quality	Patient perceptions of alignment with chronic care model (Patient Assessment of Chronic Illness Care)	No	1
Jia, 2010: Racial and ethnic disparities in post- stroke depression detection ¹⁶⁰	Cardiovascular (Stroke)	5825	Health Outcomes	Diagnosis of post-stroke depression	No	1
Kales, 2010: Who receives outpatient monitoring during high-risk depression treatment periods? ¹⁶²	Mental health (Depression)	494673	Utilization	Number of outpatient visits following mental health hospitalization or outpatient initiation of antidepressant medication	No	3
Kalkonde, 2009: Ethnic disparities in the treatment of dementia in Veterans ¹⁶³	Dementia	410	Quality	Imaging, neuropsychological testing, and depression screening	Mixed/ Unclear	0
			Health Outcomes	Dementia diagnosis	No	0
Kimerling, 2011: Military sexual trauma and patient perceptions of Veteran Health Administration health care quality ¹⁷⁰	Mental health (sexual trauma)	164632	Quality	Patient satisfaction with VHA outpatient care	Yes	3
Koo, 2015: Race-ethnicity and gender differences in VA health care service utilization among US Veterans of recent conflicts ¹⁷²	Utilization	309050	Utilization	Healthcare utilization	Mixed/ Unclear	3
Luca, 2016: Mental health care utilization: how race, ethnicity and Veteran status are associated with seeking help ¹⁸²	Mental health	1124	Utilization	Receipt of mental health treatment	No	1
Luncheon, 2012: Health-related quality of life among US Veterans and civilians by race and	Quality of life, health-related	110000	Health Outcomes	Physically unhealthy days, mentally unhealthy days, recent activity limitation days	No	3



Author, Year: Title	Clinical area	Total N	Category	Outcomes	Disparity	Confi- dence
ethnicity ¹⁸³						
Lynch, 2015: Geographic and racial/ethnic variations in patterns of multimorbidity burden in patients with type 2 diabetes ¹⁸⁵	Diabetes	892223	Health Outcomes	Multimorbidity	No	3
Mackenzie, 2010: Impact of rural residence on survival of male Veterans affairs patients after age 65 ¹⁸⁶	Mortality (65+)	372463	Health Outcomes	Mortality	No	3
Mattocks, 2015: Infertility care among OEF/OIF/OND women Veterans in the Department of Veterans Affairs ¹⁸⁷	Women's health (Reproductive health)	1323	Quality	Received an infertility assessment	No	0
Phillips, 2015: Racial/ethnic disparities in monitoring metabolic parameters for patients with schizophrenia receiving antipsychotic medications ²⁰⁰	Mental health (serious mental illness)	30258	Quality	Monitoring of metabolic dysregulation	Mixed/ Unclear	1
Poon, 2009: Racial/ethnic disparities in medication use among Veterans with hypertension and dementia: a national cohort study ²⁰⁴	Dementia, Cardiovascular (hypertension)	56561	Quality	Prevalence of each medication class and medication possession ratio (MPR)-medication adherence	Yes	2
Pugh, 2006: Assessing potentially inappropriate prescribing in the elderly Veterans Affairs population using the HEDIS 2006 quality measure ²⁰⁵	Geriatrics, Prescribing	1096361	Quality	Potentially inappropriate prescribing based on HEDIS criteria	Yes	3
Pugh, 2011: Trends in use of high-risk medications for older Veterans: 2004 to 2006 ²⁰⁷	Geriatrics, Prescribing	1567467	Quality	Use of high risk medications for the elderly (HRME)	Yes	3
Quinones, 2014: Racial and ethnic differences in receipt of antidepressants and psychotherapy by Veterans with chronic depression ²⁰⁸	Mental health (Depression)	62095	Quality	Adequate depression care	Mixed/ Unclear	2
Rose, 2013: Racial/ethnic differences in cardiovascular risk factors among women Veterans ²¹³	Cardiovascular	3611	Health Outcomes	Cardiovascular disease risk factors	Mixed/ Unclear	1
Sajatovic, 2007: Treatment adherence with lithium and anticonvulsant medications among patients with bipolar disorder ²¹⁷	Mental health (Bipolar)	44637	Quality	Adherence	Yes	1
Sambamoorthi, 2012: Decomposing gender differences in low-density lipoprotein cholesterol among Veterans with or at risk for cardiovascular illness ²¹⁹	Cardiovascular (lipid management)	527568	Quality	LDL-C greater than or equal to 130	No	3
Seal, 2011: Substance use disorders in Iraq and	Mental health	456502	Health	Presence or absence of substance use disorders	No	3
=						



Author, Year: Title	Clinical area	Total N	Category	Outcomes	Disparity	Confi- dence
Afghanistan Veterans in VA healthcare, 2001-2010: Implications for screening, diagnosis and treatment ²²⁶	(substance use disorder)		Outcomes	(alcohol or drug use disorder)		
Shimada, 2008: Advances in patient safety: racial disparities in Patient Safety Indicator (PSI) rates in the Veterans Health Administration ²²⁸	Inpatient care	1032103	Quality	Multiple patient safety indicators	Mixed/ Unclear	2
Shimada, 2008: Racial disparities in patient safety indicator (PSI) rates in the Veterans Health Administration ²²⁹	Surgery (postoperative and surgical complications)	1032103	Health Outcomes	Death in low-mortality Diagnosis-Related Groups (DRG)	No	3
Spoont, 2009: Race and ethnicity as factors in mental health service use among Veterans with PTSD ²³⁰	Mental health (PTSD)	20284	Utilization	Mental health care receipt (psychotropic prescription, AD prescription, counseling)	No	2
Spoont, 2015: Are there racial/ethnic disparities in VA PTSD treatment retention? ²³¹	Mental health (PTSD)	6788	Quality	PTSD treatment retention	Mixed/ Unclear	2
Tiwari, 2008: Guideline-consistent antidepressant treatment patterns among Veterans with diabetes and major depressive disorder ²³³	Mental health (Depression), diabetes	3953	Quality	Proportion who have guideline-consistent antidepressant treatment	No	1
Tseng, 2006: Diabetes care among Veteran women with disability ²³⁶	Diabetes	2344	Quality	Hemoglobin A1c and LDL-C screening and control	Mixed/ Unclear	1
Tseng, 2011: Trends in initial lower extremity amputation rates among Veterans Health Administration health care System users from 2000 to 2004 ²³⁸	Diabetes	405,580 - 739,377	Health Outcomes	Lower extremity amputation	No	3
Washington, 2009: Women Veterans ambulatory care use project, phase II ²⁴²	Women's health	2174	Utilization	Utilization of VA mental health care	Yes	0
Washington, 2011: VA facility determinants of racial-ethnic variations in quality of care ²⁴³	Preventive and ambulatory care	NR - likely large	Quality	Colorectal cancer screening, receipt of immunizations, control of blood pressure, LDL-cholesterol, and diabetes	Yes	5
Wendel, 2006: Racial and ethnic disparities in the control of cardiovascular disease risk factors in Southwest American Veterans with type 2 diabetes: the Diabetes Outcomes in Veterans Study ²⁴⁴	Cardiovascular, Diabetes	338	Quality	Glycemic control, insulin treatment intensity, lipid levels, and blood pressure control	Mixed/ Unclear	1
Zickmund, 2015: Racial and ethnic disparities in satisfaction with VA care ²⁵³	Utilization (satisfaction)	1219	Quality	Patient satisfaction (access, cost, pharmacy)	Mixed/ Unclear	1
Zivin, 2007: Suicide mortality among individuals receiving treatment for depression in the Veterans	Mental health (depression)	807694	Health Outcomes	Suicide mortality	No	3



Health Disparities in Veterans: A Map of the Evidence

Evidence-based Synthesis Program

Author, Year: Title	Clinical area	Total N	Category	Outcomes	Disparity	Confi- dence
Affairs health system: Associations with patient and treatment setting characteristics ²⁵⁴						

APPENDIX G. HEALTH DISPARITIES BY RACE/ETHNICITY – AMERICAN INDIAN/ALASKA NATIVE

Evidence Map. Health Disparities in Veterans by Race/Ethnicity – American Indian/Alaska Native

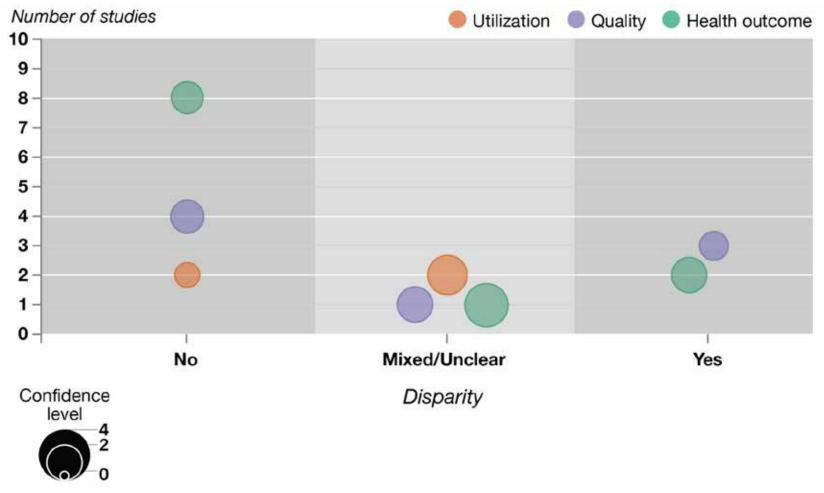




Table. Health Disparities in Veterans by Race/Ethnicity – American Indian/Alaska Native

Alvord, 2009: Surgical outcomes in American Indian Veterans: a closer look ²⁵⁹	Surgery/Postoperative complications	4419	Health			dence
D. 1 . 2014 I	HCU		Health Outcome	Post-operative complications, mortality	No	1
Backus, 2014: Impact of race/ethnicity and	HCV	823383	Quality	Proportion screened for HCV	No	2
gender on HCV screening and prevalence among US Veterans in Department of Veterans Affairs care ⁷⁷			Health Outcome	HCV infection prevalence	Yes	2
Cone, 2011: Demographic determinants of response to statin medications ¹⁰¹	Cardiovascular (coronary artery disease)	5191	Quality	Achieving goal of LDL-C <100	Yes	0
Fischer, 2008: Longitudinal patterns of health system retention among Veterans with schizophrenia or bipolar disorder ¹²³	Mental health (serious mental illness)	164150	Health Outcome	5-year survival	No	2
Ganti, 2014: Association between race and survival of patients with non-small-cell lung cancer in the United States Veteran Affairs population ¹²⁷	Cancer (non-small cell lung carcinoma)	82414	Health Outcome	Mortality	No	1
Irmiter, 2007: Reinstitutionalization following psychiatric discharge among VA patients with serious mental illness: a national longitudinal study ¹⁵⁸	Mental health (serious mental illness)	35527	Health Outcome	Time to reinstitutionalization/rehospitalization	No	1
Johnson, 2010: Healthcare disparities for American Indian Veterans in the United States: a population-based study ²⁶⁰	General health	34504	Quality	Delaying care, restricted access to care due to financial concerns	Yes	2
Kaufman, 2013: Rural native Veterans in the	General health	287675	Quality	Number of diagnoses	Yes	2
Veterans Health Administration: characteristics and service utilization patterns ²⁶¹			Health Outcome	Service connection disability	No	2
Kazerooni, 2014: Predictors of adherence to hormonal contraceptives in a female Veteran population ¹⁶⁵	Women's health (hormonal contraceptives)	805	Health Outcome	Adherence to hormonal contraceptive medication (medication possession ratio >.9)	No	0
Koo, 2015: Race-ethnicity and gender differences in VA health care service utilization among US Veterans of recent conflicts ¹⁷²	Utilization	309050	Utilization	Healthcare utilization	Mixed/ Unclear	3
Landrum, 2012: Race and income association	Cardiovascular (heart	149	Utilization	Heart failure-related outcomes (30-	No	0



Author, Year: Title	Clinical area	Total N	Category	Outcomes	Disparity	Confi- dence
with health service utilization for Veterans with heart failure ¹⁷⁹	failure)			day, 90-day, 1-year and total readmissions, ED visits, and total bed days of care)		
Luncheon, 2012: Health-related quality of life among US Veterans and civilians by race and ethnicity ¹⁸³	Quality of life, health- related	110000	Health Outcome	Physically unhealthy days, mentally unhealthy days, recent activity limitation days	Mixed/ Unclear	3
Mackenzie, 2010: Impact of rural residence on survival of male Veterans affairs patients after age 65 ¹⁸⁶	Mortality (65+)	372463	Health Outcome	Mortality	No	3
Quinones, 2014: Racial and ethnic differences in receipt of antidepressants and psychotherapy by Veterans with chronic depression ²⁰⁸	Mental health (Depression)	62095	Quality	Adequate depression care	Mixed/ Unclear	2
Sajatovic, 2007: Treatment adherence with lithium and anticonvulsant medications among patients with bipolar disorder ²¹⁷	Mental health (Bipolar)	44637	Quality	Adherence	No	1
Shaw, 2014: Posttraumatic stress disorder and risk of spontaneous preterm birth ²²⁷	Mental health (PTSD), Childbirth	16334	Health Outcome	Spontaneous preterm birth	Yes	2
Shimada, 2008: Advances in patient safety: racial disparities in Patient Safety Indicator (PSI) rates in the Veterans Health Administration ²²⁸	Inpatient care	1032103	Quality	Patient safety indicators	No	2
Shimada, 2008: Racial disparities in patient safety indicator (PSI) rates in the Veterans Health Administration ²²⁹	Surgery (postoperative and surgical complications)	1032103	Health Outcome	Death in low-mortality Diagnosis- Related Groups (DRG)	No	3
Spoont, 2009: Race and ethnicity as factors in mental health service use among Veterans with PTSD ²³⁰	Mental health (PTSD)	20284	Utilization	Mental health care receipt (psychotropic prescription, AD prescription, counseling)	Mixed/ Unclear	2
Spoont, 2015: Are there racial/ethnic disparities in VA PTSD treatment retention? ²³¹	Mental health (PTSD)	6788	Quality	PTSD treatment retention	No	2
Tsai, 2014: The effects of race and other socioeconomic factors on health service use among American military Veterans ²³⁵	Utilization	19270	Utilization	Health service use	No	2

APPENDIX H. HEALTH DISPARITIES BY RACE/ETHNICITY – ASIAN/PACIFIC ISLANDER

Evidence Map. Health Disparities in Veterans by Race/Ethnicity – Asian/Pacific Islander

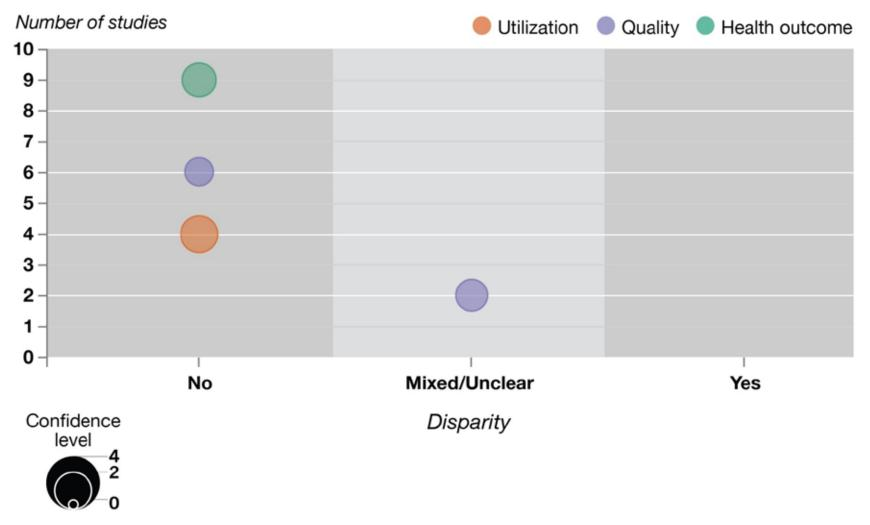




Table. Health Disparities in Veterans by Race/Ethnicity – Asian/Pacific Islander

Author, Year: Title	Clinical area	Total N	Category	Outcomes	Disparity	Confi- dence
Backus, 2014: Impact of race/ethnicity and gender on HCV screening and prevalence among US Veterans in Department of Veterans Affairs care ⁷⁷	HCV	3638179	Quality Health Outcome	HCV screening rates HCV prevalence	No No	2 2
Boehmer, 2016: Dental care in an equal access system valuing equity: Are there racial disparities? ⁸³	Dental	71315	Quality	Receipt of root canal vs extraction	No	1
Cone, 2011: <u>Demographic determinants of response to statin medications</u> ¹⁰¹	Cardiovascular (coronary artery disease)	5191	Quality	Achieving goal of LDL-C <100	No	0
Fischer, 2008: Longitudinal patterns of health system retention among Veterans with schizophrenia or bipolar disorder ¹²³	Mental health (serious mental illness)	164150	Health Outcome	5-year survival	No	2
Ganti, 2014: Association between race and survival of patients with non-small-cell lung cancer in the United States Veteran Affairs population ¹²⁷	Cancer	82414	Health Outcome	Mortality	No	1
Irmiter, 2007: Reinstitutionalization following psychiatric discharge among VA patients with serious mental illness: a national longitudinal study ¹⁵⁸	Mental health (serious mental illness)	35527	Health Outcome	Time to reinstitutionalization/rehospitalization	No	1
Kazerooni, 2014: Predictors of adherence to hormonal contraceptives in a female Veteran population ¹⁶⁵	Women's health (hormonal contraceptives)	805	Health Outcome	Adherence to hormonal contraceptive medication (medication possession ratio >.9)	No	0
Koo, 2015: Race-ethnicity and gender differences in VA health care service utilization among US Veterans of recent conflicts ¹⁷²	Preventive and ambulatory care	309050	Utilization	Healthcare utilization	No	3
Mackenzie, 2010: Impact of rural residence on survival of male Veterans affairs patients after age 65 ¹⁸⁶	Mortality (65+)	372463	Health Outcome	Mortality	No	3
Quinones, 2014: Racial and ethnic differences in receipt of antidepressants and psychotherapy by Veterans with chronic depression ²⁰⁸	Mental health (depression)	62095	Quality	Adequate depression care	Mixed/ Unclear	2
Sajatovic, 2007: Treatment adherence with lithium and anticonvulsant medications	Mental health (bipolar)	44637	Quality	Adherence	Mixed/ Unclear	1



Author, Year: Title	Clinical area	Total N	Category	Outcomes	Disparity	Confi- dence
among patients with bipolar disorder ²¹⁷						
Shaw, 2014: Posttraumatic stress disorder and risk of spontaneous preterm birth ²²⁷	Women's health (preterm birth), Mental health (PTSD)	16334	Health Outcome	Spontaneous preterm birth	No	2
Shimada, 2008: Advances in patient safety: racial disparities in Patient Safety Indicator (PSI) rates in the Veterans Health Administration ²²⁸	Inpatient care	1032103	Quality	Patient safety indicators	No	2
Shimada, 2008: Racial disparities in patient safety indicator (PSI) rates in the Veterans Health Administration ²²⁹	Surgery (postoperative and surgical complications)	1032103	Health Outcome	Death in low-mortality Diagnosis-Related Groups (DRG)	No	3
Spoont, 2009: Race and ethnicity as factors in mental health service use among Veterans with PTSD ²³⁰	Mental health (PTSD)	20284	Utilization	Mental health care receipt (psychotropic prescription, AD prescription, counseling)	No	2
Spoont, 2015: Are there racial/ethnic disparities in VA PTSD treatment retention? ²³¹	Mental health (PTSD)	6788	Quality	PTSD treatment retention	No	2
Tsai, 2014: Asian American and Pacific	Mental health	8315	Utilization	Inpatient or outpatient mental health services use	No	1
Islander military Veterans in the United	(perceived		Quality	SF-12 mental health scores	No	0
States: health service use and perceived barriers to mental health services ²⁶²	barriers)		Health Outcome	Reported need for mental health or medical services	No	1
Tsai, 2014: The effects of race and other socioeconomic factors on health service use among American military Veterans ²³⁵	Preventive and ambulatory care	19270	Utilization	Health service use	No	2

APPENDIX I. HEALTH DISPARITIES BY RACE/ETHNICITY – NATIVE HAWAIIAN/PACIFIC ISLANDER

Evidence Map. Health Disparities in Veterans by Race/Ethnicity – Native Hawaiian/Pacific Islander

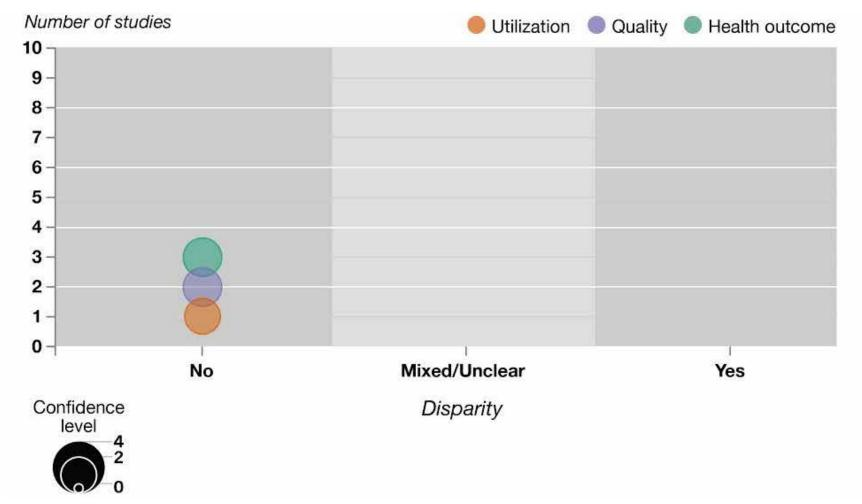


Table. Health Disparities in Veterans by Race/Ethnicity – Native Hawaiian/Pacific Islander

Author, Year: Title	Clinical area	Total N	Category	Outcomes	Disparity	Confi- dence
Backus, 2014: Impact of race/ethnicity and gender on	HCV	3630420	Quality	HCV screening rates	No	2
HCV screening and prevalence among US Veterans in Department of Veterans Affairs care ⁷⁷			Health Outcomes	HCV prevalence	No	2
Mackenzie, 2010: Impact of rural residence on survival of male Veterans affairs patients after age 65 ¹⁸⁶	Mortality (65+)	372463	Health Outcomes	Mortality	No	3
Shaw, 2014: Posttraumatic stress disorder and risk of spontaneous preterm birth ²²⁷	Women's health (preterm birth), Mental health (PTSD)	16334	Health Outcomes	Spontaneous preterm birth	No	2
Spoont, 2009: Race and ethnicity as factors in mental health service use among Veterans with PTSD ²³⁰	Mental health (PTSD)	20284	Utilization	Mental health care receipt (psychotropic prescription, AD prescription, counseling)	No	2
Spoont, 2015: Are there racial/ethnic disparities in VA PTSD treatment retention? ²³¹	Mental health (PTSD)	6788	Quality	PTSD treatment retention	No	2

APPENDIX J. HEALTH DISPARITIES AMONG WOMEN

Table. Health Disparities Among Female Veterans

Author, Year: Title	Clinical area	Total N	Category	Outcomes	Disparity	Confi- dence
Aliaga, 2007: Mental health encounters and diagnoses following deployment to Iraq and/or Afghanistan, US Armed Forces, 2001–2006 ²⁶³	Mental health	865664	Health Outcome	One or more mental disorder diagnosis	Yes	2
Alston, 2014: Assistive technology and Veterans with severe disabilities: examining the relationships among race, personal factors, medical support, income support, and use ⁷²	Disability	16313	Quality	Use of assistive technology by disabled Veterans	No	2
Backus, 2014: Impact of race/ethnicity and	HCV	5500392	Quality	Proportion screened for HCV	No	2
gender on HCV screening and prevalence among US Veterans in Department of Veterans Affairs care ⁷⁷			Health Outcome	HCV infection prevalence	No	2
Banerjea, 2007: Chronic illness with complexities: mental illness and substance use among Veteran clinic users with diabetes ⁷⁸	Diabetes, co- occurring substance use and mental health disorders in patients with diabetes	485893	Health Outcome	Mental health status, substance use disorder, combined mental health and substance use disorder, access to care, and diabetes-related health complications	Mixed/ Unclear	3
Bean-Mayberry, 2009: Does sex influence immunization status for influenza and pneumonia in older Veterans ⁸¹	Preventive care (immunization status)	48424	Quality	Receipt of influenza immunization in the prior influenza season and receipt of pneumonia immunization ever	Yes	2
Bernardy, 2013: Gender differences in prescribing among Veterans diagnosed with posttraumatic stress disorder ²⁶⁴	Mental health (PTSD)	495309	Quality	Atypical antipsychotics, benzodiazepine, and SSRI/SNRI prescribing	Mixed/ Unclear	3
Bierman, 2007: Sex differences in inappropriate prescribing among elderly Veterans ⁸²	Geriatrics, Prescribing	965756	Quality	Zhan criteria for inappropriate prescribing for older adults.	Yes	3
Blackstock, 2013: Sex disparities in overall burden of disease among HIV-infected individuals in the Veterans Affairs healthcare system ²⁶⁵	HIV	8300	Quality	Overall burden of disease was measured using the VACS Index, an index that incorporates HIV (<i>eg</i> , CD4 cell count) and non-HIV biomarkers (<i>eg</i> , hemoglobin) and is highly predictive of all-cause mortality.	Yes	1
Boehmer, 2016: Dental care in an equal access system valuing equity: are there racial disparities? ⁸³	Dental	71315	Quality	Receipt of root canal vs extraction	No	0



Author, Year: Title	Clinical area	Total N	Category	Outcomes	Disparity	Confi- dence
Borrero, 2006: Brief report: Gender and total knee/hip arthroplasty utilization rate in the VA system ²⁶⁶	Pain (total knee/hip arthroplasty)	329461	Quality	Undergoing knee or hip TJA within 2 years	No	3
Burnett-Zeigler, 2011: Perceptions of quality of health care among Veterans with psychiatric disorders ²⁶⁷	Mental health (multiple)	55578	Quality	Perception of quality of care	No	1
Butt, 2006: Rates and predictors of hepatitis C virus treatment in HCV-HIV-coinfected subjects ⁹³	HCV, HIV	6502	Quality	Prescribed treatment for HCV	No	1
Carlson, 2013: Headache diagnoses among Iraq and Afghanistan war Veterans enrolled in VA: a gender comparison ²⁶⁸	Pain (Headache)	470215	Health Outcome	Prevalence and type of headache diagnosis	Mixed/ Unclear	3
Chatterjee, 2009: Gender differences in Veterans health administration mental health service use: Effects of age and psychiatric diagnosis ²⁶⁹	Mental health (multiple)	782789	Utilization	Mental health utilization (any mental health service within the VHA and any specialty mental health services in the VHA	Mixed/ Unclear	3
Cohen, 2010: Mental health diagnoses and utilization of VA non-mental health medical services among returning Iraq and Afghanistan Veterans ²⁷⁰	Mental health, utilization	249440	Utilization	Outpatient non-mental health services, primary care, medical subspecialty, ancillary services, laboratory tests/diagnostic procedures, emergency services, and hospitalizations	Mixed/ Unclear	3
Cone, 2011: Demographic determinants of response to statin medications ¹⁰¹	Cardiovascular (coronary artery disease)	5191	Quality	Achieving goal of LDL-C <100	Yes	0
Copeland, 2008: Treatment adherence and illness insight in Veterans with bipolar disorder ¹⁰²	Mental health (Bipolar)	435	Quality	Medication adherence (Morisky scale, no missed doses)	Yes	0
Copeland, 2014: Prevalence of suicidality among Hispanic and African American Veterans following surgery ¹⁰⁴	Mental health, surgery (organ, bone or joint, cancers, vascular, and amputations)	89995	Health Outcome	Diagnosis of suicidal behavior or ideation	No	2
Curran, 2009: Individual and program predictors of attrition from VA substance use treatment 105	Mental health (substance use disorder)	8064	Quality	Rates of attrition	Yes	1
Currie, 2008: An investigation of the quantity and type of female Veterans' responses to hepatitis C treatment screening and acceptance ²⁷¹	HCV	4201	Quality	HCV treatment screening	No	0



Author, Year: Title	Clinical area	Total N	Category	Outcomes	Disparity	Confi- dence
Curry, 2014: Lifetime major depression and comorbid disorders among current-era women Veterans ²⁷²	Mental health (Depression)	1700	Health Outcome	Lifetime major depressive disorder (MDD), rates of comorbid disorders	Mixed/ Unclear	0
Davis, 2014: Utilization of VA mental health and primary care services among Iraq and Afghanistan Veterans with depression: the influence of gender and ethnicity status ²⁷³	Mental health (Depression)	1556	Utilization	Use of VA mental health and primary care services, prescription of antidepressants	Mixed/ Unclear	1
Desai, 2006: Case-finding for depression among medical outpatients in the Veterans Health Administration ²⁷⁴	Mental health (Depression)	21489	Utilization	Depression screening, screening positive, follow- up evaluation, and subsequent diagnosis.	No	2
Doran, 2013: What drives frequent emergency department use in an integrated health system? National data from the Veterans Health Administration ²⁷⁵	Utilization (ED)	5531379	Utilization	VHA ED utilization	No	3
Duffy, 2012: Risk of smoking and receipt of cessation services among Veterans with mental disorders ¹¹¹	Smoking cessation	224193	Quality	Physician advised quitting, physician recommended medication, physician discussed quitting methods	No	3
Duggal, 2010: Comparison of outpatient health care utilization among returning women and men Veterans from Afghanistan and Iraq ²⁷⁶	Utilization (outpatient)	1620	Utilization	Outpatient utilization (basic, specialty, ancillary)	No	1
Egede, 2010: Longitudinal differences in glycemic control by race/ethnicity among Veterans with type 2 diabetes ¹¹²	Diabetes	8813	Quality	Mean change in A1c; odds of poor control (A1c >8%)	No	0
Egede, 2011: Longitudinal ethnic differences in multiple cardiovascular risk factor control in a cohort of US adults with diabetes ¹¹³	Cardiovascular disease, Diabetes	11203	Quality	CV risk factor control (glycemic, BP, LDL-C)	No	1
Egede, 2013: Differential impact of longitudinal medication non-adherence on mortality by race/ethnicity among Veterans with diabetes ¹¹⁷	Diabetes	629563	Health Outcome	Medication non-adherence associated mortality	No	3
Eisen, 2012: Mental and physical health status and alcohol and drug use following return from deployment to Iraq or Afghanistan ²⁷⁷	Physical and mental health status	596	Health Outcome	Mental health functioning, physical health functioning, alcohol use, drug use	No	0
Elhai, 2008: Outpatient medical and mental healthcare utilization models among military Veterans: results from the 2001 National Survey of Veterans ³³	Utilization (outpatient medical and mental health)	20048	Utilization	Number of outpatient healthcare visits (VA and non-VA) and receipt of mental health services	Yes	2
Ellis, 2013: Factors associated with delays in seeking treatment for stroke care in Veterans ¹²⁰	Cardiovascular (Stroke)	100	Utilization	Delay in seeking care for treatment for stroke care	No	1



Author, Year: Title	Clinical area	Total N	Category	Outcomes	Disparity	Confi- dence
El-Serag, 2014: Racial differences in the progression to cirrhosis and hepatocellular carcinoma in HCV-infected Veterans ¹²¹	HCV, cancer (liver)	149407	Health Outcome	Risk of cirrhosis or hepatocellular cancer	No	3
Ersek, 2013: A nationwide study comparing end-of-life care for men and women Veterans ²⁷⁸	End-of-life care	36618	Quality	Receipt of optimal EOL care (frequency of discussion of treatment goals with a family member, receipt of palliative consult, bereavement contact, and chaplain contact with a family member), family member ratings of care	No	2
Farmer, 2011: Gender differences in smoking and smoking cessation treatment: an examination of the organizational features related to care ²⁷⁹	Smoking cessation	15033	Quality	Patient-reported receipt of smoking cessation treatments	No	2
Fasoli, 2010: Predisposing characteristics, enabling resources and need as predictors of	Mental health (multiple)	421	Utilization	Mental health utilization (outpatient, inpatient, residential)	Mixed/ Unclear	2
utilization and clinical outcomes for Veterans receiving mental health services ²⁸⁰			Health Outcome	GAF, self-reported mental health (BASIS-24)	No	2
Fischer, 2008: Longitudinal patterns of health	Mental health	164150	Utilization	Retention in VA care	No	3
system retention among Veterans with schizophrenia or bipolar disorder ¹²³	(serious mental illness)		Health Outcome	5-year survival	No	3
Fontana, 2010: Female Veterans of Iraq and Afghanistan seeking care from VA specialized	Mental health (PTSD)	11256	Quality	Psychiatric disability and medical disability	Mixed/ Unclear	2
PTSD programs: Comparison with male Veterans and female war zone Veterans of previous eras ²⁸¹			Health Outcome	Diagnosis of PTSD, alcohol abuse/depression, drug abuse/depression, anxiety disorder, mood disorder, bipolar disorder, schizophrenia, medical problem; service connection for PTSD, other psychiatric disorder, or medical disorder		2
Frayne, 2006: Health status among 28,000 women Veterans. The VA Women's Health Program Evaluation Project ²⁸²	Mental health	679859	Health Outcome	Physical health survey	No	3
Frayne, 2007: Gender and use of care: planning for tomorrow's Veterans Health Administration ²⁸³	Women's health, utilization	4122381	Utilization	Inpatient and outpatient utilization	Mixed/ Unclear	3
Freedy, 2010: Gender differences in traumatic event exposure and mental health among Veteran primary care patients ²⁸⁴	Mental health	865	Health Outcome	Mental health diagnoses	Mixed/ Unclear	0
Garfield, 2011: Factors associated with receipt of adequate antidepressant pharmacotherapy by	Mental health (Depression)	26770	Quality	Receipt of some antidepressant therapy, adequate acute-phase pharmacotherapy, and adequate	No	2



Author, Year: Title	Clinical area	Total N	Category	Outcomes	Disparity	Confi- dence
VA patients with recurrent depression ²⁸⁵				continuation-phase pharmacotherapy		
Gellad, 2011: Longitudinal adherence to fecal occult blood testing impacts colorectal cancer screening quality ²⁸⁶	Cancer (colorectal)	1112645	Quality	Colorectal cancer screening	No	2
Goldstein, 2014: Heart matters: Gender and racial differences cardiovascular disease risk factor control among Veterans ¹³²	Cardiovascular disease	24965	Quality	Measures of blood pressure, LDL-C values, hemoglobin A1c levels	Mixed/ Unclear	2
Griffin, 2009: Are gender differences in colorectal cancer screening rates due to differences in self-reporting? ²⁸⁷	Cancer (colorectal)	345	Quality	Colorectal cancer screening	No	0
Grubaugh, 2009: Equity in Veterans Affairs disability claims adjudication in a national sample of Veterans ¹³⁹	Disability	20048	Quality	Disability benefits	Mixed/ Unclear	2
Harris, 2010: Associations between AUDIT-C and mortality vary by age and sex ²⁸⁸	Mental health (serious mental illness)	225092	Health Outcome	2-year mortality risk	Yes	3
Haskell, 2009: Pain among Veterans of Operations Enduring Freedom and Iraqi Freedom: Do women and men differ? ¹⁴²	Pain	153212	Health Outcome	Pain: reported any pain, reported moderate-severe pain, reported persistent pain	Mixed/ Unclear	3
Haskell, 2010: Gender differences in rates of depression, PTSD, pain, obesity, and military sexual trauma among Connecticut War Veterans of Iraq and Afghanistan ²⁸⁹	Mental health (Depression, PTSD), pain	1229	Health Outcome	Mental health diagnosis	Mixed/ Unclear	1
Haskell, 2011: The burden of illness in the first year home: Do male and female VA users differ in health conditions and healthcare utilization ²⁹⁰	General health	163812	Utilization	Utilization	Mixed/ Unclear	2
Haskell, 2012: Prevalence of painful musculoskeletal conditions in female and male Veterans in 7 years after return from deployment in Operation Enduring Freedom/Operation Iraqi Freedom ⁷	Pain (back problems, musculoskeletal conditions and joint disorders)	450329	Health Outcome	Prevalence of back problems, musculoskeletal conditions, and joint disorders	Yes	3
Haskell, 2014: Sex differences in patient and provider response to elevated low-density lipoprotein cholesterol ²⁹¹	Cardiovascular (lipid management)	41763	Quality	Ordering or adjusting of medication with elevated LDL	Yes	2
Hausmann, 2014: Patterns of sex and racial/ethnic differences in patient health care experiences in US Veterans Affairs hospitals ¹⁴⁷	General health	50471	Quality	Patient reports of positive and negative healthcare experiences at VA facilities	Mixed/ Unclear	2



Author, Year: Title	Clinical area	Total N	Category	Outcomes	Disparity	Confi- dence
Hawkins, 2010: Recognition and management of alcohol misuse in OEF/OIF and other Veterans in the VA: a cross-sectional study ²⁹²	Mental health (substance use disorder)	12092	Health Outcome	Alcohol misuse screening	No	2
Hawkins, 2012: Prevalence, predictors, and service utilization of patients with recurrent use of Veterans Affairs substance use disorder specialty care ²⁹³	Mental health (substance use disorder)	1640	Utilization	Utilization of substance use disorder specialty services following an index encounter	No	0
Heidenreich, 2009: Disparities in VA heart failure care ¹⁴⁸	Cardiovascular (heart failure)	NR - likely large	Quality	Guideline concordant heart failure care	Yes	2
Higgins, 2014: Persistent pain and comorbidity among Operation Enduring Freedom/Operation Iraqi Freedom/Operation New Dawn Veterans ¹⁴⁹	Pain (chronic)	5242	Health Outcome	Persistent pain (either self-rated scale, ICD-9 pain diagnosis, pain clinic visit, or opioid prescription)	Yes	1
Hoffmire, 2015: Changes in suicide mortality for Veterans and non-Veterans by gender and history of VHA service use, 2000-2010 ²⁹⁴	Mental health	173969	Health Outcome	Suicide rates (Standardized Mortality Ratio)	Yes	3
Hundt, 2014: Predisposing, enabling, and need factors as predictors of low and high psychotherapy utilization in Veterans ²⁹⁵	Mental health, Utilization	130331	Utilization	Psychotherapy utilization	Mixed/ Unclear	3
Ilgen, 2009: Exploratory data mining analysis identifying subgroups of patients with depression who are at high risk for suicide ¹⁵⁷	Mental health (Depression)	887869	Health Outcome	Suicide	No	2
Ilgen, 2010: Psychiatric diagnoses and risk of suicide in Veterans ²⁹⁶	Mental health (multiple)	3291891	Health Outcome	Suicide	No	3
Irmiter, 2007: Reinstitutionalization following psychiatric discharge among VA patients with serious mental illness: a national longitudinal study ¹⁵⁸	Mental health (serious mental illness)	35527	Health Outcome	Time to reinstitutionalization/rehospitalization	No	1
Iverson, 2011: Psychiatric diagnoses and neurobehavioral symptom severity among OEF/OIF VA patients with deployment-related traumatic brain injury: a gender comparison ²⁹⁷	Mental health (multiple), TBI	12605	Health Outcome	Mental health diagnoses	Mixed/ Unclear	2
Kales, 2010: Who receives outpatient monitoring during high-risk depression treatment periods? ¹⁶²	Mental health (Depression)	494673	Utilization	Number of outpatient visits following mental health hospitalization or outpatient initiation of antidepressant medication	No	3
Kaur, 2007: Gender differences in health care utilization among Veterans with chronic pain ²⁹⁸	Pain (chronic)	1218	Utilization	Number of clinic visits	Mixed/ Unclear	0



Author, Year: Title	Clinical area	Total N	Category	Outcomes	Disparity	Confi- dence
Kilbourne, 2006: Quality of care for substance use disorders in patients with serious mental illness ¹⁶⁷	Mental health (substance use disorder)	8083	Quality	Identification of substance use disorders, initiation of treatment, engagement in treatment	Mixed/ Unclear	1
Kilbourne, 2008: Guideline-concordant hepatitis C virus testing and notification among patients	HCV	19397	Quality	Receipt of HCV testing, notified ≤60 days	Mixed/ Unclear	2
with and without mental disorders ¹⁶⁸			Health Outcome	HCV positive	No	2
Kimerling, 2011: Military sexual trauma and patient perceptions of Veteran Health Administration health care quality ¹⁷⁰	Mental health (sexual trauma)	164632	Quality	Patient satisfaction with VHA outpatient care	Mixed/ Unclear	2
Leslie, 2011: VA health care utilization and costs among male and female Veterans in the year after service in Afghanistan and Iraq ²⁹⁹	Utilization	406463	Utilization	Utilization, service-connected disability	Mixed/ Unclear	3
Lund, 2013: Patient and Facility Characteristics Associated with Benzodiazepine Prescribing for Veterans with PTSD ³⁰⁰	Mental health (PTSD)	495309	Quality	Benzodiazepine prescription	Yes	3
Lynch, 2015: Geographic and racial/ethnic variations in patterns of multimorbidity burden in patients with type 2 diabetes ¹⁸⁵	Diabetes	892223	Health Outcome	Multimorbidity	Mixed/ Unclear	3
Maguen, 2010: Gender differences in mental health diagnoses among Iraq and Afghanistan Veterans enrolled in Veterans affairs health care ³⁰¹	Mental health (multiple)	329049	Health Outcome	Mental health diagnoses (depression, PTSD, substance use, adjustment disorder, anxiety, alcohol use disorder, eating disorders)	Mixed/ Unclear	2
Montgomery, 2014: Services utilization among recently homeless Veterans: a gender-based comparison ³⁰²	Utilization	584	Utilization	Utilization: inpatient, outpatient, ED	Mixed/ Unclear	1
Phillips, 2015: Racial/ethnic disparities in monitoring metabolic parameters for patients with schizophrenia receiving antipsychotic medications ²⁰⁰	Mental health (serious mental illness)	30258	Quality	Monitoring of metabolic dysregulation	No	1
Pugh, 2006: Assessing potentially inappropriate prescribing in the elderly Veterans Affairs population using the HEDIS 2006 quality measure ²⁰⁵	Geriatrics, Prescribing	1096361	Quality	Potentially inappropriate prescribing based on HEDIS criteria	Yes	3
Pugh, 2008: Potentially inappropriate prescribing for the elderly: effects of geriatric care at the patient and health care system level ²⁰⁶	Geriatrics, Prescribing	850154	Quality	Potentially inappropriate prescribing in the elderly	Yes	3

Author, Year: Title	Clinical area	Total N	Category	Outcomes	Disparity	Confi- dence
Pugh, 2011: Trends in use of high-risk medications for older Veterans: 2004 to 2006 ²⁰⁷	Geriatrics, Prescribing	1567467	Quality	Use of high-risk medications for the elderly (HRME)	Yes	3
Rogers, 2014: Healthcare utilization following mild traumatic brain injury in female Veterans ²¹²	ТВІ	12144	Utilization	Utilization	Mixed/ Unclear	2
Runnals, 2013: Self-reported pain complaints among Afghanistan/Iraq era men and women Veterans with comorbid posttraumatic stress disorder and major depressive disorder ³⁰³	Pain, Mental health (PTSD, MDD)	1614	Health Outcome	Pain: back, muscle, and headaches	Yes	0
Sajatovic, 2006: Self-reported medication treatment adherence among Veterans with bipolar disorder ³⁰⁴	Mental health (Bipolar)	184	Quality	Self-report of medication adherence	No	1
Sajatovic, 2007: Treatment adherence with lithium and anticonvulsant medications among patients with bipolar disorder ²¹⁷	Mental health (Bipolar)	44637	Quality	Adherence	No	1
Sambamoorthi, 2012: Decomposing gender differences in low-density lipoprotein cholesterol among Veterans with or at risk for cardiovascular illness ²¹⁹	Cardiovascular (lipid management)	527568	Quality	LDL-C greater than or equal to 130	Yes	3
Sayer, 2014: Gender differences in VA disability status for PTSD over time ³⁰⁵	Mental health (PTSD)	2998	Quality	Gain or loss of PTSD disability status over a 10-year period	No	1
Schwartz, 2015: Gender differences in antipsychotics prescribed to Veterans with serious mental illness ³⁰⁶	Mental health (serious mental illness)	4510	Quality	Likelihood of incident prescription of APMs with low versus medium/high metabolic risk, adjusting for fiscal year of prescribing and selected Veteran demographic, mental health and physical health characteristics	No	1
Seal, 2011: Substance use disorders in Iraq and Afghanistan Veterans in VA healthcare, 2001-2010: Implications for screening, diagnosis and treatment ²²⁶	Mental health (substance use disorder)	456502	Health Outcome	Presence or absence of substance use disorders (alcohol or drug use disorder)	No	3
Seng, 2013: Prescription headache medication in OEF/OIF Veterans: results from the Women Veterans Cohort Study ³⁰⁷	Pain (Headache)	551	Quality	Taking prescription medication for headache	Mixed/ Unclear	0
Seyfried, 2011: Predictors of suicide in patients with dementia ³⁰⁸	Dementia	294952	Health Outcome	Suicide	No	3
Singh, 2007: Effect of health-related quality of life on women and men's Veterans Affairs (VA) health care utilization and mortality ³⁰⁹	Utilization (inpatient, outpatient)	36500	Utilization	Inpatient and outpatient utilization	No	2



Author, Year: Title	Clinical area	Total N	Category	Outcomes	Disparity	Confi- dence
Spoont, 2015: Are there racial/ethnic disparities in VA PTSD treatment retention? ²³¹	Mental health (PTSD)	6788	Quality	PTSD treatment retention	No	1
Street, 2013: Gender differences among Veterans deployed in support of the wars in Afghanistan and Iraq ³¹⁰	Mental health (multiple)	2344	Health Outcome	Mental health conditions	Mixed/ Unclear	1
Taber, 2016: Overall graft loss versus death- censored graft loss: unmasking the magnitude of racial disparities in outcomes among US kidney transplant recipients ²³²	Renal	4918	Health Outcome	Overall graft loss, death and death-censored graft loss	No	1
Teh, 2008: Gender differences in health-related quality of life for Veterans with serious mental illness ³¹¹	Mental health (serious mental illness)	18017	Health Outcome	Health-related quality of life – measured via SF-36 (mental health status, physical health status, activities of daily living), global health status question, question on ADL limitations, health interfered with social activities, and extent of bodily pain	Mixed/ Unclear	2
Tiwari, 2008: Guideline-consistent antidepressant treatment patterns among Veterans with diabetes and major depressive disorder ²³³	Mental health (Depression), Diabetes	3953	Quality	Proportion who have guideline-consistent antidepressant treatment	No	1
Tsai, 2014: National comparison of literally homeless male and female VA service users: entry characteristics, clinical needs, and service patterns ³¹²	Chronic Medical conditions and mental health	119947	Health Outcome	Rating of physical health, chronic medical conditions	Mixed/ Unclear	3
Tseng, 2006: Are there gender differences in diabetes care among elderly Medicare enrolled Veterans? ³¹³	Diabetes	235147	Quality	Hemoglobin A1c, LDL-C values, and eye exams; intermediate outcomes were hemoglobin A1c and LDL-C values below recommended thresholds	Mixed/ Unclear	3
Tseng, 2006: Diabetes care among Veteran women with disability ²³⁶	Diabetes	76874	Quality	Hemoglobin A1c and LDL-C screening and control	Mixed/ Unclear	2
Tseng, 2007: The association between mental health functioning and nontraumatic lower extremity amputations in Veterans with diabetes ²³⁷	Diabetes	114890	Health Outcome	Major and minor non-traumatic lower extremity amputations	No	3
Vimalananda, 2011: Gender disparities in lipid-lowering therapy among Veterans with diabetes ³¹⁴	Diabetes	111906	Quality	Lipid Lowering Therapy	Yes	3
Vimalananda, 2013: Accounting for clinical action reduces estimates of gender disparities in lipid management for diabetic Veterans ³¹⁵	Diabetes	668209	Quality	Quality outcomes: low density lipoprotein (LDL-C) levels and clinical action for lipid management	Yes	3



Author, Year: Title	Clinical area	Total N	Category	Outcomes	Disparity	Confi- dence
Vimalananda, 2013: Cardiovascular disease risk	Cardiovascular	2527496	Quality	Hypertension, hyperlipidemia, obesity	No	2
factors among women Veterans at VA medical facilities ²⁴⁰	disease		Health Outcome	Diabetes diagnosis	No	2
Virani, 2011: Frequency and correlates of treatment intensification for elevated cholesterol levels in patients with cardiovascular disease ³¹⁶	Cardiovascular disease	22888	Quality	Intensification of lipid lowering	Yes	2
Virani, 2015: Gender disparities in evidence- based statin therapy in patients with cardiovascular disease ³¹⁷	Cardiovascular (Ischemic heart disease)	972532	Quality	Any statin prescription, high-intensity statin prescription	Yes	2
Vogt, 2011: Gender differences in combat- related stressors and their association with postdeployment mental health in a nationally representative sample of US OEF/OIF Veterans ³¹⁸	Mental health (multiple)	592	Health Outcome	Mental health (PTSD symptomatology, depression, mental health functioning, substance abuse)	No	0
Weimer, 2013: Sex differences in the medical care of VA patients with chronic non-cancer pain ³¹⁹	Pain (chronic pain)	17583	Utilization	ED visits for pain-related complaint, primary care utilization	Mixed/ Unclear	2
			Quality	Prescribed chronic opioid therapy, prescribed benzodiazepine therapy, receiving physical therapy, receiving urine drug testing	Mixed/ Unclear	2
			Health Outcome	Diagnosis of 2 or more pain conditions	Yes	2
Westermeyer, 2009: A comparison of substance use disorder severity and course in American	Mental health	362	Utilization	Mental healthcare utilization	Mixed/ Unclear	1
Indian male and female Veterans ³²⁰			Health Outcome	Mental health diagnoses	No	1
Wheeler, 2009: Women Veterans and outcomes	Cardiovascular	13495	Quality	HF outcomes	No	2
after acute myocardial infarction ³²¹	disease		Health Outcome	HF outcomes	No	2
Whitehead, 2014: Improving trends in gender disparities in the Department of Veterans Affairs: 2008–2013 ⁸	Women's health	Ranges by outcome: 1820 to 107,659	Quality	Gender differences by year in % screened for depression, PTSD, cholesterol management for patients with DM and IHD	Mixed/ Unclear	2
Women Veterans Health Strategic Health Care Group, 2012: Gender Differences in Performance Measures, VHA 2008-2011 ¹¹	Preventive and ambulatory care	NR, but national VA data	Quality	Clinical quality performance measures	Mixed/ Unclear	2
Wright, 2006: Patient satisfaction of female and	General health	74662	Quality	Self-rated quality of care	Mixed/	2



Author, Year: Title	Clinical area	Total N	Category	Outcomes	Disparity	Confi- dence
male users of Veterans Health Administration services ³²²					Unclear	
Wright, 2012: Comparing the Care of Men and Women Veterans in the Department of Veterans Affairs ³²³	General health	238272	Quality	Key patient-centered care measures, satisfaction with and perception of care	No	3
Zeber, 2007: Self-reported access to general medical and psychiatric care among Veterans with bipolar disorder ²⁴⁹	Mental health (Bipolar)	435	Utilization	Patient perception of access to health and mental health	No	0
Zinzow, 2008: Sexual assault, mental health, and service use among male and female Veterans seen in Veterans Affairs primary care clinics: a multi-site study ³²⁴	Mental health, Utilization	816	Utilization	Overall utilization	No	0

APPENDIX K. HEALTH DISPARITIES IN VETERANS WITH A MENTAL HEALTH CONDITION

Table. Health Disparities in Veterans with a Mental Health Condition

Author, Year: Title	Clinical area	Total N	Category	Outcomes	Disparity	Confi- dence
Ahmadi, 2011: Post-traumatic stress disorder,	Cardiovascular	637	Quality	Coronary calcium levels	Yes	1
coronary atherosclerosis, and mortality ³²⁵	disease		Health Outcome	Cardiovascular mortality	Yes	1
Banerjea, 2007: Chronic illness with complexities: Mental illness and substance use among Veteran clinic users with diabetes ⁷⁸	Diabetes, co- occurring substance use and mental health disorders in patients with diabetes	485893	Health Outcome	Mental health status, substance use disorder, combined mental health and substance use disorder, access to care, and diabetes-related health complications	Yes	3
Boehmer, 2016: Dental care in an equal access system valuing equity: Are there racial disparities? ⁸³	Dental	71315	Quality	Receipt of root canal vs extraction	Mixed/ Unclear	0
Borrero, 2013: Adherence to hormonal contraception among women Veterans: differences by race/ethnicity and contraceptive supply ⁸⁵	Women's health (hormonal contraceptives)	6946	Health Outcome	Adherence to hormonal contraceptive medication (time between refills, total months of contraceptive coverage, whether the woman had contraceptive coverage during the last week of FY 2008)	Yes	1
Burnett-Zeigler, 2011: Perceptions of quality of health care among Veterans with psychiatric disorders ²⁶⁷	Mental health, Quality of Care	55578	Quality	Perception of quality of care	Mixed/ Unclear	1
Butt, 2006: Rates and predictors of hepatitis C virus treatment in HCV-HIV-coinfected subjects ⁹³	HCV, HIV	6502	Quality	Prescribed treatment for HCV	Yes	1
Chan, 2009: Health care utilization and its costs for depressed Veterans with and without comorbid PTSD symptoms ³²⁶	Mental health (Depression)	606	Utilization	Utilization (outpatient, general medical, mental health, inpatient, antidepressant use)	Mixed/ Unclear	1
Cohen, 2010: Maintenance of risk factor control in diabetic patients with and without mental health conditions after discharge from a cardiovascular risk reduction clinic ³²⁶	Diabetes	231	Quality	Hemoglobin A1c level, blood pressure	No	0
Cohen, 2010: Mental health diagnoses and utilization of VA non-mental health medical services among returning Iraq and	Mental health, Utilization	249440	Utilization	Outpatient non-mental health services, primary care, medical subspecialty, ancillary services, laboratory tests/diagnostic procedures, emergency	No	3



Author, Year: Title	Clinical area	Total N	Category	Outcomes	Disparity	Confi- dence
Afghanistan Veterans ²⁷⁰				services, and hospitalizations		
Copeland, 2011: Ethnicity and race variations in receipt of surgery among Veterans with and without depression ¹⁰³	Surgery, Mental health (Depression)	309068	Quality	Coronary artery bypass graft (CABG), vascular, hip/knee, or digestive system surgeries	Yes	2
Copeland, 2015: Serious mental illnesses associated with receipt of surgery in retrospective analysis of patients in the Veterans Health Administration ³²⁷	Mental health (serious mental illness)	321131	Quality	Qualifying inpatient operations were invasive procedures requiring either preoperative or immediate (same-day) postoperative hospitalization with at least one overnight. For patients with multiple qualifying operations, the first surgery during the study period FY2006-FY2009 was used.	No	3
Curran, 2009: Individual and program predictors of attrition from VA substance use treatment ¹⁰⁵	Mental health (substance use disorder)	8064	Quality	Rates of attrition	Mixed/ Unclear	1
Damon, 2015: Access to PTSD care among	Mental health	424211	Utilization	Utilization of specialty mental health services	Yes	3
Veterans with and without substance use diagnoses ³²⁹	(PTSD and substance use disorders)		Quality	Attended recommended number of psychotherapy sessions	Yes	3
Desai, 2006: Case-finding for depression among medical outpatients in the Veterans Health Administration ²⁷⁴	Mental health (Depression)	21489	Quality	Depression screening	Yes	2
Dobie, 2006: Posttraumatic stress disorder screening status is associated with increased	Mental health (PTSD)	2578	Utilization	Primary care, subspecialty clinics, ancillary care, surgical procedures, ED visits	Mixed/ Unclear	2
VA medical and surgical utilization in women ³²⁸			Quality	Outpatient diagnostic tests	Yes	2
Doran, 2013: What drives frequent emergency department use in an integrated health system? National data from the Veterans Health Administration ²⁷⁵	Utilization (ED)	5531379	Utilization	VHA ED utilization	Yes	3
Duffy, 2012: Risk of smoking and receipt of cessation services among Veterans with mental disorders ¹¹¹	Smoking cessation	224193	Quality	Physician advised quitting, physician recommended medication, physician discussed quitting methods	Mixed/ Unclear	3
Egede, 2010: Longitudinal differences in glycemic control by race/ethnicity among Veterans with type 2 diabetes ¹¹²	Diabetes	8813	Quality	Mean change in A1c; odds of poor control (A1c >8%)	Yes	0
Egede, 2011: Longitudinal ethnic differences in multiple cardiovascular risk factor control	Cardiovascular disease, Diabetes	11203	Quality	Cardiovascular risk factor control (glycemic, BP, LDL-C)	No	1



Author, Year: Title	Clinical area	Total N	Category	Outcomes	Disparity	Confi- dence
in a cohort of US adults with diabetes ¹¹³						
Egede, 2013: Differential impact of longitudinal medication non-adherence on mortality by race/ethnicity among Veterans with diabetes ¹¹⁷	Diabetes	629563	Health Outcome	Medication non-adherence associated mortality	Mixed/ Unclear	3
Elhai, 2008: Outpatient medical and mental healthcare utilization models among military Veterans: results from the 2001 National Survey of Veterans ³³	Utilization (outpatient medical and mental health)	20048	Utilization	Number of outpatient healthcare visits (VA and non-VA) and receipt of mental health services	Yes	2
Fasoli, 2010: Predisposing characteristics, enabling resources and need as predictors of	Mental health (multiple)	421	Utilization	Mental health utilization (outpatient, inpatient, residential)	Mixed/ Unclear	2
utilization and clinical outcomes for Veterans receiving mental health services ²⁸⁰			Health Outcome	GAF, self-reported mental health (BASIS-24)	No	2
Frayne, 2010: Mental illness-related disparities in length of stay: algorithm choice influences results ³²⁹	Mental health, Utilization	92255	Utilization	Average length of stay	Yes	1
Frayne, 2011: Medical care needs of returning Veterans with PTSD: their other burden ³³⁰	Mental health (PTSD)	90558	Health Outcome	Mean number of medical conditions (comorbidities)	Yes	2
Ganzini, 2010: End-of-life care for Veterans with schizophrenia and cancer ³³¹	End-of-life care	256	Quality	Quality of end-of-life care in Veterans with cancer	No	0
Garfield, 2011: Factors associated with receipt of adequate antidepressant pharmacotherapy by VA patients with recurrent depression ²⁸⁵	Mental health (Depression)	26770	Quality	Receipt of <i>some</i> antidepressant therapy, adequate acute-phase pharmacotherapy, and adequate continuation-phase pharmacotherapy	Mixed/ Unclear	1
Gerber, 2015: Hormone therapy use in women Veterans accessing Veterans Health Administration care: a national cross-sectional study ¹³⁰	Women's health (hormone therapy)	157195	Quality	Prescription of hormone therapy	Yes	3
Greenawalt, 2013: Posttraumatic stress disorder and odds of major invasive procedures among U.S. Veterans Affairs patients ³³²	Mental health (PTSD)	501489	Quality	Odds of invasive hip/knee, digestive system, coronary artery bypass graft (CABG)/percutaneous coronary intervention, and vascular procedures	Yes	3
Hawkins, 2012: Prevalence, predictors, and service utilization of patients with recurrent use of Veterans Affairs substance use disorder specialty care ²⁹³	Mental health (substance use disorder)	1640	Utilization	Utilization of substance use disorder specialty services following an index encounter	Mixed/ Unclear	0



Author, Year: Title	Clinical area	Total N	Category	Outcomes	Disparity	Confi- dence
Heidenreich, 2009: Disparities in VA heart failure care ¹⁴⁸	Cardiovascular (heart failure)	NR - likely large	Health Outcome	Mortality, rehospitalization	Yes	2
			Quality	Guideline concordant heart failure care	No	2
Higgins, 2014: Persistent pain and comorbidity among Operation Enduring Freedom/Operation Iraqi Freedom/Operation New Dawn Veterans ¹⁴⁹	Pain (chronic)	5242	Health Outcome	Persistent pain (either self-rated scale, ICD-9 pain diagnosis, pain clinic visit, or opioid prescription)	Yes	1
Himelhoch, 2007: Understanding associations between serious mental illness and HIV among patients in the VA health system ³³⁵	HIV	279590	Health Outcome	HIV diagnosis	No	3
Hunter, 2015: Health care utilization patterns among high-cost VA patients with mental health conditions ³³⁶	Mental health	261515	Utilization	Inpatient (number, LOS [behavioral, residential-domiciliary, medical-surgical, long-term care]), and outpatient (mental health, ED, primary care, specialty) utilization	Mixed/ Unclear	3
Ilgen, 2009: Exploratory data mining analysis identifying subgroups of patients with depression who are at high risk for suicide ¹⁵⁷	Mental health (Depression)	887869	Health Outcome	Suicide	Yes	2
Ilgen, 2010: Psychiatric diagnoses and risk of suicide in Veterans ²⁹⁶	Mental health (multiple)	3291891	Health Outcome	Suicide	Mixed/ Unclear	3
Irmiter, 2007: Reinstitutionalization following psychiatric discharge among VA patients with serious mental illness: a national longitudinal study ¹⁵⁸	Mental health (serious mental illness)	35527	Health Outcome	Time to reinstitutionalization/rehospitalization	Yes	1
Kaplowitz, 2006: Health care utilization and receipt of cholesterol testing by Veterans with and those without mental illness ³³³	Cardiovascular (lipid management)	64490	Quality	Cholesterol screening	Yes	2
Kazerooni, 2014: Predictors of adherence to hormonal contraceptives in a female Veteran population ¹⁶⁵	Women's health (hormonal contraceptives)	805	Health Outcome	Adherence to hormonal contraceptive medication (medication possession ratio >.9)	No	0
Kilbourne, 2006: Access to and satisfaction with care comparing patients with and without serious mental illness ³³⁴	Mental health (serious mental illness)	7187	Quality	Self-report ratings on access to and satisfaction with care questions from the LHSV	Yes	1
Kilbourne, 2006: Quality of care for substance use disorders in patients with serious mental illness ¹⁶⁷	Mental health (substance use disorder)	8083	Quality	Identification of substance use disorders, initiation of treatment, engagement in treatment	Mixed/ Unclear	1
Kilbourne, 2008: Guideline-concordant	HCV	19397	Quality	Receipt of HCV testing, notified ≤60 days	Mixed/	2



Author, Year: Title	Clinical area	Total N	Category	Outcomes	Disparity	Confi- dence
hepatitis C virus testing and notification among patients with and without mental disorders ¹⁶⁸			Health Outcome	HCV positive	Unclear Mixed/ Unclear	2
Kilbourne, 2008: Quality of care for cardiovascular disease-related conditions in patients with and without mental disorders ¹⁶⁹	Cardiovascular (hyperlipidemia screening)	46430	Quality	Hyperlipidemia screening, receipt of a foot exam, eye exam, renal test, and hemoglobin A1c >9	Mixed/ Unclear	2
Kilbourne, 2009: Are VA patients with serious mental illness dying younger? ³³⁵	Mental health (serious mental illness)	5000888	Health Outcome	Mortality (all-cause and heart disease-specific), years of potential life lost (YPLLs)	Mixed/ Unclear	3
Kilbourne, 2009: Excess heart-disease-related mortality in a national study of patients with mental disorders: identifying modifiable risk factors ³³⁶	Cardiovascular	147193	Health Outcome	Heart disease mortality	Mixed/ Unclear	3
Kodl, 2010: Mental health, frequency of healthcare visits, and colorectal cancer screening ³³⁷	Cancer (colorectal)	885	Quality	Colorectal cancer screening	Yes	0
Krein, 2006: Diabetes treatment among VA	Diabetes	36546	Utilization	Inpatient, outpatient utilization	No	1
patients with comorbid serious mental illness ³³⁸			Quality	HbA1c screening, high-risk HbA1c, LDL-C screening, high risk LDL-C, cholesterol screening	No	1
Lehavot, 2013: Barriers to care for women Veterans with posttraumatic stress disorder and depressive symptoms ³³⁹	Mental health	3593	Quality	Reported unmet healthcare needs	Yes	0
Lehavot, 2015: Posttraumatic stress disorder symptom severity and socioeconomic factors associated with Veterans Health Administration use among women Veterans ³⁴⁴	Mental health, General VA use	617	Utilization	Utilization of VA healthcare within past year	Mixed/ Unclear	0
Lund, 2013: Patient and Facility Characteristics Associated with Benzodiazepine Prescribing for Veterans with PTSD ³⁰⁰	Mental health (PTSD)	495309	Quality	Benzodiazepine prescription	Yes	3
Lynch, 2014: Impact of medical and psychiatric multi-morbidity on mortality in diabetes: emerging evidence ³⁴⁰	Diabetes	625903	Health Outcome	Mortality	Yes	2
Maguen, 2013: The relationship between body mass index and mental health among Iraq and Afghanistan Veterans ³⁴¹	Mental health, BMI	496722	Quality	BMI	Yes	3



Author, Year: Title	Clinical area	Total N	Category	Outcomes	Disparity	Confi- dence
Mattocks, 2015: Infertility care among OEF/OIF/OND women Veterans in the Department of Veterans Affairs ¹⁸⁷	Women's health (Reproductive health)	1323	Quality	Received an infertility assessment	No	0
Morden, 2010: Quality of care for cardiometabolic disease: associations with mental disorder and rurality ³⁴²	Cardiovascular (hypertension)	23780	Quality	Blood pressure control, poor blood pressure, Foot exam, retinal exam, renal testing, hemoglobin A1c >9, LDL-C <100, blood pressure control	Mixed/ Unclear	2
Morden, 2012: Eight-year trends of cardiometabolic morbidity and mortality in	Mental health (schizophrenia),	130724	Quality	Hypertension, BMI >30kg/m2, dyslipidemia	Mixed/ Unclear	2
patients with schizophrenia ³⁴³	Cardiometabolic illness		Health Outcome	Diabetes, coronary artery disease, mortality	Mixed/ Unclear	2
Nelson, 2011: Adherence to antihyperlipidemic medication and lipid control in diabetic Veterans Affairs patients with psychotic disorders ³⁴⁴	Diabetes	124	Quality	Adherence, lipid control	Mixed/ Unclear	-1
Nelson, 2011: Medication adherence and glycemic control in patients with psychotic disorders in the Veterans Affairs healthcare system ³⁴⁵	Mental health (serious mental illness)	124	Quality	Medication adherence, glycemic control	No	-1
Partin, 2010: The interrelationships between and contributions of background, cognitive, and environmental factors to colorectal cancer screening adherence ³⁵¹	Cancer (colorectal)	2416	Quality	Colorectal cancer screening adherence	No	1
Phillips, 2015: Racial/ethnic disparities in monitoring metabolic parameters for patients with schizophrenia receiving antipsychotic medications ²⁰⁰	Mental health (serious mental illness)	30258	Quality	Monitoring of metabolic dysregulation	Mixed/ Unclear	1
Plomondon, 2007: Severe mental illness and mortality of hospitalized ACS patients in the VHA ³⁵²	Cardiovascular (Acute Coronary Syndrome)	14194	Health Outcome	1-year all-cause mortality, combined 1-year all-cause mortality/re-hospitalization	No	2
Pugh, 2008: Potentially inappropriate prescribing for the elderly: effects of geriatric care at the patient and health care system level ²⁰⁶	Geriatrics, prescribing	850154	Quality	Potentially inappropriate prescribing in the elderly	Yes	3
Runnals, 2013: Self-reported pain complaints among Afghanistan/Iraq era men and women Veterans with comorbid posttraumatic stress disorder and major depressive disorder ³⁰³	Pain, Mental health (PTSD, MDD)	1614	Health Outcome	Pain: back, muscle, and headaches	Yes	0
Ryan, 2015: Predicting utilization of	Mental health,	133	Utilization	VHA service utilization	Mixed/	1



Author, Year: Title	Clinical area	Total N	Category	Outcomes	Disparity	Confi- dence
healthcare services in the Veterans Health Administration by returning women Veterans: The role of trauma exposure and symptoms of posttraumatic stress ³⁵³	Utilization				Unclear	
Sajatovic, 2006: Self-reported medication treatment adherence among Veterans with bipolar disorder ³⁰⁴	Mental health (bipolar)	184	Quality	Self-report of medication adherence	No	0
Sambamoorthi, 2012: Decomposing gender differences in low-density lipoprotein cholesterol among Veterans with or at risk for cardiovascular illness ²¹⁹	Cardiovascular (lipid management)	527568	Quality	LDL-C greater than or equal to 130	Mixed/ Unclear	3
Seal, 2011: Substance use disorders in Iraq and Afghanistan Veterans in VA healthcare, 2001-2010: Implications for screening, diagnosis and treatment ²²⁶	Mental health (substance use disorder)	456502	Health Outcome	Presence or absence of substance use disorders (alcohol or drug use disorder)	Yes	3
Seyfried, 2011: Predictors of suicide in patients with dementia ³⁰⁸	Dementia	294952	Health Outcome	Suicide	Mixed/ Unclear	3
Shaw, 2014: Posttraumatic stress disorder and risk of spontaneous preterm birth ²²⁷	Women's health (PTSD, preterm birth)	16334	Health Outcome	Spontaneous preterm birth	Yes	1
Sullivan, 2015: Influence of schizophrenia diagnosis on providers' practice decisions ³⁴⁶	Mental health (schizophrenia)	275	Quality	Likelihood of referral to weight reduction, pain management, sleep study	Mixed/ Unclear	1
Taveira, 2008: Efficacy of a pharmacist-led cardiovascular risk reduction clinic for diabetic patients with and without mental health conditions ³⁴⁷	Cardiovascular	297	Quality	Total cholesterol, LDL-C, hemoglobin A1c, SBP,	Mixed/ Unclear	-1
Trief, 2006: Post-traumatic stress disorder and diabetes: co-morbidity and outcomes in a	Diabetes	14438	Quality	Hemoglobin A1c level, cholesterol, weight, BMI	Mixed/ Unclear	2
male Veterans sample ³⁴⁸			Health Outcome	Depression, substance use disorder diagnoses	Yes	2
Tseng, 2007: The association between mental health functioning and nontraumatic lower extremity amputations in Veterans with diabetes ²³⁷	Diabetes	114890	Health Outcome	Major and minor non-traumatic lower extremity amputations	Mixed/ Unclear	3
Weitlauf, 2013: Receipt of cervical cancer screening in female Veterans: impact of posttraumatic stress disorder and depression ³⁴⁹	Cancer (cervical)	34123	Quality	Cervical cancer screening	Mixed/ Unclear	2



Evidence-based Synthesis Program

Author, Year: Title	Clinical area	Total N	Category	Outcomes	Disparity	Confi- dence
Yee, 2011: Mental illness: is there an association with cancer screening among women Veterans? ³⁵⁰	Cancer (breast)	606	Quality	Breast cancer screening, colon cancer screening (fecal occult blood test in 3 years, flexible sigmoidoscopy in 5 years, or colonoscopy in 10 years), cervical cancer screening (pap smear 1-3 years)	Mixed/ Unclear	0
Zivin, 2007: Suicide mortality among individuals receiving treatment for depression in the Veterans Affairs health system: Associations with patient and treatment setting characteristics ²⁵⁴	Mental health (Depression)	807694	Health Outcome	Suicide mortality	Mixed/ Unclear	3



APPENDIX L. HEALTH DISPARITIES ACCORDING TO AGE

Evidence Map. Health Disparities in Veterans According to Age

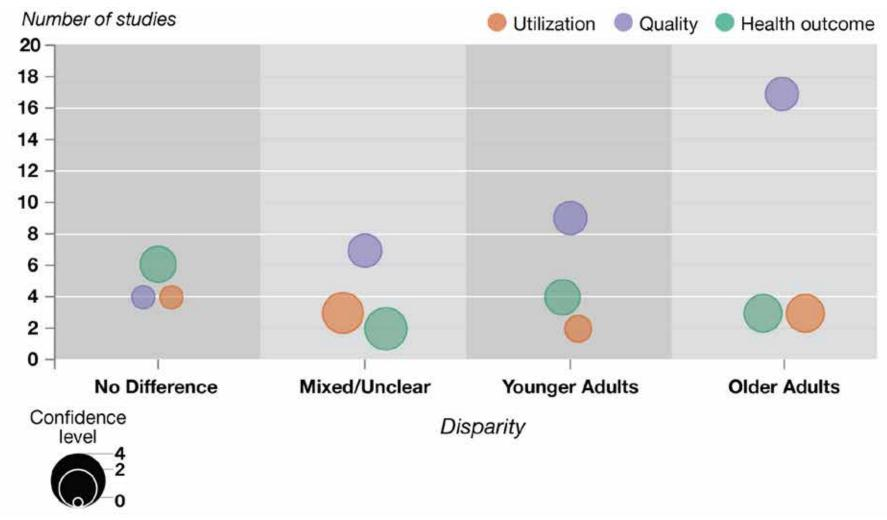




Table. Health Disparities in Veterans According to Age

Author, Year: Title	Clinical area	Total N	Category	Outcomes	Disparity	Confi- dence
Aliaga, 2007: Mental health encounters and diagnoses following deployment to Iraq and/or Afghanistan, US Armed Forces, 2001–2006 ²⁶³	Mental health diagnoses	865674	Health Outcome	PTSD diagnosis	Younger Adults	2
Banerjea, 2007: Chronic illness with complexities: Mental illness and substance use among Veteran clinic users with diabetes ⁷⁸	Diabetes, co-occurring substance use and mental health disorders in patients with diabetes	485893	Health Outcome	Mental health status, substance use disorder, combined mental health and substance use disorder, access to care, and diabetes-related health complications	Older Adults	3
Banerjea, 2009: Mental illness and substance use disorders among women Veterans with diabetes ⁷⁹	Mental health in women with diabetes	16368	Health Outcome	Serious mental illness and/or substance use disorder diagnoses	Younger Adults	2
Bierman, 2007: Sex differences in inappropriate prescribing among elderly Veterans ⁸²	Geriatrics, Prescribing	965756	Quality	Zhan criteria for inappropriate prescribing for older adults	Older Adults	2
Boehmer, 2016: Dental care in an equal access system valuing equity: Are there racial disparities? ⁸³	Dental	71315	Quality	Receipt of root canal vs extraction	Older Adults	0
Buchanan, 2014: The quality of care provided to patients with varices in the department of Veterans Affairs ⁸⁸	Varices-related care	550	Quality	Rate of meeting specified quality indicators for varices-related care	Older Adults	1
Burnett-Zeigler, 2011: Perceptions of quality of health care among Veterans with psychiatric disorders ²⁶⁷	Mental health, Quality of Care	55578	Quality	Perception of quality of care	Younger Adults	1
Butt, 2006: Rates and predictors of hepatitis C virus treatment in HCV-HIV-coinfected subjects ⁹³	HCV, HIV	6502	Quality	Prescribed treatment for HCV	Older Adults	1
Cecere, 2012: Adherence to long-acting inhaled therapies among patients with chronic obstructive pulmonary disease (COPD) ⁹⁶	Chronic obstructive pulmonary disease	376	Quality	Medication adherence	Younger Adults	2
Chumbler, 2012: Does inpatient quality of care differ by age among US Veterans with ischemic stroke? ³⁵¹	Cardiovascular (Stroke)	3939	Quality	Quality indicators: dysphagia screening, NIHSS completed, thrombolysis given, antithrombotic therapy, HD2, DVT prophylaxis, early ambulation, fall risk assessment, pressure ulcer risk assessment, rehabilitation consultation/FIM, antithrombotic	Mixed/ Unclear	1



Author, Year: Title	Clinical area	Total N	Category	Outcomes	Disparity	Confi- dence
				therapy, discharge, atrial fibrillation management, smoking cessation counseling, stroke education		
Chumbler, 2013: Postdischarge quality of care: do age disparities exist among Department of Veterans Affairs ischemic stroke patients? ³⁵²	Cardiovascular (Stroke)	3196	Quality	Post-stroke care quality indicators	None Found	1
Cone, 2011: Demographic determinants of response to statin medications ¹⁰¹	Cardiovascular (coronary artery disease)	5191	Quality	Achieving goal of LDL-C <100	Mixed/ Unclear	0
Copeland, 2008: Treatment adherence and illness insight in Veterans with bipolar disorder ¹⁰²	Mental health	435	Quality	Medication adherence (Morisky scale, no missed doses)	Younger Adults	0
Curran, 2009: Individual and program predictors of attrition from VA substance use treatment ¹⁰⁵	Mental health (substance use disorder)	8064	Quality	Rates of attrition	Older Adults	1
Desai, 2006: Case-finding for depression among medical outpatients in the Veterans Health Administration ²⁷⁴	Mental health (Depression)	21489	Quality	Depression screening, screening positive, follow-up evaluation, and subsequent diagnosis	Younger Adults	2
			Health Outcome	Screening positive	Younger Adults	2
DiNapoli, 2015: Age as a predictive factor of mental health service use among adults with depression and/or anxiety disorder receiving care through the Veterans Health Administration ³⁵³	Mental health	583692	Utilization	Mental health service utilization	Older Adults	3
Doran, 2013: What drives frequent emergency department use in an integrated health system? National data from the Veterans Health Administration ²⁷⁵	Utilization (ED)	5531379	Utilization	VHA ED utilization	None Found	3
Duffy, 2012: Risk of smoking and receipt of cessation services among Veterans with mental disorders ¹¹¹	Smoking cessation	224193	Quality	Physician advised quitting, physician recommended medication, physician discussed quitting methods	Older Adults	3
Egede, 2010: Longitudinal differences in glycemic control by race/ethnicity among Veterans with type 2 diabetes ¹¹²	Diabetes	8813	Quality	Mean change in A1c, odds of poor control (A1c >8%)	Mixed/ Unclear	0
Egede, 2011: Longitudinal ethnic differences in multiple cardiovascular risk factor control in a	Cardiovascular disease, Diabetes	11203	Quality	CV risk factor control (glycemic, BP, LDL-C)	None Found	1



Author, Year: Title	Clinical area	Total N	Category	Outcomes	Disparity	Confi- dence
cohort of US adults with diabetes ¹¹³						
Elhai, 2008: Outpatient medical and mental healthcare utilization models among military Veterans: results from the 2001 National Survey of Veterans ³³	Utilization (outpatient medical and mental health)	20048	Utilization	Number of outpatient healthcare visits (VA and non-VA) and receipt of mental health services	Mixed/ Unclear	2
Fasoli, 2010: Predisposing characteristics, enabling resources and need as predictors of	Mental health (multiple)	421	Utilization	Mental health utilization (outpatient, inpatient, residential)	Mixed/ Unclear	2
utilization and clinical outcomes for Veterans receiving mental health services ²⁸⁰			Health Outcome	GAF, self-reported mental health (BASIS-24)	Mixed/ Unclear	2
Frueh, 2007: Age differences in posttraumatic stress disorder, psychiatric disorders, and healthcare service use among Veterans in Veterans Affairs primary care clinics ³⁵⁴	Mental health (PTSD)	745	Health Outcome	PTSD diagnosis (CAPS), PTSD severity	Younger Adults	1
Gerber, 2015: Hormone therapy use in women Veterans accessing Veterans Health Administration care: a national cross-sectional study ¹³⁰	Women's health (hormone therapy)	157195	Quality	Prescription of hormone therapy	Mixed/ Unclear	3
Gordon, 2014: Examining patients' trust in physicians and the VA healthcare system in a prospective cohort followed for six-months after an exacerbation of heart failure ¹³⁴	Cardiovascular (heart failure)	159	Quality	Trust in VHA	Older Adults	2
Grubaugh, 2009: Equity in Veterans Affairs disability claims adjudication in a national sample of Veterans ¹³⁹	Disability	20048	Quality	Disability benefits	Older Adults	2
Harris, 2010: Associations between AUDIT-C and mortality vary by age and sex ²⁸⁸	Mental health (serious mental illness)	225092	Health Outcome	2-year mortality risk	Mixed/ Unclear	3
Haskell, 2008: Determinants of hormone therapy discontinuation among female Veterans nationally ¹⁴¹	Women's health (hormone therapy)	36222	Quality	Hormone therapy discontinuation	Younger Adults	2
Hawkins, 2012: Prevalence, predictors, and service utilization of patients with recurrent use of Veterans Affairs substance use disorder specialty care ²⁹³	Mental health (substance use disorder)	1640	Utilization	Utilization of substance use disorder specialty services following an index encounter	None Found	0
Heidenreich, 2009: Disparities in VA heart failure care ¹⁴⁸	Cardiovascular (heart failure)	NR - likely large	Quality	Guideline-concordant heart failure care	Older Adults	2
Ho, 2006: The association between processes,	Cardiovascular health	14114	Quality	Concordance with LDL-C and	Older	2



Author, Year: Title	Clinical area	Total N	Category	Outcomes	Disparity	Confi- dence
structures and outcomes of secondary prevention care among VA ischemic heart disease patients ³⁵⁵				blood pressure guidelines	Adults	
Hou, 2012: Myelosuppression monitoring after immunomodulator initiation in Veterans with inflammatory bowel disease: a national practice audit 152	Gastroenterology (IBD)	6045	Quality	WBC monitoring	Older Adults	1
Hundt, 2014: Predisposing, enabling, and need factors as predictors of low and high psychotherapy utilization in Veterans ²⁹⁵	Mental health, Utilization	130331	Utilization	Psychotherapy utilization	Mixed/ Unclear	3
Irmiter, 2007: Reinstitutionalization following psychiatric discharge among VA patients with serious mental illness: a national longitudinal study ¹⁵⁸	Mental health (serious mental illness)	35527	Health Outcome	Time to reinstitutionalization/ rehospitalization	None Found	1
Kales, 2010: Who receives outpatient monitoring during high-risk depression treatment periods? ¹⁶²	Mental health (Depression)	494673	Utilization	Number of outpatient visits following mental health hospitalization or outpatient initiation of antidepressant medication	Older Adults	3
Kilbourne, 2006: Quality of care for substance use disorders in patients with serious mental illness ¹⁶⁷	Mental health (substance use disorder)	8083	Quality	Identification of substance use disorders, initiation of treatment, engagement in treatment	Mixed/ Unclear	1
Kilbourne, 2008: Guideline-concordant hepatitis C virus testing and notification among	HCV	19397	Quality	Receipt of HCV testing, notified ≤60 days	Younger Adults	2
patients with and without mental disorders ¹⁶⁸			Health Outcome	HCV positive	Older Adults	2
Kimerling, 2011: Military sexual trauma and patient perceptions of Veteran Health Administration health care quality ¹⁷⁰	Mental health (military sexual trauma)	164632	Quality	Patient satisfaction with VHA outpatient care	Younger Adults	2
Landrum, 2012: Reasons for underuse of recommended therapies for colorectal and lung cancer in the Veterans Health Administration ¹⁸⁰	Cancer	584	Quality	Access, recommendation and receipt of recommended cancer therapy	Older Adults	1
Lehavot, 2015: Posttraumatic stress disorder symptom severity and socioeconomic factors associated with Veterans Health Administration use among women Veterans ³⁵⁶	Mental health	617	Utilization	Utilization of VA healthcare within past year for patients with PTSD	None Found	0
Mattocks, 2015: Infertility care among OEF/OIF/OND women Veterans in the	Women's health (Reproductive health)	1323	Quality	Received an infertility assessment	None Found	0



Author, Year: Title	Clinical area	Total N	Category	Outcomes	Disparity	Confi- dence
Department of Veterans Affairs ¹⁸⁷						
Mohamed, 2008: Pharmacotherapy for older Veterans diagnosed with posttraumatic stress disorder in Veterans Administration ³⁵⁷	Mental health (PTSD)	244947	Quality	Receipt of psychotropic medication	Mixed/ Unclear	3
Partin, 2010: The interrelationships between and contributions of background, cognitive, and environmental factors to colorectal cancer screening adherence ³⁵⁸	Cancer (colorectal)	2416	Quality	Colorectal cancer screening adherence	Younger Adults	1
Plomondon, 2007: Severe mental illness and mortality of hospitalized ACS patients in the VHA ³⁵⁹	Cardiovascular (Acute Coronary Syndrome)	14194	Health Outcome	1-year all-cause mortality, combined 1-year all-cause mortality/re-hospitalization	None Found	2
Pogach, 2013: Interplay of chronic illness, race, age and sex in glycemic control ³⁶⁰	Diabetes	79249	Quality	Glycemic control	Younger Adults	2
Pugh, 2006: Assessing potentially inappropriate prescribing in the elderly Veterans Affairs population using the HEDIS 2006 quality measure ²⁰⁵	Geriatrics, prescribing	1096361	Quality	Potentially inappropriate prescribing based on HEDIS criteria	Older Adults	3
Rawaf, 2007: Exploring racial and sociodemographic trends in physician behavior, physician trust and their association with blood pressure control ²⁰⁹	Cardiovascular disease	793	Quality	Blood pressure control	Older Adults	1
Rogers, 2014: Healthcare utilization following mild traumatic brain injury in female Veterans ²¹²	Preventive and ambulatory care	12144	Utilization	Healthcare utilization, outpatient	Younger Adults	2
Runnals, 2013: Self-reported pain complaints among Afghanistan/Iraq era men and women Veterans with comorbid posttraumatic stress disorder and major depressive disorder ³⁰³	Pain, Mental health (PTSD, MDD)	1614	Health Outcome	Pain: back, muscle, and headaches	None Found	0
Sambamoorthi, 2010: Depression treatment patterns among women Veterans with cardiovascular conditions or diabetes ²¹⁸	Women's health (women Veterans with cardiovascular conditions or diabetes)	8147	Utilization	Services: antidepressants, psychotherapy	Older Adults	0
Sambamoorthi, 2012: Decomposing gender differences in low-density lipoprotein cholesterol among Veterans with or at risk for cardiovascular illness ²¹⁹	Cardiovascular (lipid management)	527568	Quality	LDL-C greater than or equal to 130	Mixed/ Unclear	3
Seal, 2011: Substance use disorders in Iraq and Afghanistan Veterans in VA healthcare, 2001-	Mental health (substance use disorder)	456502	Health Outcome	Presence or absence of substance use disorders (alcohol or drug use	None Found	3



Author, Year: Title	Clinical area	Total N	Category	Outcomes	Disparity	Confi- dence
2010: Implications for screening, diagnosis and treatment ²²⁶				disorder)		
Shaw, 2014: Posttraumatic stress disorder and risk of spontaneous preterm birth ²²⁷	Women's health (preterm birth), mental health (PTSD)	16334	Health Outcome	Spontaneous preterm birth	None Found	2
Spoont, 2015: Are there racial/ethnic disparities in VA PTSD treatment retention? ²³¹	Mental health (PTSD)	6788	Quality	PTSD treatment retention	Older Adults	2
Tseng, 2007: The association between mental health functioning and nontraumatic lower extremity amputations in Veterans with diabetes ²³⁷	Diabetes	114890	Health Outcome	Major and minor non-traumatic lower extremity amputations	None Found	3
van Ryn, 2014: Patient-reported quality of supportive care among patients with colorectal cancer in the Veterans Affairs Health Care System ³⁶¹	Cancer (colorectal)	1109	Quality	Receipt of help for: bowel problems, pain, fatigue, depression, and other physical symptoms	Older Adults	1
Washington, 2011: Access to care for women Veterans: delayed healthcare and unmet need ³⁶²	Access	3608	Utilization	Delays in obtaining needed healthcare and instances of going without needed care in the prior 12 months.	Younger Adults	0
Zeber, 2007: Self-reported access to general medical and psychiatric care among Veterans with bipolar disorder ²⁴⁹	Mental health (Bipolar)	435	Utilization	Patient perception of access to health and mental health	None Found	0
Zullig, 2013: Examining potential colorectal cancer care disparities in the Veterans Affairs health care system ²⁵⁶	Cancer (colorectal)	2022	Quality	Guideline-concordant care	Older Adults	1
Zullig, 2013: The association of race with timeliness of care and survival among Veterans	Cancer (non-small cell lung carcinoma)	2200	Quality	Guideline-concordant care	None Found	1
Affairs health care system patients with late- stage non-small cell lung cancer ²⁵⁷			Health Outcome	Survival	Older Adults	1



APPENDIX M. HEALTH DISPARITIES ACCORDING TO RURAL RESIDENCE OR DISTANCE FROM VA MEDICAL CENTER

Evidence Map. Health Disparities in Veterans According to Rural Residence or Distance from VA Medical Center

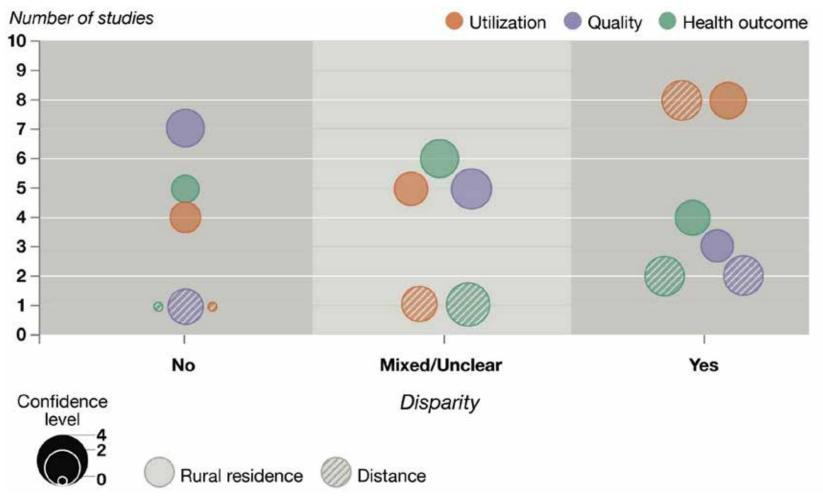




Table. Health Disparities in Veterans According to Rural Residence or Distance from VA Medical Center

Author, Year: Title	Population	Clinical area	Total N	Category	Outcomes	Disparity	Confi- dence
Abrams, 2010: Mortality and revascularization following admission for acute myocardial infarction: implication for rural Veterans ³⁶³	Rural residence	Cardiovascular (Acute MI)	15608	Health Outcome	30-day mortality	No	2
Bailey, 2012: The impact of living in rural and urban areas: vitamin D and	Rural residence	Vitamin D levels	9396	Utilization	Utilization and medical costs	Mixed/ Unclear	1
medical costs in Veterans ³⁶⁴				Quality	Vitamin D levels	Yes	1
Banerjea, 2009: Mental illness and substance use disorders among women Veterans with diabetes ⁷⁹	Rural residence	Diabetes, Mental health	16023	Health Outcome	Serious mental illness and/or substance use disorder diagnoses	No	2
Bouldin, 2015: Chronic lower limb wound outcomes among rural and	Rural residence	`		Utilization	Healthcare utilization for chronic lower limb wounds	Mixed/ Unclear	1
urban Veterans ³⁶⁵				Health Outcome	Amputations; mortality	Mixed/ Unclear	1
Brooks, 2014: Rural women Veterans demographic report: defining VA users' health and health care access in rural areas ³⁶⁶	Rural residence	Women's health (Veterans seeking	327785	Utilization	Mental health, outpatient, and women's health tilization	Yes	3
	primary health c	outpatient visits for primary care, mental health care, and women's specific services)		Health Outcome	Medical or mental health diagnosis	No	2
Carey, 2008: Use of VA and Medicare services by dually eligible Veterans with psychiatric problems ³⁶⁷	Distance from VAMC	Mental health (Dual Diagnosis)	264619	Utilization	Total expenditures: acute and non-acute inpatient and outpatient utilization (VA and Medicare) and pharmacy utilization (VA only)	Yes	3
Cully, 2010: Use of psychotherapy by rural and urban Veterans ³⁶⁸	Rural residence	Mental health care	214791	Utilization	Psychotherapy initiation, delay from diagnosis, and dose (number of sessions)	Yes	3
Doran, 2013: What drives frequent emergency department use in an integrated health system? National data from the Veterans Health Administration ²⁷⁵	Rural residence	Utilization (ED)	5531379	Utilization	VHA ED utilization	Mixed/ Unclear	3
Duffy, 2012: Risk of smoking and receipt of cessation services among	Rural residence	Smoking cessation	224193	Quality	Physician advised quitting, physician recommended	Mixed/ Unclear	3

Author, Year: Title	Population	Clinical area	Total N	Category	Outcomes	Disparity	Confi- dence
Veterans with mental disorders ¹¹¹					medication, physician discussed quitting methods		
Egede, 2011: Regional, geographic, and ethnic differences in medication adherence among adults with type 2 diabetes ¹¹⁴	Rural residence	Diabetes	690968	Quality	Medication adherence (MPR-med possession ratio)	No	3
Egede, 2011: Regional, geographic, and racial/ethnic variation in glycemic control in a national sample of Veterans with diabetes ¹¹⁵	Rural residence	Diabetes	690698	Quality	Hemoglobin A1c level, poor control of hemoglobin A1c level (<80%)	No	3
Egede, 2013: Differential impact of longitudinal medication non-adherence on mortality by race/ethnicity among Veterans with diabetes ¹¹⁷	Rural residence	Diabetes	629563	Health Outcome	Medication non-adherence associated mortality	Mixed/ Unclear	3
Elhai, 2008: Outpatient medical and mental healthcare utilization models among military Veterans: results from the 2001 National Survey of Veterans ³³	Rural residence	Utilization (outpatient medical and mental health)	20048	Utilization	Number of outpatient healthcare visits (VA and non- VA) and receipt of mental health services	Mixed/ Unclear	2
Finegan, 2010: Trends and geographic variation of potentially avoidable hospitalizations in the	Rural residence	Access (ambulatory caresensitive condition hospitalizations)	NR (100,000+)	Utilization	Ambulatory care-sensitive condition (ACSC) hospitalizations	Yes	3
Veterans Health-Care System ³⁶⁹	Distance from VAMC	Access (ambulatory caresensitive condition hospitalizations)	NR (100,000+)	Utilization	Ambulatory care-sensitive condition (ACSC) hospitalizations	Yes	3
Friedman, 2015: Travel time and attrition from VHA care among women Veterans: how far is too far? ³⁷⁰	Distance from VAMC	Women's health	266301	Quality	An "attriter" did not return for VHA care during the 2nd through 3rd years after her first 2009 visit (T0). Drive time (log minutes) was between the patient's residence and her regular source of VHA care. "New" patients had no VHA visits within 3 years before T0.	Yes	3
Goldberg, 2014: Association of distance from a transplant center with	Distance from	Transplantation (liver)	50637	Quality	Waitlisted for liver transplantation	Yes	2
access to waitlist placement, receipt	VAMC			Health	Receiving a liver transplant,	Yes	2



Author, Year: Title	Population	Clinical area	Total N	Category	Outcomes	Disparity	Confi- dence
of liver transplantation, and survival among US Veterans ³⁷¹				Outcome	mortality		
Grubaugh, 2009: Equity in Veterans Affairs disability claims adjudication in a national sample of Veterans ¹³⁹	Rural residence	Disability	20048	Quality	Disability benefits	No	2
Ho, 2006: The association between processes, structures and outcomes of secondary prevention care among VA ischemic heart disease patients ³⁵⁵	Distance from VAMC	Cardiovascular health	14114	Quality	Concordance with LDL-C and blood pressure guidelines	No	2
Hudson, 2014: Effect of rural residence on use of VHA mental	Rural residence	Mental health	4782	Utilization	Utilization of mental health treatments	Yes	1
health care among OEF/OIF Veterans ³⁷²				Health Outcome	PTSD diagnosis	Yes	1
Hundt, 2014: Predisposing, enabling, and need factors as predictors of low and high psychotherapy utilization in Veterans ²⁹⁵	Distance from VAMC	Mental health, Utilization	130331	Utilization	Psychotherapy utilization	Yes	3
Lund, 2013: Patient and Facility Characteristics Associated with Benzodiazepine Prescribing for Veterans with PTSD ³⁰⁰	Rural residence	Mental health (PTSD)	495309	Quality	Benzodiazepine prescription	Yes	3
Lund, 2013: Regional differences in prescribing quality among elder Veterans and the impact of rural residence ³⁷³	Rural residence	Geriatrics, Prescribing	1549824	Quality	Inappropriate prescribing	Mixed/ Unclear	3
Lynch, 2011: Disparities in diabetes self-management and quality of care in rural versus urban Veterans ³⁷⁴	Rural residence	Diabetes	10472	Quality	Diabetes self-management behaviors (lifestyle and self- monitoring) and quality of care indicators (provider visits, laboratory monitoring and preventive measures)	No	2
Maciejewski, 2007: Utilization and expenditures of Veterans obtaining primary care in community clinics and VA medical centers: an observational cohort study ³⁷⁵	Distance from VAMC	Utilization (Primary care)	61144	Utilization	Primary care utilization	Mixed/ Unclear	2
Mackenzie, 2010: Impact of rural residence on survival of male	Rural residence	Mortality (65+)	372463	Health Outcome	Mortality	Mixed/ Unclear	3



Author, Year: Title	Population	Clinical area	Total N	Category	Outcomes	Disparity	Confi- dence
Veterans affairs patients after age 65 ¹⁸⁶							
McCarthy, 2007: Veterans Affairs Health System and mental health treatment retention among patients with serious mental illness: evaluating accessibility and availability barriers ³⁷⁶	Distance from VAMC	Mental health (serious mental illness)	156631	Utilization	VA service utilization, mental health utilization	Yes	3
McCarthy, 2012: Suicide among patients in the Veterans Affairs health system: rural-urban differences in rates, risks, and methods ³⁷⁷	Distance from VAMC	Mental health (Suicidality)	11139863	Health Outcome	Suicide	Mixed/ Unclear	3
Mohamed, 2009: VA intensive mental health case management in urban and rural areas: Veteran characteristics and service delivery ³⁷⁸	Rural residence	Mental health (severe and persistent)	5221	Health Outcome	GAF, QOL, activities of daily living, symptom severity	No	0
Morden, 2010: Quality of care for cardiometabolic disease: associations with mental disorder and rurality ³⁴²	Rural residence	Cardiovascular (hypertension)	23780	Quality	Blood pressure control, poor blood pressure	No	2
Nash, 2011: Trauma and substance use disorders in rural and urban Veterans ³⁷⁹	Rural residence	Mental health (PTSD)	60	Health Outcome	PTSD symptoms	No	0
Ohl, 2010: Rural residence is	Rural	HIV	8489	Utilization	Initiated treatment	No	1
associated with delayed care entry and increased mortality among Veterans with human immunodeficiency virus infection ³⁸⁰	residence			Health Outcome	Hepattis C, mortality	Mixed/ Unclear	1
Ohl, 2013: Rural residence and adoption of a novel HIV therapy in a national, equal-access healthcare system ³⁸¹	Rural residence	HIV	1222	Quality	Initiation of new HIV therapy (raltegravir) for eligible patients	Yes	1
Ohl, 2014: Geographic access and use of infectious diseases specialty and	Rural residence	HIV	23639	Utilization	Utilization of infectious disease clinics (HIV patients)	No	2
general primary care services by Veterans with HIV infection: Implications for telehealth and shared care programs ³⁸²	Distance from care	HIV	23639	Utilization	Utilization of infectious disease clinics (HIV patients)	Yes	2
Patterson, 2014: Rural access to	Rural	Clinical pharmacy	3040635	Utilization	Utilization of clinical pharmacy	No	3



Author, Year: Title	Population	Clinical area	Total N	Category	Outcomes	Disparity	Confi- dence
clinical pharmacy services ³⁸³	residence	services			services		
Pfeiffer, 2011: Impact of distance and facility of initial diagnosis on depression treatment ³⁸⁴	Distance from VAMC	Mental health (Depression)	132329	Utilization	Psychotherapy and pharmaceutical treatment of depression	Yes	3
Phipps, 2014: Rural-urban differences in inpatient quality of care in US Veterans with ischemic stroke ³⁸⁵	Rural residence	Cardiovascular (Stroke)	3889	Quality	Ischemic stroke treatment	Mixed/ Unclear	1
Pugh, 2008: Potentially inappropriate prescribing for the elderly: effects of geriatric care at the patient and health care system level ²⁰⁶	Rural residence	Geriatrics, Prescribing	850154	Quality	Potentially inappropriate prescribing in the elderly	No	3
Ripley, 2015: How does geographic access affect in-hospital mortality for Veterans with acute ischemic stroke? ³⁸⁶	Distance from VAMC	Cardiovascular (Stroke)	10430	Health Outcome	In-hospital mortality	Yes	3
Rongey, 2013: Impact of rural residence and health system structure	Rural residence	HCV	151965	Utilization	Utilization of HCV specialty care	Yes	3
on quality of liver care ³⁸⁷				Quality	HCV quality indicators	Mixed/ Unclear	3
Sambamoorthi, 2012: Decomposing gender differences in low-density lipoprotein cholesterol among Veterans with or at risk for cardiovascular illness ²¹⁹	Rural residence	Cardiovascular (lipid management)	527568	Quality	LDL-C greater than or equal to 130	Mixed/ Unclear	3
Sarangarm, 2010: Post-endovascular	Distance	Surgery follow-up	126	Utilization	Post-surgery follow-up	No	0
aneurysm repair patient outcomes and follow-up are not adversely impacted by long travel distance to tertiary vascular surgery centers ³⁸⁸	from VAMC			Health Outcome	Post-surgery outcomes	No	0
Skolarus, 2013: Quality of prostate cancer care among rural men in the Veterans Health Administration ³⁸⁹	Rural residence	Cancer (prostate)	11333	Utilization	Utilization of facilities with comprehensive cancer resources	Yes	1
				Quality	Prostate cancer care	No	1
Thorpe, 2010: Rural-urban differences in preventable hospitalizations among community-dwelling Veterans with dementia ³⁹⁰	Rural residence	Dementia	1186	Utilization	ACSH (ambulatory caresensitive hospitalizations)	Yes	1

Author, Year: Title	Population	Clinical area	Total N	Category	Outcomes	Disparity	Confi- dence
Turner, 2013: Access to multiple sclerosis specialty care ³⁹¹	Rural residence	Pain (Multiple sclerosis)	14723	Utilization	Specialty care visit, receipt of medical services	Yes	2
	Distance from VAMC	Pain (Multiple sclerosis)	14723	Utilization	Specialty care visit, receipt of medical services	Yes	2
Wallace, 2006: Rural and Urban Disparities in Health-Related Quality of Life among Veterans with Psychiatric Disorders ³⁹²	Rural residence	Physical and mental health status	748216	Health Outcome	Health-related QOL scores (physical and mental) health component summaries	Yes	3
Wallace, 2010: A cross-sectional, multi-year examination of rural and urban Veterans Administration users: 2002-2006 ³⁹³	Rural residence	Physical and mental health status	Between 263,000- 420,000/year	Health Outcome	Physical health status, mental health status	Mixed/ Unclear	3
Wallace, 2010: A longitudinal analysis of rural and urban Veterans' health-related quality of life ³⁹⁴	Rural residence	Quality of life, health- related	163709	Health Outcome	Health-related QOL scores (physical and mental) health component summaries	Mixed/ Unclear	3
Washington, 2009: Women Veterans ambulatory care use project, phase II ²⁴²	Distance from VAMC	Women's health	2174	Utilization	Utilization of VA women's health services	Yes	1
Weeks, 2006: Rural-urban disparities in health-related quality of life within disease categories of Veterans ³⁹⁵	Rural residence	Quality of life, health- related	570512	Health Outcome	Health-related QOL scores (physical and mental) health component summaries	Yes	3
West, 2008: Rural Veterans and access to high-quality care for high-risk surgeries ³⁹⁶	Rural residence	Surgery (Open heart)	NR (24K+)	Utilization	Open heart surgery at higher- or lower-performing (mortality) hospital	Mixed/ Unclear	2
Whealin, 2014: Deployment-related sequelae and treatment utilization in	Rural residence	Mental health	233	Utilization	Utilization of mental health services	No	0
rural and urban war Veterans in Hawaii ³⁹⁷				Health Outcome	Deployment-related health issues	Yes	0

Note: Some studies examined outcomes by both a measure of rurality and by distance from a VA medical center.

APPENDIX N. HEALTH DISPARITIES ACCORDING TO SOCIOECONOMIC STATUS

Evidence Map. Health Disparities in Veterans According to Socioeconomic Status

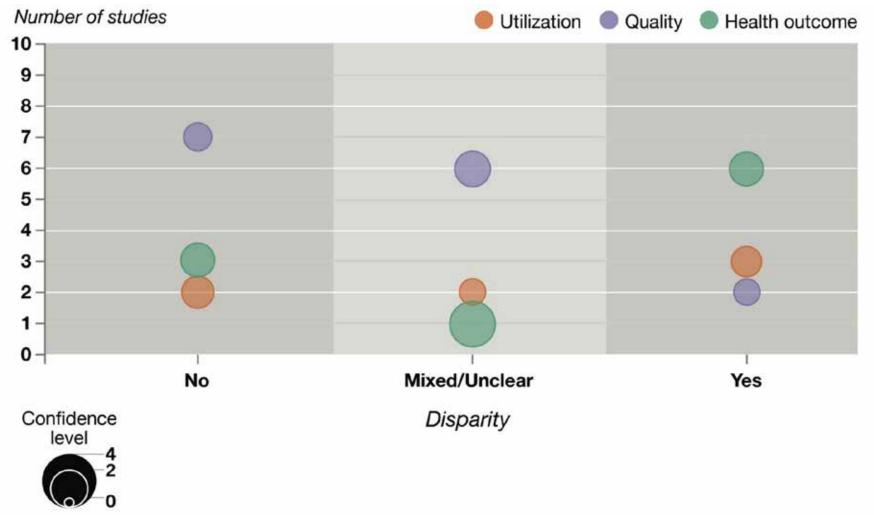




Table. Health Disparities in Veterans According to Socioeconomic Status

Author, Year: Title	Clinical area	Total N	Category	Outcomes	Disparity	Confi- dence
Arozullah, 2007: The impact of health literacy on racial differences in cancer stage at presentation ³⁹⁸	Cancer	296	Health Outcome	Advanced stage cancer at presentation	Yes	1
Bean-Mayberry, 2009: Does sex influence immunization status for influenza and pneumonia in older Veterans ⁸¹	Preventive care (immunization status), older adults	48424	Quality	Receipt of influenza immunization in the prior influenza season and receipt of pneumonia immunization ever	Mixed/ Unclear	2
Borrero, 2012: Contraceptive care in the VA health care system ⁸⁴	Women's health (contraceptive care)	103950	Quality	Receipt and type of contraception	No	3
Burnett-Zeigler, 2011: Perceptions of quality of health care among Veterans with psychiatric disorders ²⁶⁷	Mental health	55578	Quality	Perception of quality of care	Mixed/ Unclear	1
Cecere, 2012: Adherence to long-acting inhaled therapies among patients with chronic obstructive pulmonary disease (COPD) ⁹⁶	Chronic obstructive pulmonary disease	376	Quality	Medication adherence	Mixed/ Unclear	2
Elhai, 2008: Outpatient medical and mental healthcare utilization models among military Veterans: results from the 2001 National Survey of Veterans ³³	Utilization (outpatient medical and mental health)	20048	Utilization	Number of outpatient healthcare visits (VA and non-VA) and receipt of mental health services	Mixed/ unclear	2
Finegan, 2010: Trends and geographic variation of potentially avoidable hospitalizations in the Veterans Health-Care System ³⁶⁹	Access (ambulatory care-sensitive condition hospitalizations)	NR (100,000+)	Utilization	Ambulatory care-sensitive condition (ACSC) hospitalizations	Yes	3
Gabrielian, 2014: VA health service utilization for homeless and low-income Veterans: a spotlight on the VA Supportive Housing (VASH) program in greater Los Angeles ³⁹⁹	Utilization	62459	Utilization	Differences in service utilization (primary care, hospital, mental health, specialty)	Yes	1
Gordon, 2014: Examining patients' trust in physicians and the VA healthcare system in a prospective cohort followed for six-months after an exacerbation of heart failure ¹³⁴	Cardiovascular (heart failure)	159	Quality	Trust in physician, trust in VHA	Yes	2
Haskell, 2009: Pain among Veterans of Operations Enduring Freedom and Iraqi Freedom: Do women and men differ? ¹⁴²	Pain	153212	Health Outcome	Pain: reported any pain, reported moderate-severe pain, reported persistent pain	No	3
Higgins, 2014: Persistent pain and comorbidity among Operation Enduring Freedom/Operation Iraqi Freedom/Operation New Dawn Veterans ¹⁴⁹	Pain (chronic)	5242	Health Outcome	Persistent pain (either self-rated scale, ICD-9 pain diagnosis, pain clinic visit, or opioid prescription)	No	1
Jackson, 2008: Racial/ethnic and educational-level	Diabetes	189	Quality	Patient with diabetes perceptions of	No	0

Author, Year: Title	Clinical area	Total N	Category	Outcomes	Disparity	Confi- dence
differences in diabetes care experiences in primary care ²⁵⁸				alignment with chronic care model (Patient Assessment of Chronic Illness Care)		
Kazerooni, 2014: Predictors of adherence to hormonal contraceptives in a female Veteran population ¹⁶⁵	Women's health (hormonal contraceptives)	805	Health Outcome	Adherence to hormonal contraceptive medication (medication possession ratio >.9)	Yes	0
Kilbourne, 2006: Quality of care for substance use disorders in patients with serious mental illness ¹⁶⁷	Mental health (serious mental illness)	8083	Quality	Identification of substance use disorders, initiation of treatment, engagement in treatment	Mixed/ Unclear	1
Kimerling, 2011: Military sexual trauma and patient perceptions of Veteran Health Administration health care quality ¹⁷⁰	Mental health (sexual trauma)	164632	Quality	Patient satisfaction with VHA outpatient care	Mixed/ Unclear	2
Knight, 2007: Education predicts quality of life among men with prostate cancer cared for in the Department of Veterans Affairs: a longitudinal quality of life analysis from CaPSURE ⁴⁰⁰	Cancer (prostate)	248	Health Outcome	Self-reported health-related QOL, SF-36, UCLA Prostate Cancer Index (PCI) at baseline and posttreatment (6 or 12 months)	Yes	1
Lehavot, 2015: Posttraumatic stress disorder symptom severity and socioeconomic factors associated with Veterans Health Administration use among women Veterans ³⁵⁶	Mental health, Utilization	617	Utilization	Utilization of VA healthcare within past year	Yes	0
Mackenzie, 2010: Impact of rural residence on survival of male Veterans affairs patients after age 65 ¹⁸⁶	Mortality (65+)	372463	Health Outcome	Mortality	Yes	3
Mattocks, 2015: Infertility care among OEF/OIF/OND women Veterans in the Department of Veterans Affairs ¹⁸⁷	Women's health (Reproductive health)	1323	Quality	Received an infertility assessment	No	0
Mehta, 2010: Racial disparities in prescriptions for cardioprotective drugs and cardiac outcomes in Veterans Affairs Hospitals ¹⁹⁰	Cardiovascular disease	474565	Quality	Prescriptions for cardioprotective drugs (aspirin, beta-blocker, statin, angiotensin-converting enzyme inhibitor)	Mixed/ Unclear	3
			Health Outcome	Angina and AMI	Yes	3
Moore, 2015: Racial, income, and marital status disparities in hospital readmissions within a Veterans-integrated health care network ¹⁹⁴	Inpatient/acute care	8718	Utilization	Number of hospital readmissions	No	1
Nelson, 2011: Neighborhood environment and health status and mortality among Veterans ⁴⁰¹	Physical and mental health status	15889	Health Outcome	Physical and mental health status, mortality	Yes	2

Author, Year: Title	Clinical area	Total N	Category	Outcomes	Disparity	Confi- dence
Partin, 2010: The interrelationships between and contributions of background, cognitive, and environmental factors to colorectal cancer screening adherence ³⁵⁸	Cancer (colorectal)	2416	Quality	Colorectal cancer screening adherence	No	1
Rawaf, 2007: Exploring racial and sociodemographic trends in physician behavior, physician trust and their association with blood pressure control ²⁰⁹	Cardiovascular disease	793	Quality	Blood pressure control	No	2
Sajatovic, 2006: Self-reported medication treatment adherence among Veterans with bipolar disorder ³⁰⁴	Mental health (bipolar)	184	Quality	Self-report of medication adherence	No	0
Spoont, 2015: Are there racial/ethnic disparities in VA PTSD treatment retention? ²³¹	Mental health (PTSD)	6788	Quality	PTSD treatment retention	No	2
Taber, 2016: Overall graft loss versus death- censored graft loss: unmasking the magnitude of racial disparities in outcomes among US kidney transplant recipients ²³²	Renal	4918	Health Outcome	Overall graft loss, death, and death- censored graft loss	No	1
Tsai, 2014: The effects of race and other socioeconomic factors on health service use among American military Veterans ²³⁵	Utilization	19270	Utilization	Health service use	No	2
Tseng, 2007: The association between mental health functioning and nontraumatic lower extremity amputations in Veterans with diabetes ²³⁷	Diabetes	114890	Health Outcome	Major and minor non-traumatic lower extremity amputations	Mixed/ Unclear	3
Washington, 2011: Access to care for women Veterans: delayed healthcare and unmet need ³⁶²	Access	3608	Utilization	Delays in obtaining needed healthcare and instances of going without needed care in the prior 12 months	Mixed/ unclear	0
Widome, 2015: Socioeconomic disparities in sleep duration among Veterans of the US wars in Iraq and Afghanistan ⁴⁰²	Sleep	867	Quality	Sleep duration	Yes	0

APPENDIX O. HEALTH DISPARITIES IN VETERANS WITH DISABILITIES

Evidence Map. Health Disparities in Veterans with Disabilities

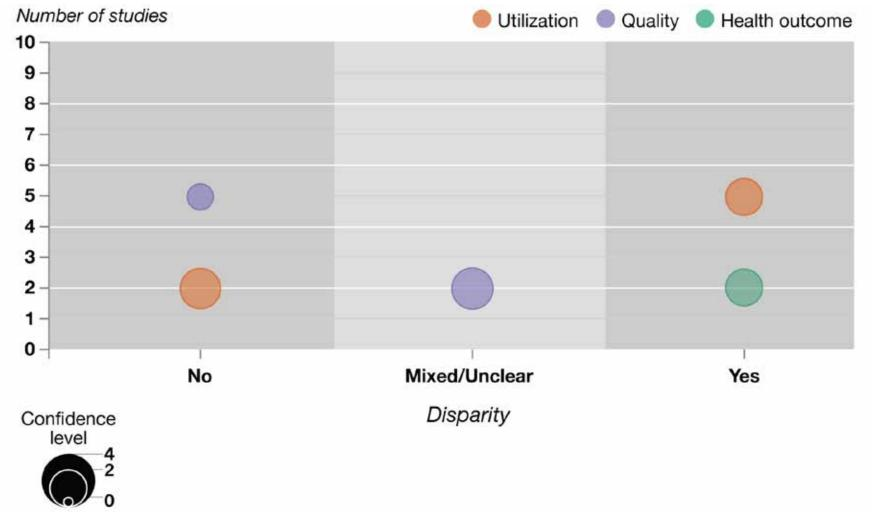




Table. Health Disparities in Veterans with Disabilities

Author, Year: Title	Clinical area	Total N	Category	Outcomes	Disparity	Confi- dence
Burnett-Zeigler, 2011: Perceptions of quality of health care among Veterans with psychiatric disorders ²⁶⁷	Mental health, Quality of Care	55578	Quality	Perception of quality of care	No	1
Carey, 2008: Use of VA and Medicare services by dually eligible Veterans with psychiatric problems ³⁶⁷	Mental health (Dual Diagnosis)	264619	Utilization	Total expenditures: acute and non- acute inpatient and outpatient utilization (VA and Medicare) and pharmacy utilization (VA only)	Yes	3
Doran, 2013: What drives frequent emergency department use in an integrated health system? National data from the Veterans Health Administration ²⁷⁵	Utilization (ED)	5531379	Utilization	VHA ED utilization	No	3
Duffy, 2012: Risk of smoking and receipt of cessation services among Veterans with mental disorders ¹¹¹	Smoking cessation	224193	Quality	Physician advised quitting, physician recommended medication, physician discussed quitting methods	Mixed/ Unclear	3
Duggal, 2010: Comparison of outpatient health care utilization among returning women and men Veterans from Afghanistan and Iraq ²⁷⁶	Utilization (outpatient)	1620	Utilization	Outpatient utilization (basic, specialty, ancillary)	No	1
Elhai, 2008: Outpatient medical and mental healthcare utilization models among military Veterans: results from the 2001 National Survey of Veterans ³³	Utilization (outpatient medical and mental health)	20048	Utilization	Number of outpatient healthcare visits (VA and non-VA) and receipt of mental health services	Yes	2
Finegan, 2010: Trends and geographic variation of potentially avoidable hospitalizations in the Veterans Health-Care System ³⁶⁹	Access (ambulatory care-sensitive condition hospitalizations)	NR (100,000+)	Utilization	Ambulatory care-sensitive condition (ACSC) hospitalizations	Yes	3
Ho, 2006: The association between processes, structures and outcomes of secondary prevention care among VA ischemic heart disease patients ³⁵⁵	Cardiovascular health	14114	Quality	Concordance with LDL-C and blood pressure guidelines	No	2
Hundt, 2014: Predisposing, enabling, and need factors as predictors of low and high psychotherapy utilization in Veterans ²⁹⁵	Mental health, Utilization	130331	Utilization	Psychotherapy utilization	Yes	3
Irmiter, 2007: Reinstitutionalization following psychiatric discharge among VA patients with serious mental illness: a national longitudinal study ¹⁵⁸	Mental health (serious mental illness)	35527	Health Outcome	Time to reinstitutionalization/ rehospitalization	Yes	1
Littman, 2012: Preventive services in Veterans in	Preventive	72855	Quality	Influenza, pneumococcal vaccinations;	Mixed/	2



Author, Year: Title	Clinical area	Total N	Category	Outcomes	Disparity	Confi- dence
relation to disability ⁴⁰³	care/screening			fecal occult blood test; lower gastrointestinal endoscopy; cholesterol screening; weight management counseling; HIV test; mammography; pap smear	Unclear	
Lynch, 2015: Geographic and racial/ethnic variations in patterns of multimorbidity burden in patients with type 2 diabetes ¹⁸⁵	Diabetes	892223	Health Outcome	Multimorbidity	Yes	3
Mattocks, 2015: Infertility care among OEF/OIF/OND women Veterans in the Department of Veterans Affairs ¹⁸⁷	Women's health (reproductive health)	1323	Quality	Received an infertility assessment	No	0
Sambamoorthi, 2012: Decomposing gender differences in low-density lipoprotein cholesterol among Veterans with or at risk for cardiovascular illness ²¹⁹	Cardiovascular (lipid management)	527568	Quality	LDL-C greater than or equal to 130	No	3
Tseng, 2006: Diabetes care among Veteran women with disability ²³⁶	Diabetes	5110	Quality	Hemoglobin A1c level and LDL-C screening	No	1
Washington, 2009: Women Veterans ambulatory care use project, phase II ²⁴²	Women's health	2174	Utilization	Utilization of VA women's health services	Yes	1



APPENDIX P. HEALTH DISPARITIES BY ERA OF MILITARY SERVICE

Evidence Map. Health Disparities in Veterans by Era of Military Service

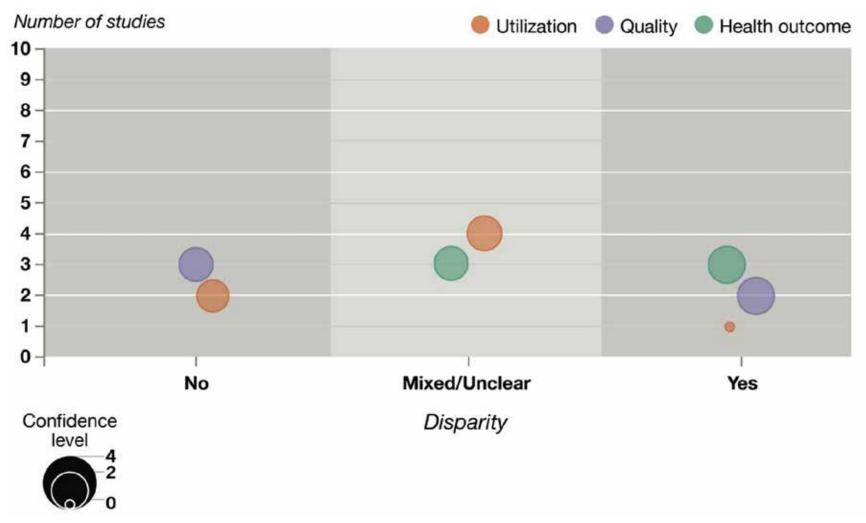




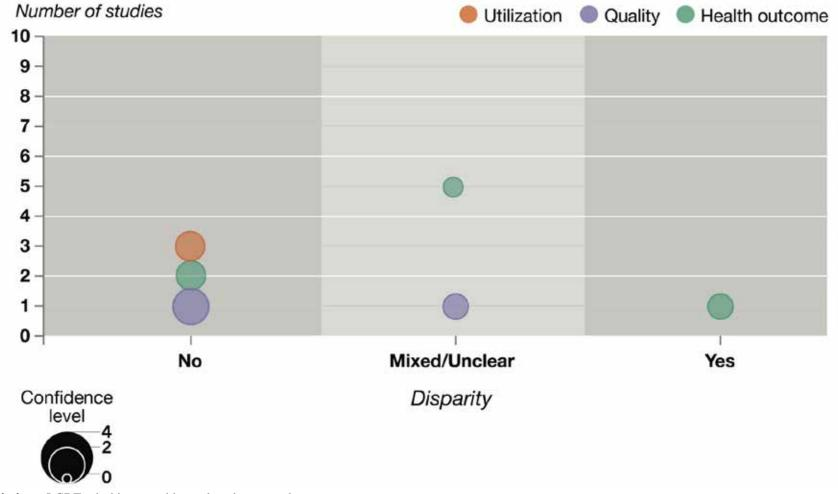
Table. Health Disparities in Veterans by Era of Military Service

		Total N	Category	Outcomes	Disparity	Confi- dence
Belsher, 2012: Compensation and treatment:	Mental health	786	Utilization	Residential length of stay for PTSD	Yes	0
disability benefits and outcomes of U.S. Veterans receiving residential PTSD treatment ⁴⁰⁴	(PTSD)		Health Outcome	PTSD and depression symptoms	Yes	0
Berke, 2010: Comparison of satisfaction with current prosthetic care in Veterans and servicemembers from Vietnam and OIF/OEF conflicts with major traumatic limb loss ⁴⁰⁵	Prosthetic care	581	Quality	Patient satisfaction with care and current prosthesis	No	0
Ooran, 2013: What drives frequent emergency department use in an integrated health system? National data from the Veterans Health Administration ²⁷⁵	Utilization (ED)	5531379	Utilization	VHA ED utilization	No	3
El-Serag, 2014: Racial differences in the progression to cirrhosis and hepatocellular carcinoma in HCV-infected Veterans ¹²¹	HCV, cancer (liver)	149407	Health Outcome	Risk of cirrhosis or hepatocellular cancer	Yes	3
Fontana, 2010: Female Veterans of Iraq and Afghanistan seeking care from VA specialized PTSD programs: Comparison with male Veterans and female war zone Veterans of previous eras ²⁸¹	Mental health (PTSD)	1738	Health Outcome	Diagnosis of PTSD, alcohol abuse/depression, drug abuse/depression, anxiety disorder, mood disorder, bipolar disorder, schizophrenia, medical problem; service connection for PTSD, other psychiatric disorder, or medical disorder; psychiatric disability and medical disability	Mixed/ Unclear	1
Hawkins, 2010: Recognition and management of	Mental health	12092	Quality	Treatment for alcohol misuse	No	2
alcohol misuse in OEF/OIF and other Veterans in he VA: a cross-sectional study ²⁹²	(substance use disorder)		Health Outcome	Prevalence of alcohol misuse	Mixed/ Unclear	2
Hawkins, 2012: Prevalence, predictors, and service atilization of patients with recurrent use of Veterans Affairs substance use disorder specialty care ²⁹³	Mental health (substance use disorder)	1640	Utilization	Utilization of substance use disorder specialty services following an index encounter	No	0
Hermes, 2012: Recent trends in the treatment of posttraumatic stress disorder and other mental disorders in the VHA ⁴⁰⁶	Mental health (PTSD)	1100564	Utilization	Utilization (mental health visits)	Mixed/ Unclear	2
fain, 2012: Do Veterans with posttraumatic stress lisorder receive first-line pharmacotherapy? Results from the Longitudinal Veterans Health Survey ⁴⁰⁷	Mental health (PTSD)	972	Quality	Initiating and receiving a therapeutic trial of an SSRI/SNRI	Yes	1
Lund, 2013: Patient and Facility Characteristics	Mental health	495309	Quality	Benzodiazepine prescription	Yes	3

Author, Year: Title	Clinical area	Total N	Category	Outcomes	Disparity	Confi- dence
Associated with Benzodiazepine Prescribing for Veterans with PTSD ³⁰⁰	(PTSD)					
Mohanty, 2015: Chronic Multisymptom Illness among Female Veterans Deployed to Iraq and Afghanistan ⁴⁰⁸	Chronic disease	78435	Quality	Diagnosis of a chronic multisymptom illness	Yes	3
Paddock, 2013: The quality of mental health care for Veterans of Operation Enduring	Mental health (substance use	836699	Utilization	Utilization performance indicators	Mixed/ Unclear	3
Freedom/Operation Iraqi Freedom ⁴⁰⁹	disorder)		Quality	Processes of care	No	3
Tsai, 2014: The effects of race and other socioeconomic factors on health service use among American military Veterans ²³⁵	Utilization	19270	Utilization	Utilization (outpatient, mental health)	Mixed/ Unclear	2
Washington, 2013: Women Veterans' healthcare delivery preferences and use by military service era: findings from the National Survey of Women Veterans ⁴¹⁰	Women's health, Utilization	3607	Utilization	Utilization: any, VA, women's health, primary care, mental health, specialty care, regular source of care	Mixed/ Unclear	0
Washington, 2016: Military generation and its relationship to mortality in women Veterans in the Women's Health Initiative ⁴¹¹	Mortality	3719	Health Outcome	All-cause mortality (baseline-2010, max of 17 years)	Mixed/ Unclear	2

APPENDIX Q. HEALTH DISPARITIES AMONG LGBT VETERANS

Evidence Map. Health Disparities Among LGBT Veterans



 $\label{eq:Abbreviations: LGBT = lesbian, gay, bisexual, and transgender.}$



Table. Health Disparities Among LGBT Veterans

Author, Year: Title	Clinical area	Total N	Category	Outcomes	Disparity	Confi- dence
Alessi, 2013: PTSD and sexual orientation: an examination of criterion A1 and non-criterion A1 events ⁴¹²	Mental health (PTSD)	38	Health Outcome	Lifetime prevalence of PTSD (DSM IV-TR criterion)	No	0
Blosnich, 2013: Health care utilization and health	General health	13927	Utilization	VHA utilization	No	2
indicators among a national sample of U.S. Veterans in same-sex partnerships ⁴¹³			Health Outcome	Health status	No	2
Blosnich, 2013: Health disparities among sexual minority women Veterans ⁴¹⁴	General health	1908	Quality	Overweight, obesity, activity limitations, poor sleep	Mixed/ Unclear	1
			Health Outcome	Frequent mental distress, low satisfaction with life, >14 days poor physical health, disability requiring assistive device	Mixed/ Unclear	1
Blosnich, 2013: Physical health indicators among lesbian,	General health	11665	Utilization	Access	No	2
gay, and bisexual US Veterans ²⁶			Quality	Flu shot in past 12 months, HIV test	No	2
			Health Outcome	Health-related QOL	No	2
Blosnich, 2014: Suicidality among Veterans: implications of sexual minority status ⁴¹⁵	Mental health (Suicidality)	444	Health Outcome	Suicidal ideation and attempts	Mixed/ Unclear	1
Brown, 2015: Mental health and medical health disparities in 5135 transgender Veterans receiving healthcare in the Veterans Health Administration: a case-control study ²⁵	Mental health	20540	Health Outcome	Mental and physical health diagnoses	Mixed/ Unclear	2
Lehavot, 2014: Examining sexual orientation disparities in alcohol misuse among women Veterans ⁴¹⁶	Mental health (substance use disorder)	699	Health Outcome	Alcohol misuse, PTSD, depressive symptoms	Yes	1
Lehavot, 2014: Trauma, posttraumatic stress disorder, and depression among sexual minority and heterosexual women Veterans ⁴¹⁷	Mental health (PTSD and Depression)	706	Health Outcome	PTSD, depression diagnoses	Mixed/ Unclear	-1
Mattocks, 2013: Sexual victimization, health status, and	Mental health,	335	Utilization	Utilization (medical, mental health)	No	0
VA healthcare utilization among lesbian and bisexual OEF/OIF Veterans ⁴¹⁸	Utilization		Health Outcome	Diagnosed mental health condition, patient ratings of mental health status	Mixed/ Unclear	0

APPENDIX R. HEALTH DISPARITIES AMONG HOMELESS VETERANS

Evidence Map. Health Disparities Among Homeless Veterans

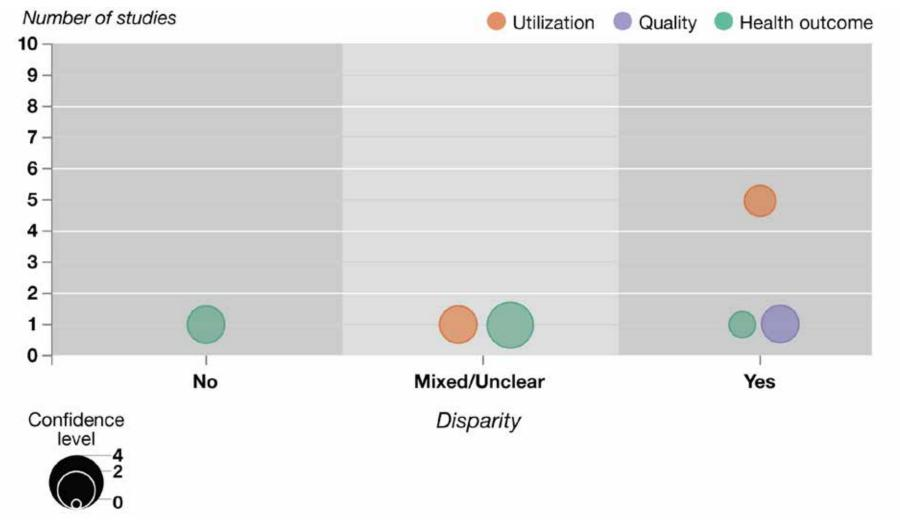




Table. Health Disparities Among Homeless Veterans

Author, Year: Title	Clinical area	Total N	Category	Outcomes	Disparity	Confi- dence
Doran, 2013: What drives frequent emergency department use in an integrated health system? National data from the Veterans Health Administration ²⁷⁵	Utilization (ED)	5531379	Utilization	VHA ED utilization	Yes	3
Fasoli, 2010: Predisposing characteristics, enabling resources and need as predictors of utilization and clinical	Mental health (multiple)	421	Utilization	Mental health utilization (outpatient, inpatient, residential)	Mixed/ Unclear	2
outcomes for Veterans receiving mental health services ²⁸⁰			Health Outcome	GAF, self-reported mental health (BASIS-24)	No	2
Gabrielian, 2014: VA health service utilization for homeless and low-income Veterans: a spotlight on the VA Supportive Housing (VASH) program in greater Los Angeles ³⁹⁹	Utilization	62459	Utilization	Differences in service utilization (primary care, hospital, mental health, specialty)	Yes	1
Irmiter, 2007: Reinstitutionalization following psychiatric discharge among VA patients with serious mental illness: a national longitudinal study ¹⁵⁸	Mental health (serious mental illness)	35527	Health Outcome	Time to reinstitutionalization/ rehospitalization	Yes	1
O'Toole, 2013: New to care: demands on a health system when homeless Veterans are enrolled in a medical home model ⁴¹⁹	Utilization	233	Utilization	Utilization: primary care, mental health, specialty care, ED	Yes	0
Tsai, 2013: When health insurance is not a factor: national	Utilization,	930712	Utilization	ED utilization	Yes	3
comparison of homeless and nonhomeless US Veterans who	mental and		Quality	Psychotropic medication	Yes	2
use Veterans Affairs Emergency Departments ⁴²⁰	physical health		Health Outcome	Physical conditions and mental health	Mixed/ Unclear	3
Zeber, 2007: Self-reported access to general medical and psychiatric care among Veterans with bipolar disorder ²⁴⁹	Mental health (Bipolar)	435	Utilization	Patient perception of access to health and mental health	Yes	0

APPENDIX S. INTERVENTIONS DESIGNED TO REDUCE DISPARITIES (KEY QUESTION 2)

Table. Studies Examining Interventions Designed to Reduce Health Disparities in Veteran Populations

Author, Year: Title	Disparity Population; Study Design	Clinical Area	Total N	Type of Intervention: Description of Intervention/Comparator	Outcome Category	Outcomes	Were findings equivalent or positive?
Carmody, 2013: Telephone-delivered cognitive-behavioral therapy for pain management among older military Veterans: a randomized trial ³⁹	Age – Older Adults; Trial	Pain	98	Technology: Compared Telephone-CBT with telephone-delivered pain education (T-EDU)	Intermediate or Health Outcome	Physical health, depressive symptoms, pain behavior, pain intensity, helpfulness of intervention	Υ
Egede, 2015: Psychotherapy for depression in older Veterans via telemedicine: A randomised, open-label, non-inferiority trial ³⁸	Age – Older Adults; Trial	Mental health (Depression)	204	Technology: Compared the delivery of behavioral activation for depression by in home video conferencing to standard in person.	Intermediate or Health Outcome	Geriatric Depression Scale (GDS), BDI, SCID	Υ
O'Toole, 2011: Building care systems to improve access for high-risk and vulnerable Veteran populations ⁴²¹	Age – Older Adults; Observational	General health (utilization)	167	System-level: Examined Population-based Patient Centered Medical Home: (1) patient-driven, focused on the patient rather than the disease; (2) team-based; (3) efficient; (4) comprehensive, whole-person oriented care; (5) continuous, with a long-term longitudinal relationship between patient and care team; (6) communication between the Veteran patient and team that is honest, respectful, reliable and culturally sensitive; and (7) coordination across all elements of the healthcare system. Population-specific tailored approach focused on having a fixed site and time of care, eliminating the need for appointments or time-scheduled care episodes.	Utilization	Utilization	Mixed/ Unclear
Zillich, 2008: Quality improvement toward decreasing high-risk medications for older Veteran outpatients ⁴²²	Age - Older Adults; Observational	Prescribing (high risk)	2753	System-level: Examined a multimethod warning system to discourage providers from prescribing high risk medications	Quality	The absence of prescriptions for high risk meds	Y

Tioditi Biopantico in vot	Disparity Population;			Type of Intervention: Description of	Outcome	Evidence based synt	Were findings equivalent or
Author, Year: Title	Study Design	Clinical Area	Total N	Intervention/Comparator	Category	Outcomes	positive?
Ottomanelli, 2013: A prospective examination of the impact of a supported employment program and employment on health-related quality of life, handicap, and disability among Veterans with SCI ⁶³	Disability; Trial	Spinal Cord Injuries	157	Patient-focused: Compared sites offering SE (integrated vocational and medical rehabilitation treatment, rapid engagement in job finding, competitive employment, inclusion regardless of severity or type of disability, ongoing job support, and focus on participant preferences) to sites offering TAU	Intermediate or Health Outcome	Health-related QOL, functional independence, handicap	Mixed/ Unclear
Belote, 2012: Patient satisfaction as a function of in-house versus contract staffing models in Veterans Affairs community-based outpatient clinics ⁴²³	Distance; Observational	General healthcare	543 CBOCs	System-level: Compared VA staffed to contract staffed CBOCs	Patient Evaluation	Patient perceptions of access, continuity of care, courtesy, education and information, emotional support, overall coordination, visit coordination, and patient preferences	Mixed/ Unclear
Desko, 2014: Evaluation of a clinical video telehealth pain management clinic ⁵⁰	Distance; Observational	Pain	39	Technology: Evaluated a clinical video telehealth pain management clinic.	Utilization	No show rate	Y
	Trial	Mental health (Depression)	395	Multicomponent – System-level, Technology: Compared telemedicine based collaborative care (including CBOCs based in person PCPs and an offsite telepsychiatrists, depression RN care manager, and clinical pharmacists) to usual care.	Intermediate or Health Outcome	Treatment response and remission	Υ
					Patient Evaluation	Patient satisfaction	Υ
					Quality	Antidepressant prescribing and adherence	Υ
Knapp, 2011: Interactive internet-based clinical education: an efficient and cost-savings approach to point-of-care test training ⁴⁸	Distance; Observational	HIV (testing)	36	Technology: Online in-service teaching clinicians/technicians how to use HIV rapid test	Utilization	Amount of HIV testing 6 months before and 6 months after training	Υ
Maciejewski, 2007: Utilization and expenditures of Veterans obtaining primary care in community clinics and VA medical centers: an observational cohort study ³⁷⁵	Distance; Observational	General health (utilization)	61,144	System-level: Compared outpatient and in- patient utilization of Veterans using CBOCs vs VAMCs	Utilization	Primary care utilization	Mixed/ Unclear

Author, Year: Title	Disparity Population; Study Design	Clinical Area	Total N	Type of Intervention: Description of Intervention/Comparator	Outcome Category	Outcomes	Were findings equivalent or positive?
Malhotra, 2014: Comparison of colorectal cancer screening in Veterans based on the location of primary care clinic ⁴²⁴	Distance; Observational	Colorectal cancer	2,837,770	System-level: Compared CBOCs to VAMCs	Quality	Type of colorectal cancer screening received	Unclear
McKellar, 2012: One-year outcomes of telephone case monitoring for	Distance; Trial	Mental health (Substance use)	667	Technology: Compared telephone case monitoring (TCM) to patients assigned to face-to-face continuing care as usual	Intermediate or Health Outcome	Days abstinent, psychiatric symptoms, quality of life	Υ
patients with substance use disorder ⁴⁴				(CCAU).	Patient Evaluation	Patient satisfaction	Υ
Mohr, 2011: Telephone- administered cognitive behavioral therapy for Veterans served by community-based outpatient clinics ³⁵	Distance; Trial	Mental Health (Depression)	85	Technology: Compared telephone-CBT to TAU at CBOCs	Intermediate or Health Outcome	Depression severity	N
Nelson, 2012: The effect of increased travel reimbursement rates on health care utilization in the VA ⁴²⁵	Distance; Observational	General health (utilization)	192,559	System-level: Compared pre-travel reimbursement rate increase to post increase	Utilization	Types of healthcare utilization: (1) outpatient, (2) inpatient, and (3) pharmacy services	Υ
Nelson, 2014: Utilization of travel reimbursement in the Veterans Health Administration ⁴²⁶	Distance; Observational	General health (utilization)	214,376	System-level: Compared pre-travel reimbursement rate increase to 2 later increases	Utilization	Utilization of reimbursement	Mixed/Unclear
o ,	Distance; A Observational		38	managed clinical video telehealth anticoagulation clinic	Intermediate or Health Outcome	International Normalized Ratio (INR), time in therapeutic range (TTR)	Υ
pharmacist-managed clinical video telehealth anticoagulation clinic ⁴⁵					Patient Evaluation	Patient satisfaction	Υ
	Distance; Trial	CV disease	55	Technology: Compared home/telephone cardiac rehabilitation to face-to-face	Intermediate or Health Outcome	Ejection fraction, blood pressure, pulse, and lipids; weight, body mass index, medication adherence, depressive symptoms; quality of life, adverse events	Υ
					Utilization	CR program completion, hospitalizations and urgent care visits	Υ

Author, Year: Title	Disparity Population; Study Design	Clinical Area	Total N	Type of Intervention: Description of Intervention/Comparator	Outcome Category	Outcomes	Were findings equivalent or positive?
Brief, 2013: Web intervention for OEF/OIF Veterans with problem drinking and PTSD symptoms: a randomized clinical trial ⁴³	Era of Service; Trial	Mental health (Substance use, PTSD)	600	Technology: Compared online self- management intervention (VetChange) to a delayed intervention group	Intermediate or Health Outcome	Quantity & frequency of drinking (Quick Drink Screen), alcohol-related problems (Short Inventory of Problems), PTSD symptoms (PTSD-Checklist 5)	Υ
Seal, 2011: Reducing barriers to mental health and social services for Iraq and Afghanistan Veterans: Outcomes of an integrated primary care clinic ⁴²⁷	Era of Service; Observational	Mental health	526	System-level: Compared integrated (primary, mental health, social services) to usual care. Integrated care (intervention): PCPs in the IC clinic conduct an health history & physical focused on deploymentand post-deployment-related medical and psychosocial problems. Following the PCP visit, patients in the IC clinic meet with a mental health provider, the "Post-Deployment Stress Specialist," and social worker, the "Combat Case Manager" who all deliver specialized services. Usual care (control): Pts receive standard health history & physical. Unless a patient screens positive for PTSD or depression or makes a specific request, patients in the UC clinic are not routinely evaluated by a psychologist or social worker on the same day as their first primary care visit.	Utilization	Same-day or within 30-day initial mental health evaluation, initial social services evaluation within 30 days, number of "follow-up" specialty mental health visit(s) within 1 year	Υ
Stecker, 2014: RCT of a brief phone-based CBT intervention to improve	Era of Service; Trial	Mental Health (PTSD)	300	Technology: Compared brief phone based CBT to control.	Intermediate or Health Outcome	Perceptions about services, depression, and PTSD severity	Υ
PTSD treatment utilization by returning service members ⁴²					Utilization	Treatment engagement, initiation after study and number of sessions at 1, 3, 6 months	Υ
McGuire, 2009: Access to primary care for homeless Veterans with serious	Homeless/ SES; Observational	General Health	260	System-level: Compared the Mental Health Outpatient Treatment Center (MHOTC) to usual care. The MHOTC integrates	Intermediate or Health Outcome	Health status	N

Author, Year: Title	Disparity Population; Study Design	Clinical Area	Total N	Type of Intervention: Description of Intervention/Comparator	Outcome Category	Outcomes	Were findings equivalent or positive?
mental illness or substance abuse: a follow-up evaluation of co- located primary care and homeless social services ⁴²⁸				homeless, primary care, and mental health services in the same building. Homeless Veterans were evaluated in a screening clinic and quickly referred to all needed services within the MHOTC building. The goal of the MHOTC was to have the initial primary care appointment occur the same day that the homeless Veteran came to the screening clinic (<i>ie</i> , the first day of arrival at the screening clinic). Case managers from the Homeless Program provided short-term case management upon entry to the MHOTC.	Utilization	Primary care enrollment	Y
McInnes, 2014: Retaining homeless Veterans in outpatient care: a pilot study of mobile phone text message appointment reminders ⁴¹	Homeless/ SES; Observational	Utilization	21	Technology: Examined text message appointment reminders 5 and 2 days before scheduled appointments	Utilization	Cancelled appointments, no-shows, ED use, hospitalizations	Y
O'Toole, 2011: Building care systems to improve access for high-risk and vulnerable Veteran populations ⁴²¹	Homeless/ SES; Observational	General health (utilization)	71	System-level: Examined Population-based Patient Centered Medical Home: (1) patient-driven, focused on the patient rather than the disease; (2) team-based; (3) efficient; (4) comprehensive, whole-person oriented care; (5) continuous, with a long-term longitudinal relationship between patient and care team; (6) communication between the Veteran patient and team that is honest, respectful, reliable, and culturally sensitive; and (7) coordination across all elements of the healthcare system. Population-specific tailored approach focused on having a fixed site and time of care, eliminating the need for appointments or time-scheduled care episodes.	Utilization	Utilization	Mixed/Unclear
Chrystal, 2015: Experience of primary care among homeless individuals with mental health conditions ⁴²⁹	Homeless; Observational	Primary care	366	System-level: Homeless-specific service tailoring of clinic site	Patient Evaluation	Primary care experience	Y

<u>'</u>		1		1		1	Jan and an	
Author, Year: Title	Disparity Population; Study Design	Clinical Area	Total N	Type of Intervention: Description of Intervention/Comparator	Outcome Category	Outcomes	Were findings equivalent or positive?	
Gabrielian, 2014: VA health service utilization for homeless and low- income Veterans: a spotlight on the VA Supportive Housing (VASH) program in greater Los Angeles ³⁹⁹	Homeless; Observational	General health (utilization)	62,459	System-level: Compared HUD-VASH participants to homeless Veterans. HUD-VASH is a Housing First program that offers vouchers and supportive services to mobilize homeless Veterans into community rental units.	Utilization	Utilization: outpatient, inpatient, ED, mental health, preventable hospitalizations	Y	
Kertesz, 2013: Comparing homeless persons' care experiences in tailored versus nontailored primary care programs ⁴³⁰	Homeless; Observational	Primary care	601	System-level: Compared homeless-tailored to non-homeless tailored primary care	Patient Evaluation	Experience of care in clinics tailored towards homeless patients vs clinics not tailored.	Y	
O'Connell, 2009: Direct placement versus multistage models of supported housing in a	Homeless; Observational	Mental health (general, substance use)	322	System-level: 2 models of supported housing combined with ready access to rent subsidies: Direct placement housing vs multistage housing	Intermediate or Health Outcome	Psychiatric symptoms, alcohol and drug use, social support, and quality of life	N	
population of Veterans who are homeless ⁴³¹					Utilization	Service utilization & cost	Υ	
O'Connell, 2012: Differential impact of supported housing on selected subgroups of homeless Veterans with substance abuse histories ³⁶	Homeless; Trial	Mental Health	259	System-level: Compared U.S. Department of Housing and Urban Development—Veterans Affairs Supported Housing (HUD-VASH) to intensive case management (ICM) or usual care.	Intermediate or Health Outcome	Health-related QOL, drug and alcohol use, psychotic symptom severity,	Mixed/Unclear	
O'Toole, 2010: Applying the chronic care model to homeless Veterans of a	Homeless; Observational	Primary care	177	System-level: Compared homeless- oriented primary care clinics to general internal medicine clinics	Intermediate or Health Outcome	Blood pressure, HbA1c LDL for hyperlipidemia	Υ	
population approach to primary care on utilization and clinical outcomes ⁴³²					Utilization	Primary care visits, ED, hospitalizations	Υ	
O'Toole, 2015: Tailoring outreach efforts to increase primary care use among homeless Veterans: results of a randomized controlled trial ⁵⁶	Homeless; Trial	General health (utilization)	185	Patient-focused: Four arms – compared a personal health assessment (PHA) and brief (MI) intervention (BI) to a clinic orientation to PHAI/BI + clinic orientation to usual care	Utilization	Primary care, mental health, specialty care visits	Y	
Smelson, 2013: A wraparound treatment engagement intervention	Homeless; Trial	Mental health (substance use)	333	Multicomponent – System-level, Patient- focused: Compared Maintaining Independence and Sobriety through	Intermediate or Health Outcome	Behavioral health outcomes, substance use	Mixed/Unclear	

Author, Year: Title	Disparity Population; Study Design	Clinical Area	Total N	Type of Intervention: Description of Intervention/Comparator	Outcome Category	Outcomes	Were findings equivalent or positive?
for homeless Veterans with co-occurring disorders ⁶⁸				Systems Integration, Outreach, and Networking (MISSION) to usual care. MISSION is a low-intensity wrap-around intervention that engages homeless Veterans with co-occurring disorders in care. MISSION consisted of 4 components: 1) integrated mental health & SUDs treatment, 2) case management, 3) peer support, and 4) vocational support.	Utilization	Treatment engagement, rehospitalization	Υ
Winn, 2013: Housing assistance and case management: improving access to substance use disorder treatment for homeless Veterans ⁵⁹	Homeless; Observational	Mental health (Substance use)	211	Patient-focused: Compared Transitional Supportive Housing and Case Management (TSH-CM) to early-recovery therapy group (ERG). TSH-CM is an intervention for Veterans on the waiting list for intensive outpatient addiction treatment. A case manager met with homeless Veterans, created integrated diagnostic summaries, and connected Veterans to local community partners for housing. ERG provided group support while waitlisted and a nurse practitioner to provide medication management services.	Utilization	Percentage of Veterans admitted to treatment	Υ
Kilbourne, 2011: Does colocated care improve access to cardiometabolic screening for patients with serious mental illness? ⁴³³	Mental Health; Observational	Primary care	40,600	System-level: Compared colocated (mental health/general health) to non-colocated clinics	Quality	Receipt of screening for cardiometabolic factors (lipids, glucose, BMI, blood pressure)	Y
Kilbourne, 2011: Quality of general medical care among patients with serious mental illness: does colocation of services matter? ⁴³⁴	Mental Health; Observational	Primary care	7514	System-level: Compared colocated (mental health/general health) to non-colocated clinics	Quality	Completion of preventive care, adequacy of hypertension/lipid/diabetes care; EPRP quality indicators for common processes of care	Mixed/Unclear

Author, Year: Title	Disparity Population; Study Design	Clinical Area	Total N	Type of Intervention: Description of Intervention/Comparator	Outcome Category	Outcomes	Were findings equivalent or positive?
Kilbourne, 2013: Randomized controlled trial to assess reduction of cardiovascular disease risk in patients with bipolar disorder: the Self-Management Addressing Heart Risk Trial (SMAHRT) ⁶¹	Mental Health; Trial	Cardiovascular disease	118	Patient-focused: Compared Life Goals Collaborative Care (LGCC; based on the Chronic Care Model but places an emphasis on self-management through targeted health behavior change strategies to address the psychosocial origins of CVD risk factors) to enhanced usual care	Intermediate or Health Outcome	Primary = systolic and diastolic blood pressure, non-fasting total cholesterol, and physical health-related quality of life. Secondary = non-fasting high-density lipoprotein levels (HDLs), and direct low-density lipoprotein levels (LDLs), weight, including body mass index (BMI), waist circumference, Framingham risk score, mental health-related quality of life based on the SF-12, functioning, and psychiatric symptoms.	Y
McFall, 2010: Integrating tobacco cessation into mental health care for posttraumatic stress disorder: a randomized controlled trial ³⁷	Mental Health; Trial	Smoking	943	System-level: Compared smoking cessation integrated into mental health vs referral to a smoking cessation clinic. Control: Smoking cessation clinic, which was a referral to specialized cessation clinics at each site and represented the usual standard of care within the VA.	Intermediate or Health Outcome	Smoking cessation: 12- month bioverified prolonged abstinence (primary outcome) and 7- and 30- day point prevalence abstinence assessed at 3- month intervals Other outcomes: PTSD severity (CAPS, PTSD checklist), depression (PHQ-9)	Υ
McKellar, 2012: One-year outcomes of telephone case monitoring for	Mental Health; Trial	Mental health (Substance use)	667	Technology: Compared telephone case monitoring (TCM) to patients assigned to face-to-face continuing care as usual	Intermediate or Health Outcome	Days abstinent, psychiatric symptoms, quality of life	Υ
patients with substance use disorder ⁴⁴				(CCAU)	Patient Evaluation	Patient satisfaction	Υ

<u>'</u>		1	1	1			
Author, Year: Title	Disparity Population; Study Design	Clinical Area	Total N	Type of Intervention: Description of Intervention/Comparator	Outcome Category	Outcomes	Were findings equivalent or positive?
O'Toole, 2011: Building care systems to improve access for high-risk and vulnerable Veteran populations ⁴²¹	Mental Health; Observational	General health (utilization)	74	System-level: Examined Population-based Patient Centered Medical Home: (1) patient-driven, focused on the patient rather than the disease; (2) team-based; (3) efficient; (4) comprehensive, whole-person oriented care; (5) continuous, with a long-term longitudinal relationship between patient and care team; (6) communication between the Veteran patient and team that is honest, respectful, reliable, and culturally sensitive; and (7) coordination across all elements of the healthcare system. Population-specific tailored approach focused on having a fixed site and time of care, eliminating the need for appointments or time-scheduled care episodes.	Utilization	Utilization	Mixed/Unclear
Pirraglia, 2011: Colocated general medical care and preventable hospital admissions for Veterans with serious mental illness ⁴³⁵	Mental Health; Observational	Primary care	92,268	System-level: Compared colocated (mental health/general health) to non-colocated clinics	Utilization	Hospitalizations for ambulatory care-sensitive conditions	Υ
Pomerantz, 2008: Improving efficiency and	Mental Health; Observational	Mental health (utilization)	987		Patient Evaluation	Patient satisfaction	Υ
access to mental health care: combining integrated care and advanced access ⁴³⁶				(ie, Primary Mental Health Clinic (PMHC)). The PMHC is based on the following principles: 1) Clinic Mental health providers should be part of the primary care team to assure easy access to assessment and treatment. 2) Care should be flexible to meet the needs of providers and patients. 3) Access to care should be immediate, with no scheduled appointments. 4) Most patients should be able to receive all the mental health care they need without referral into more comprehensive care.	Utilization	Wait time, patients coming to first appointment, referrals to specialty care, loss of productivity (cancellations and noshows), number of patients seen	Y
Szymanski, 2013: Integrated care: treatment initiation following positive depression screens ⁴³⁷	Mental Health; Observational	Mental Health (Depression)	36,263	System-level: Compared receiving integrated primary care-mental health services on the same day as a depression diagnosis was associated with initiation of depression treatment as compared to receiving just primary care services alone	Utilization	Initiation of depression treatment	Υ

Author, Year: Title	Disparity Population; Study Design	Clinical Area	Total N	Type of Intervention: Description of Intervention/Comparator	Outcome Category	Outcomes	Were findings equivalent or positive?
Turchik, 2014: Preferences for gender- targeted health information: a study of male Veterans who have experienced military sexual trauma ³⁴	Mental Health; Trial	Mental Health (Military Sexual Trauma)	173	Patient-focused: Compared gender-neutral or gender-targeted psychoeducational information on MST, or information on an unrelated topic (influenza vaccination), in the mail	Utilization	Mental health utilization	N
Allen, 2011: Tailoring coping skills training for African Americans with osteoarthritis ⁶⁶	Race (AA/Black); Observational	Osteoarthritis	30	Multicomponent – Patient-focused, Technology: Examined Coping Skills Training: one in-person session and 9 weekly telephone calls. Intervention sessions involved teaching coping skills (eg, cognitive restructuring, relaxation, imagery, and activity pacing) and providing guidance for home practice and use of coping skills during daily life situations	Intermediate or Health Outcome	Pain and functioning (assessed using Arthritis Impact Measurement Scales-2, Arthritis Self- Efficacy Scale, and Coping Strategies Questionnaire)	Υ
Houston, 2016: Using stories to address disparities in hypertension ⁶⁰	Race (AA/Black); Trial	Cardiovascular	618	Patient-focused: 2-arm, randomized control trial to improve HTN control, comparing the "Stories" DVD with a control didactic, non-narrative educational DVD	Intermediate or Health Outcome	SBP, BP difference	Y
Ibrahim, 2013: Willingness and access to joint replacement among African American patients with knee osteoarthritis: a randomized, controlled intervention ⁶⁴	Race (AA/Black); Trial	Orthopedic	639	Patient-focused: Compared 1) a decision aid, 2) motivational interviewing, and 3) a decision aid + motivational interviewing to 4) attention control	Patient Factors	Changes in patient willingness; knowledge and expectations of TKR, discussions of knee pain with PCP, referral to an orthopedic clinic, or saw an orthopedic surgeon.	Υ
					Quality	Referral to an orthopedic clinic, or saw an orthopedic surgeon	Υ
					Utilization	Attend an orthopedic surgery consult	Υ
Kressin, 2016: A brief, multifaceted, generic intervention to improve	aceted, generic (AA/Black);	8,866	Multicomponent – System-level, Provider- focused: Compared 1) EMR reminder to 2) EMR reminder plus provider training on	Intermediate or Health Outcome	Blood pressure	Mixed	
blood pressure control and reduce disparities had little effect ⁶⁷				patient centered related to medication adherence and hypertension care to 3) usual care	Quality	Medication adherence, patient provider interaction	Mixed

Author, Year: Title	Disparity Population; Study Design	Clinical Area	Total N	Type of Intervention: Description of Intervention/Comparator	Outcome Category	Outcomes	Were findings equivalent or positive?
Long, 2012: Peer mentoring and financial incentives to improve glucose control in African American Veterans: a randomized trial ⁶²	Race (AA/Black); Trial	Diabetes	117	Patient-focused: Compared 1) peer mentoring, 2) a financial incentive to 3) usual care for HbA1c control	Intermediate or Health Outcome	HbA1c	Y
Petersen, 2016: Impact of a pay-for-performance program on care for black patients with hypertension: important answers in the era of the Affordable Care Act ⁵²	Race (AA/Black); Trial	Cardiovascular	67	Provider-focused: Compared 3 types of financial incentives (1) physician-level (individual) incentives; (2) practice-level incentives; (3) physician- and practice-level (combined) incentives to (4) no incentives (control)	Intermediate or Health Outcome	The proportion of patients who achieved blood pressure control or received an appropriate response to uncontrolled blood pressure	Υ
Weng, 2007: Development of a decision aid to address racial disparities in utilization of knee replacement surgery ⁶⁵	Race (AA/Black); Observational	Osteoarthritis	64	Patient-focused: Evaluated an educational videotape and tailored TKR decision aid designed to reduce disparities in TKR knowledge and expectations	Patient Factors	Change in expectations about postoperative TKR pain and change in expectations about postoperative TKR physical function, decision readiness, willingness to consider TKR	Υ
Shore, 2008: Acceptability of telepsychiatry in American Indians ⁴⁰	Race (Al/AN); Trial	Mental health	53	Technology: Compared the administration of the SCID in person to interactive video conferencing	Patient Evaluation	Patient satisfaction	Υ
Davis, 2014: Teleneurology: successful delivery of chronic	Rural; Observational	Neurology	354	CBOCs vs in-clinic visits at urban centers	Intermediate or Health Outcome	Number of neuro-condition- related ER visits	Υ
neurologic care to 354 patients living remotely in a rural state ⁵¹					Utilization	No show rate	Υ
Fortney, 2015: Telemedicine-based collaborative care for	Rural; Trial	Mental health (PTSD)	265	Technology: Compared telemedicine PTSD cognitive processing therapy (<i>ie</i> , telephone, interactive video, and shared electronic	Intermediate or Health Outcome	PTSD severity, depression severity, health-related QOL	Υ
posttraumatic stress disorder: a randomized clinical trial ⁴³⁸				and discharged by the control of the	Quality	Medication adherence	Υ
Hilgeman, 2014: Alabama Veterans Rural Health Initiative: a pilot study of enhanced community outreach in rural areas ⁵⁸	Rural; Trial	General health (utilization)	203	Patient-focused: Compared enhanced enrollment and engagement outreach (EEE = motivational interview, education, and patient navigation) to administrative outreach (AO = VHA enrollment document package without education, patient navigation, or motivational interview)	Utilization	VA appointment dates	Υ

Author, Year: Title	Disparity Population; Study Design	Clinical Area	Total N	Type of Intervention: Description of Intervention/Comparator	Outcome Category	Outcomes	Were findings equivalent or positive?
Mahaney-Price, 2014: Enabling advance	Rural; Trial	General health (end of life)	50	Patient-focused: Compared Nurse- Supported Advance Care Planning	Patient factors	Veterans' satisfaction with the intervention	Υ
directive completion by rural Alabama Veterans: a pilot study ⁵⁷	support, a RN that benefits, choices)	Intervention (a manualized education, support, and guidance session provided by a RN that included information about risks, benefits, and alternatives of specific choices) to usual care (informational session with a social worker).	Quality	Advance Directive completion rates	Y		
McFarland, 2012: Implementation of an education and skills programme in a teledermatology project for rural Veterans ⁵⁵	Rural; Observational	Dermatology	94	Multicomponent - Provider-focused, Technology: Examined a teledermatology project providing co-managed care and a continuing education programme to improve access to dermatology care for rural Veterans. After 2 years of educational programmes, more primary care providers were competent to perform basic dermatology procedures and diagnose uncomplicated conditions.	Utilization	Patient referrals for dermatology care	Υ
Mohamed, 2013: Adaptation of intensive mental health intensive	Rural; Observational	Mental health (general)	3,420	System-level: Compared Rural Access Networks for Growth Enhancement (RANGE) to Mental Health Intensive Case	Intermediate or Health Outcome	MH outcomes (SI etc.)	Mixed
case management to rural communities in the					Patient Evaluation	Overall satisfaction	Υ
Administration ⁴³⁹	rans Health nistration ⁴³⁹				Utilization	Service delivery/quality: face-to-face treatment intensity; receiving rehabilitation services; crisis intervention; substance abuse treatment	Υ
Morland, 2010: Telemedicine for anger management therapy in a	Rural; Trial	Mental health (PTSD)	125	anger management therapy delivered in	Intermediate or Health Outcome	PTSD symptoms (anger)	Y
rural population of combat Veterans with posttraumatic stress disorder: a randomized noninferiority trial ⁴⁴⁰					Quality	Processes, alliance	Υ
Morland, 2014: Cognitive processing therapy for posttraumatic stress	Rural; Trial	Mental Health (PTSD)	125	Technology: Compared cognitive processing therapy-cognitive only version (CPT-C) delivered via	Intermediate or Health Outcome	PTSD symptoms	Υ
disorder delivered to rural Veterans via telemental				videoteleconferencing (VTC) to in person CPT-C	Patient Evaluation	Patient satisfaction	Υ

Author, Year: Title	Disparity Population; Study Design	Clinical Area	Total N	Type of Intervention: Description of Intervention/Comparator	Outcome Category	Outcomes	Were findings equivalent or positive?
health: a randomized noninferiority clinical					Patient factors	Therapeutic alliance, treatment expectancies	Υ
trial ⁴⁴¹					Quality	Treatment compliance	Υ
Nelson, 2012: The effect of increased travel reimbursement rates on health care utilization in the VA ⁴²⁵	Rural; Observational	General health (utilization)	192,559	System-level: Compared pre-travel reimbursement rate increase to post increase	utilization	Types of healthcare utilization: (1) outpatient, (2) inpatient, and (3) pharmacy services	Υ
Nelson, 2014: Utilization of travel reimbursement in the Veterans Health Administration ⁴²⁶	Rural; Observational	General health (utilization)	214,376	System-level: Compared pre-travel reimbursement rate increase to 2 later increases	Utilization	Utilization of reimbursement	Mixed/Unclear
Ohl, 2013: Mixed- methods evaluation of a telehealth collaborative care program for persons with HIV infection in a rural setting ⁴⁷	Rural; Observational	HIV (management)	25	Technology: Evaluated a telehealth collaborative care (TCC) program for persons with HIV in a rural areas	Quality	Veterans Affairs (VA) healthcare system performance measures for care for HIV infection and common comorbidities, patient travel time to obtain care, and patient satisfaction.	Υ
Tan, 2013: Improving access to care for women Veterans suffering from chronic pain and depression associated with trauma ⁴⁹	Rural; Observational	Comorbid chronic pain & depression/PT SD	34	Technology: Examined combined biofeedback training and education/support group therapy delivered via videoteleconferencing.	Intermediate or Health Outcome	Symptoms of pain, depression, PTSD, sleep disturbance as well as acceptability of treatment	Υ
Turner, 2012: A pilot trial of neuropsychological evaluations conducted via telemedicine in the Veterans Health Administration ⁴⁴²	Rural; Trial	Neuropsycholo gy	15	Technology: Compared telemedicine to in- person neuropsychological evaluations	Quality	Patient preferences, diagnoses, follow-up	Y
Bastian, 2014: Association between women Veterans' experiences with VA outpatient health care and designation as a women's health provider in primary care clinics ⁴⁴³	Women; Observational	Primary care	3,147	System-level: Compared designated women's health providers (DWHP) to non-DWHPs	Patient Evaluation	Patient experience	Υ

Author, Year: Title	Disparity Population; Study Design	Clinical Area	Total N	Type of Intervention: Description of Intervention/Comparator	Outcome Category	Outcomes	Were findings equivalent or positive?
Fox, 2016: Effectiveness of an evidence-based quality improvement approach to cultural competence training: the Veterans Affairs' "Caring for Women Veterans" program ⁵⁴	Women; Trial	General healthcare	84	Provider-focused: Compared a local adapted evidence-based quality improvement (EBQI) version of the Caring for Women Veterans provider training to the standard implementation (SI) arm	Quality	Gender sensitivity & knowledge scales	Υ
Gray, 2015: Gynecologists in the VA: do they enhance availability of sex-specific services and policies in the emergency department? ⁴⁴⁴	Women; Observational	Women's Health	120	System-level: Compared EDs with >=.5 to < .5 gynecologist FTE	Utilization	Availability of sex-specific ED services, availability of gynecology services (onsite ED gynecology consultations and gynecologist follow-up within VA), sex specific pharmaceutical interventions [emergency contraception and rho (D) immunoglobulin], sex-specific radiology services (pelvic ultrasound by a licensed technician or radiologist), and the presence of transfer policies for obstetric and gynecologic emergencies.	Y
O'Toole, 2011: Building care systems to improve access for high-risk and vulnerable Veteran populations ⁴²¹	Women; Observational	General health (utilization)	145	System-level: Examined Population-based Patient Centered Medical Home: (1) patient-driven, focused on the patient rather than the disease; (2) team-based; (3) efficient; (4) comprehensive, whole-person oriented care; (5) continuous, with a long-term longitudinal relationship between patient and care team; (6) communication between the Veteran patient and team that is honest, respectful, reliable and culturally sensitive; and (7) coordination across all elements of the healthcare system. Population-specific tailored approach focused on having a fixed site and time of care, eliminating the need for appointments or time-scheduled care episodes.	Utilization	Utlization	Υ

Author, Year: Title	Disparity Population; Study Design	Clinical Area	Total N	Type of Intervention: Description of Intervention/Comparator	Outcome Category	Outcomes	Were findings equivalent or positive?
Sambamoorthi, 2010: Organization of care and diagnosed depression among women Veterans ⁴⁴⁵	Women; Observational	Mental health (Depression)	27,972	System-level: Integrated mental health in women's primary care clinics	Intermediate or Health Outcome	Diagnosed depression	Υ
Vogt, 2008: Toward gender-aware health care: evaluation of an intervention to enhance care for female patients in the VA setting ⁵³	Women; Trial	General healthcare	158	Provider-focused: Compared a 30-minute computerized educational program targeting deficits in the gender awareness domains of gender-role ideology, sensitivity, and knowledge to a program on managing stress in the workplace (control).	Quality	Gender-awareness inventory-VA which included gender-role ideology, sensitivity, and knowledge domains.	Mixed
Washington, 2011: Tailoring VA primary care to women Veterans: association with patient- rated quality and satisfaction ⁴⁴⁶	Women; Observational	Primary care	1,749	System-level: Compared VAMCs and CBOCs where there are designated primary care providers for women and/or comprehensive women's health centers (adopter sites) to sites with primary care providers for women or comprehensive women's health centers.	Patient Evaluation	Gender-related satisfaction, gender appropriateness, perceptions of VA provider skills, quality of care	Mixed

APPENDIX T. STUDIES CLASSIFYING RACIAL/ETHNIC MINORITIES AS NON-WHITE

- 1. Bullock KC, Edwards KL, Greene RS, Shah SR, Blaszczyk AT. Race as a factor for intensification of diabetes medications. *Diabetes Educ.* 2013;39(3):335-343.
- 2. Burnett-Zeigler I, Zivin K, Ilgen MA, Islam K, Bohnert ASB. Perceptions of quality of health care among Veterans with psychiatric disorders. *Psychiatr Serv.* 2011;62(9):1054-1059
- 3. Cheng EM, Siderowf AD, Swarztrauber K, et al Disparities of care in Veterans with Parkinson's disease. *Parkinsonism Relat Disord*. 2008;14(1):8-14.
- 4. Davis TD, Deen TL, Fortney JC, Sullivan G, Hudson TJ. Utilization of VA mental health and primary care services among Iraq and Afghanistan Veterans with depression: the influence of gender and ethnicity status. *Mil Med.* 2014;179(5):515-520.
- 5. Duggal M, Goulet JL, Womack J, et al Comparison of outpatient health care utilization among returning women and men Veterans from Afghanistan and Iraq. *BMC Health Serv Res.* 2010;10:175.
- 6. Fasoli DR, Glickman ME, Eisen SV. Predisposing characteristics, enabling resources and need as predictors of utilization and clinical outcomes for Veterans receiving mental health services. *Med Care*. 2010;48(4):288-295.
- 7. Partin MR, Noorbaloochi S, Grill J, et al The interrelationships between and contributions of background, cognitive, and environmental factors to colorectal cancer screening adherence. *Cancer Causes Control.* 2010;21(9):1357-1368.
- 8. Runnals JJ, Van Voorhees E, Robbins AT, et al Self-reported pain complaints among Afghanistan/Iraq era men and women Veterans with comorbid posttraumatic stress disorder and major depressive disorder. *Pain Med.* 2013;14(10):1529-1533.
- 9. Seyfried LS, Kales HC, Ignacio RV, Conwell Y, Valenstein M. Predictors of suicide in patients with dementia. *Alzheimers Dement*. 2011;7(6):567-573.
- 10. van Ryn M, Phelan SM, Arora NK, et al Patient-reported quality of supportive care among patients with colorectal cancer in the Veterans Affairs Health Care System. *J Clin Oncol*. 2014;32(8):809-815.
- 11. Washington DL, Bean-Mayberry B, Riopelle D, Yano EM. Access to care for women Veterans: delayed healthcare and unmet need. *J Gen Intern Med.* 2011;26(Suppl 2):655-661.

