COVID-19 Post-hospitalization Health Care Utilization: A Living Review

February 2022



U.S. Department of Veterans Affairs

Veterans Health Administration Health Services Research & Development Service

WHAT'S NEW

Updated November 15, 2021 Search current as of February 4, 2021

This update revises findings from our report published in August 2021. The review includes studies from an updated search and now includes 19 cohort studies, including 1 national VA study, that provide the best available evidence. We conclude that a substantial proportion of adults with COVID-19 post-hospitalization required continued care in a skilled nursing or rehabilitation facility or utilized home health services post-discharge. However, short-term readmission rates were modest. These data suggest that health care systems will need long-term care, home health, and rehabilitation capacity to support patients' needs following discharge.

Recommended citation: Sharpe JA, Burke C, Gordon AM, Gierisch JM, Allen KD, Goode AP, Ballengee L, Shepherd-Banigan M, Hughes JM, Hastings SN, Van Houtven C, Goldstein KM, Zullig LL, Kosinski AS, Dickerson SW, Cantrell S, Ear B, Williams JW Jr. COVID-19 Post-hospitalization Health Care Utilization: A Living Review. Washington, DC: Evidence Synthesis Program, Health Services Research and Development Service, Office of Research and Development, Department of Veterans Affairs. VA ESP Project #09-010; 2022.

AUTHORS

Author roles, affiliations, and contributions to the present report (using the <u>CRediT taxonomy</u>) are summarized in the table below.

Author		
Jason A. Sharpe, PT, DPT, PhD	Fellow, Durham Center of Innovation to Accelerate Discovery and Practice Transformation, Durham VA Health Care System Durham, NC	Conceptualization, Methodology, Investigation, Formal analysis, Visualization, Writing – original draft, Writing – review & editing
Colleen A. Burke, PT, DPT	Fellow, Durham Center of Innovation to Accelerate Discovery and Practice Transformation, Durham VA Health Care System Durham, NC	Conceptualization, Methodology, Investigation, Formal analysis, Writing – original draft, Writing – review & editing
Adelaide M. Gordon, MPH	Project Coordinator, Evidence Synthesis Program (ESP) Center Durham, NC	Conceptualization, Data curation, Methodology, Investigation, Project administration, Formal analysis, Writing – original draft, Writing – review & editing
Jennifer M. Gierisch, PhD, MPH	Co-Director, ESP Center, Durham VA Health Care System Associate Professor, Department of Population Health Sciences, Duke University School of Medicine Durham, NC	Conceptualization, Methodology, Supervision, Investigation, Formal analysis, Writing – review & editing
Kelli D. Allen, PhD	Research Health Scientist and Associate Director, Durham Center of Innovation to Accelerate Discovery and Practice Transformation, Durham VA Health Care System Durham, NC	Conceptualization, Methodology, Investigation, Writing – review & editing
	Professor, Department of Medicine, University of North Carolina at Chapel Hill Chapel Hill, NC	
Adam P. Goode, PT, DPT, PhD	Associate Professor, Department of Orthopaedic Surgery, Duke University School of Medicine Durham, NC	Conceptualization, Methodology, Investigation, Writing – review & editing



Lindsay A. Ballengee, PT, DPT	PhD Student, Department of Population Health Sciences, Duke University School of Medicine Durham, NC	Conceptualization, Methodology, Investigation, Writing – review & editing
Megan Shepherd- Banigan, PhD, MPH	Research Fellow, Durham Center of Innovation to Accelerate Discovery and Practice Transformation, Durham VA Health Care System Assistant Professor, Department of Population Health Sciences, Duke University School of Medicine Durham, NC	Conceptualization, Methodology, Writing – review & editing
Jaime M. Hughes, PhD, MPH, MSW	 Affiliate Investigator, Durham Center of Innovation to Accelerate Discovery and Practice Transformation, Durham VA Health Care System Durham, NC Assistant Professor, Department of Implementation Science, Section on Gerontology and Geriatric Medicine, Wake Forest School of Medicine Winston-Salem, NC 	Conceptualization, Methodology, Investigation, Writing – review & editing
Susan N. Hastings, MD, MHSc	Director, Durham Center of Innovation to Accelerate Discovery and Practice Transformation, Durham VA Health Care System Professor, Department of Medicine <i>and</i> Department of Population Health Sciences, Duke University School of Medicine Durham, NC	Conceptualization, Methodology, Investigation, Writing – review & editing
Courtney Van Houtven, PhD	Research Scientist, Durham Center of Innovation to Accelerate Discovery and Practice Transformation, Durham VA Health Care System Professor, Department of Population Health Sciences, Duke University School of Medicine Durham, NC	Conceptualization, Methodology, Investigation, Writing – review & editing
Karen M. Goldstein, MD, MSPH	Co-Director, ESP Center <i>and</i> General Internist, Durham VA Health Care System Associate Professor, Department of Medicine, Division of General Internal Medicine, Duke University Durham, NC	Conceptualization, Methodology, Investigation, Writing – review & editing
Leah L. Zullig, PhD	Investigator, Durham Center of Innovation to Accelerate Discovery and Practice Transformation, Durham VA Health Care System Associate Professor, Department of Medicine, Division of General Internal Medicine, Duke University School of Medicine	Conceptualization, Methodology, Investigation, Writing – review & editing



	Durham, NC	
Andrzej S. Kosinski, PhD	Professor, Department of Biostatistics and Bioinformatics, Duke University School of Medicine Durham, NC	Data curation, Methodology, Formal analysis, Visualization, Writing – review & editing
Sarah W. Dickerson, PhD, MS	Adjunct Instructor and Postdoctoral Research Associate, Sanford School Of Public Policy, Duke University Durham, NC	Investigation, Writing – review & editing
Sarah Cantrell, MLIS, AHIP	Associate Director for Research and Education, Duke University Medical Center Library and Archives, Duke University School of Medicine Durham, NC	Conceptualization, Methodology, Writing – review & editing
Belinda Ear, MPH	Research Assistant, ESP Center, Durham VA Health Care System Durham, NC	Conceptualization, Data curation, Methodology, Investigation, Project administration, Formal analysis, Visualization, Writing – original draft, Writing – review & editing
John W. Williams Jr, MD, MHS	Scientific Advisor, ESP Center <i>and</i> Staff Physician, Durham VA Health Care System Professor, Department of Medicine, Division of General Internal Medicine, Duke University Durham, NC	Conceptualization, Data curation, Methodology, Supervision, Investigation, Formal analysis, Visualization, Writing – original draft, Writing – review & editing

This report was prepared by the Evidence Synthesis Program Coordinating Center located at the **Durham VA Medical Center**, directed by Jennifer M. Gierisch, PhD, MPH, and Karen M. Goldstein, MD, MSPH, and funded by the Department of Veterans Affairs, Veterans Health Administration, Health Services Research and Development.

The findings and conclusions in this document are those of the author(s) who are responsible for its contents and do not necessarily represent the views of the Department of Veterans Affairs or the United States government. Therefore, no statement in this article should be construed as an official position of the Department of Veterans Affairs. No investigators have any affiliations or financial involvement (eg, employment, consultancies, honoraria, stock ownership or options, expert testimony, grants or patents received or pending, or royalties) that conflict with material presented in the report.

PREFACE

The VA Evidence Synthesis Program (ESP) was established in 2007 to provide timely and accurate syntheses of targeted health care topics of importance to clinicians, managers, and policymakers as they work to improve the health and health care of Veterans. These reports help:

- Develop clinical policies informed by evidence;
- Implement effective services to improve patient outcomes and to support VA clinical practice guidelines and performance measures; and
- Set the direction for future research to address gaps in clinical knowledge.

The program comprises three ESP Centers across the US and a Coordinating Center located in Portland, Oregon. Center Directors are VA clinicians and recognized leaders in the field of evidence synthesis with close ties to the AHRQ Evidence-based Practice Center Program. The Coordinating Center was created to manage program operations, ensure methodological consistency and quality of products, interface with stakeholders, and address urgent evidence needs. To ensure responsiveness to the needs of decision-makers, the program is governed by a Steering Committee composed of health system leadership and researchers. The program solicits nominations for review topics several times a year via the program website.

This topic was developed in response to a nomination by Joe Francis MD, Chief Improvement and Analytics Officer for the Office of the Under Secretary for Health for the purpose of informing national VA planning efforts to support Veterans after hospital discharge for COVID-19. The scope was further developed with input from Operational Partners (below), the ESP Coordinating Center, the review team, and the technical expert panel (TEP). The ESP consulted several technical and content experts in designing the research questions and review methodology. In seeking broad expertise and perspectives, divergent and conflicting opinions are common and perceived as healthy scientific discourse that results in a thoughtful, relevant systematic review. Ultimately, however, research questions, design, methodologic approaches, and/or conclusions of the review may not necessarily represent the views of individual technical and content experts.

ACKNOWLEDGMENTS

Operational Partners

Operational partners are system-level stakeholders who help ensure relevance of the review topic to the VA, contribute to the development of and approve final project scope and timeframe for completion, provide feedback on the draft report, and provide consultation on strategies for dissemination of the report to the field and relevant groups.

Joe Francis, MD

Chief Improvement and Analytics Officer Office of the Under Secretary for Health

David Chandler, PhD Deputy Chief Consultant Office of Rehabilitation and Prosthetic Services

Joel Scholten, MD *National Director, Physical Medicine and Rehabilitation* Office of Rehabilitation and Prosthetic Services

W. Claibe Yarbrough, MD, MS National Program Director Office of Specialty Care Services – Pulmonary, Critical Care, and Sleep Medicine

Chad Kessler, MD National Program Director Office of Specialty Care Services – Emergency Medicine

Scotte Hartronft, MD, MBA, CPE, FACP, FACHE *Executive Director* Office of Geriatrics and Extended Care Operations

Lisa Minor, RN, MSSL *Director, Facility Based Programs* Office of Geriatrics and Extended Care Operations

Melver Anderson, MD National Program Director Office of Specialty Care Services – Hospital Medicine

Thomas Mattras, MD *Director* Office of Primary Care Operations

Katherine Laurenzano, MD *Medical Director for Primary Care Monitoring and Oversight* Office of Primary Care Services

Peer Reviewers

The Coordinating Center sought input from external peer reviewers to review the draft report and provide feedback on the objectives, scope, methods used, perception of bias, and omitted evidence (see Appendix D for disposition of comments). Peer reviewers must disclose any relevant financial or non-financial conflicts of interest. Because of their unique clinical or content expertise, individuals with potential conflicts may be retained. The Coordinating Center works to balance, manage, or mitigate any potential nonfinancial conflicts of interest identified.

₩ 4

TABLE OF CONTENTS

Abstract	1
Background	2
Key Question	
Methods	
Search Strategy	
Inclusion/Exclusion Criteria	3
Screening Process	4
Data Collection	4
Risk of Bias Assessment	5
Synthesis	5
Living Review	6
Peer Review	6
Results	7
Key Question: Among adults hospitalized with COVID-19 and discharged, what is the	
prevalence of short-term (< 3 months) and long-term (\geq 3 months) health care use?	9
Key Points	
Study Characteristics	10
Discharge Disposition Status	
Hospital Readmission and Emergency Department Utilization	22
Figure 4. Hospital Readmission and ED Utilization Reported Across Studies	
Surveillance	23
Risk of Bias	
Discussion	27
Our Findings in Context with Other Studies and Evolving Literature	29
Clinical and Policy Context	29
Applicability	30
Limitations in Body of Evidence	30
Limitations of Review	31
Knowledge Gaps/Key Unanswered Questions/Next Steps for Research	31
Conclusions	32
References	33
Appendix A. Search Strategies	38
Appendix B. GRADE Terminology	40
Appendix C. Peer Review Disposition	41
Appendix D. Excluded Studies	47

TABLES

Table 1. Eligibility Criteria	. 3
Table 2. Evidence Profile (n = 19)	
Table 3. Study Characteristics	
Table 4. GRADE Evidence Profile: Unselected Populations	28
1	
Table 5. Evidence Gaps and Future Research	

FIGURES

Figure 1. PRISMA Literature Flow Diagram ²⁹	7
Figure 2. Pattern of Discharge Disposition Status for Patients Hospitalized with COVID-19	20
Figure 3. Discharge Disposition Status Reported Across Studies	22
Figure 4. Hospital Readmission and ED Utilization Reported Across Studies	23
Figure 5. Risk of Bias Ratings for Included Studies	25
Figure 6. Risk of Bias Assessment Across Included Studies	26

ABSTRACT

Objectives: SARS-CoV-2 (COVID-19) was declared a pandemic by the World Health Organization in March 2020. At its peak, more than 26 of every 100,000 adult Americans were hospitalized for COVID-19. The objective for this review was to determine short- and longerterm health care utilization following a COVID-19-related hospitalization.

Methods: We followed standard systematic review methodology adapted for living reviews. Living reviews are continually updated, incorporating new evidence as it becomes available. In conjunction with an expert medical librarian, we originally searched MEDLINE, Embase, and the Covid-19 Portfolio server from NIH iCite. For this update, we searched MEDLINE (via Ovid) through February 4, 2021 and conducted surveillance through December 10th, 2021. Eligible studies reported on hospital discharge disposition or post-acute care utilization in adults hospitalized for COVID-19. We abstracted relevant study characteristics and outcomes, assessed risk of bias using existing measures, and used GRADE to assess the certainty of evidence. We synthesized eligible studies narratively.

Results: We identified 19 eligible cohort studies (132,004 patients) conducted in Europe, Asia, and the United States that reported infections incurred early in the pandemic. Surveillance resulted in no significant changes to the outcomes. Based on median values from the included studies, participants were 62 years of age; 30% White, 26% Black, 27% Hispanic, 4% Asian, and 10% other racial/ethnic groups; and stayed 7.8 days in hospital. The pre-hospitalization living situation was reported infrequently. Risk of bias was assessed as low in 12 studies, unclear in 5 studies, and high in 2 studies. Although most patients were discharged home, a substantial proportion were discharged to a skilled nursing facility (median 14.1%; range 8.1% to 19.8%; n=7 studies). For those discharged home (median 80.9%; n=13), home health services were commonly utilized (median 24.2%, n = 3), and were highest in studies that defined these services broadly. A small portion of patients were discharged to hospice (median 3.2%, n=4). Discharge to rehabilitation facilities was reported infrequently, was aggregated with other disposition status, and these composite outcomes varied across studies. After discharge, a median of 4.9% of patients (n=8 studies; range 2.0% to 19.9%) were readmitted to the hospital and a median of 3.6% (n=3; range 3.2% to 7.4%) had an emergency department visit. A VA study using national data reported the highest rate of readmission (19.9%), although this study collected readmission rates for longer than most other studies. Respiratory distress, thrombotic episodes, and COVID-19 were the most common reasons for readmission. Other outcomes were reported infrequently. Study heterogeneity precluded meta-analysis, and the certainty of evidence was moderate.

Conclusions: A substantial proportion of adults with COVID-19 post-hospitalization required care in a skilled nursing or utilized home health services post-discharge. However, short-term readmission rates were modest, and we were unable to assess patients' pre-hospitalization living situation (home, nursing home, *etc*). These data suggest that health care systems will need post-acute care services, including home health services and rehabilitation capacity to support patients' needs following discharge. These conclusions are tempered by moderate certainty of evidence, changes in the dominant COVID-19 variants, and evolving treatment approaches.

BACKGROUND

SARS-CoV-2 (COVID-19) was declared a pandemic by the World Health Organization in March 2020.¹ Early research efforts focused on identifying the virus's clinical manifestations and optimizing treatment approaches to reduce the mortality rate.² These efforts made substantial advances that improved the survival rate,³ thus increasing the number of survivors who may be suffering from sequelae of COVID-19 illness. COVID-19 has a variety of presentations ranging from asymptomatic infection to severe acute respiratory distress with multiple organ failure, and in some instances, to chronic long-COVID symptoms.^{2,4-6} Severe illness that leads to hospitalization is more common in older patients and those with underlying conditions.⁷ These are also the patients more likely to be higher health care users and to experience functional limitations.^{8,9}

Studies performed early in the pandemic found that a substantial proportion of patients hospitalized with COVID-19 experience persistent symptoms up to 6 months after discharge, including residual weakness, reduced aerobic capacity, pain, joint stiffness, confusion, nausea, and fatigue.¹⁰⁻¹⁴ These symptoms have been correlated with reduced physical function and disability leading to increased health care need in patients with acute respiratory distress syndrome (ARDS), a common symptom of COVID-19.¹⁵⁻¹⁷ Past research has shown that hospitalizations are associated with declines in physical function, increased utilization of post-acute care, falls, and short-term mortality in a variety of patients and diagnoses.¹⁸⁻²⁰

Physical function is the ability to perform activities of daily living (ADLs) and to reside in the community independently.²¹ Patients hospitalized with COVID-19 are at risk for functional impairments due to the symptoms of COVID-19 combined with the decline in function that commonly occurs during and after hospitalization. Early research suggests that COVID-19 causes functional impairments most often linked to dysfunction of the nervous and pulmonary systems.¹¹⁻¹⁴ Those declines in physical function may lead to increased health care utilization resulting from reduced functional independence and inability to perform ADLs.

As of August 2021, prior to the emergence of Omicron, over 35 million Americans have been infected with SARS-CoV-2.²² Given the incomplete uptake of COVID-19 vaccinations, the emergence of SARS-CoV-2 variants, and the potential for vaccinations to wane in effectiveness, a large number of Americans are at risk for long COVID or important functional impairment, particularly following more severe illness requiring hospitalization. Patients with ongoing health care and rehabilitation needs could further stress the US health care system.^{18-20,23-27} Currently there is limited understanding of how COVID-19 influences patients' outcomes after discharge from hospitalization, including the frequency and duration of post-acute services and health care needs related to functional limitations or impairments.

The primary objective of this living review is to determine the prevalence of short-term (< 3 months) and long-term (\geq 3 months) health care utilization in adults discharged after COVID-19 hospitalization. Understanding how COVID-19 hospitalizations influence patients' downstream medical use can assist health systems, including the VA, and rehabilitation departments in preparing to care for these patients. Treatment to reduce functional impairments targeting the symptoms correlated with hospitalization for COVID-19 have the potential to improve patient's quality of life and avoid adverse health outcomes including rehospitalization as observed in other patients after hospitalization with non-COVID-19 diagnoses.^{18-20,27}



KEY QUESTION

The key question (KQ) for this review is:

Among adults hospitalized with COVID-19 and discharged, what is the prevalence of short-term (< 3 months) and long-term (\geq 3 months) health care use?

METHODS

This is the first update to a living review requested by national VA operations leadership that is managing COVID-19 clinical care procedures and policies. We developed a protocol in conjunction with our operations partners using methodology adapted from existing guidance on rapid reviews.²⁸ We registered our protocol with PROSPERO (CRD42020215229). We followed PRISMA 2020 reporting guidelines for systematic reviews.²⁹

SEARCH STRATEGY

We conducted the search of this living review in MEDLINE (via Ovid) and Embase (via Elsevier) databases on September 2, 2020. The MEDLINE (via Ovid) search was updated February 4, 2021 (Appendix A). Search strategies were developed with an expert librarian (SC) and utilized both database-specific subject headings and keywords. We also reviewed posted evidence syntheses on PROSPERO for recent and ongoing reviews related to COVID-19 and the bibliographies of published reviews.³⁰⁻³² To identify emerging literature, we adapted our search strategy for preprint server collections from the NIH iCite COVID-19 Portfolio.³³ Searches were not limited by date or language. We consider this a major update to the original report which was based on a literature search through September 2020. For surveillance we 1) conducted a search for other systematic reviews (December 10, 2021), 2) reviewed the bibliography of reviews and any larger, eligible primary studies into our results and discussion.

INCLUSION/EXCLUSION CRITERIA

Study selection was based on the eligibility criteria listed in Table 1. For this update, we limited studies to those with $n \ge 200$ to prioritize studies with more precise estimates of outcomes. We also excluded studies limited to patients with a specific clinical condition (*eg*, post-transplant) who were hospitalized for COVID-19 because of their narrow focus. We contacted authors for additional information when the study description was insufficient to determine eligibility.

Study Characteristic	Inclusion Criteria	Exclusion Criteria
Population	Adults hospitalized with a diagnosis of COVID-19 (<i>ie</i> , SARs-CoV-2)	 Animal studies Pediatric populations Simulated patients Patients with specific conditions (<i>eg</i>, post-transplant)

Table 1. Eligibility Criteria



Study Characteristic	Inclusion Criteria	Exclusion Criteria		
Exposure	Diagnosis of COVID-19, defined as laboratory confirmed cases, laboratory or clinical diagnosis if $\geq 80\%$ were laboratory confirmed, or ICD-10 codes	 All other illness, including other SARS infections 		
Comparator	None	None		
Outcomes	Prevalence of post-acute care health care services such as skilled nursing facility, inpatient rehabilitation, occupational therapy, physical therapy, primary care, emergency room/urgent care, home health; and durable medical equipment use (<i>eg</i> , walkers) post-acute hospitalization	 Mental health status Mental health care needs 		
Setting	Post-acute hospital setting (<i>eg</i> , skilled nursing facility, home, emergency department, outpatient setting)	None		
Timing	Post-discharge window through longest outcome assessment	Pre-discharge status		
Countries	OECD ^a countries	Non-OECD countries		
Designs ^b	 Cross-sectional studies with n ≥ 200 Retrospective or prospective cohort studies with n ≥ 200 	 Case-control Case reports Case series Guidelines Narrative reviews Systematic or mapping reviews Qualitative studies Other designs not suited to 		

^a Organization for Economic Co-operation and Development (2019) includes Australia, Austria, Belgium, Canada, Chile, Czech Republic, Denmark, Estonia, Finland, France, Germany, Greece, Hungary, Iceland, Ireland, Israel, Italy, Japan, Korea, Latvia, Lithuania, Luxembourg, Mexico, Netherlands, New Zealand, Norway, Poland, Portugal, Slovak Republic, Slovenia, Spain, Sweden, Switzerland, Turkey, United Kingdom, United States. ^b We took a best-evidence approach and prioritized inclusion of comparative prevalence studies.

SCREENING PROCESS

We used DistillerSR (Evidence Partners, Manotick, Ontario, Canada), a web-based software, to screen titles and abstracts for identified citations, then full-text articles for inclusion. Citations were screened by 2 reviewers at both the title-and-abstract and full-text levels. At title and abstract, if either reviewer included the citation, it was passed along to full text. At full text, both reviewers had to agree on inclusion or exclusion. Disagreements were discussed and resolved at full team meetings or by a third reviewer. At all steps of eligibility determination, investigators maintained an open dialogue to clarify eligibility criteria.

DATA COLLECTION

We collected the following study characteristics: author/year, location, clinical setting, study date, number of patients, patient characteristics, the highest level of care received, the occurrence of intubation during hospitalization, duration of hospitalization, medical comorbidities (*eg*,



underlying pulmonary or cardiac disease, obesity, diabetes). We then abstracted outcomes including hospital discharge disposition (*eg*, to home, rehabilitation facility or palliative care), discharge services (*eg*, home oxygen and other durable medical equipment, home health care), and post-discharge medical utilization (*eg*, emergency department visits, hospital readmission). For studies reporting outcomes for all hospitalized patients, we extracted data only for those discharged alive, excluding those who died during hospitalization or who remained hospitalized.

RISK OF BIAS ASSESSMENT

Risk of bias (ROB) assessment was done independently by 2 investigators. Disagreements were resolved by consensus after discussion between the 2 investigators or, when needed, by arbitration of a third investigator.

For this update, we assessed ROB for each study using a modified Joanna Briggs Institute (JBI) checklist for cohort studies. We adopted this checklist because it was a better fit to the identified studies than the ROB instrument (*ie*, Leboeuf-Yde and Lauritsen) used in the original report.^{34,35} The JBI tool consists of 11 items that address exposure and outcome measurement, strategies to address confounding, adequacy of follow-up and the appropriateness of statistical analyses. We adapted this checklist to add an item addressing participant sampling and by adding guidance specific to COVID-19 studies. When assessing the representativeness of the study population, we considered age, sex, comorbidity rates, and indicators of COVID-19 severity (*eg*, proportion requiring ICU care). Considering these criteria, we assigned a summary risk of bias score (low, moderate, or high) to individual studies.

SYNTHESIS

We developed summary tables for data from the primary studies to evaluate the similarity in designs and study populations and to describe the pattern of outcomes reporting. Because we extracted summary data from studies (*eg*, mean age) and did not have access to the primary data, we describe study characteristics for the median study (*eg*, the median average age reported across studies). We include new data on all outcomes except for home oxygen use, where no new data were reported. When studies reported prevalence estimates without 95% confidence intervals (95% CI), we calculated the 95% CI using the Wilson method utilizing the numerator and denominator counts.³⁶ Next, we determined the feasibility of quantitative synthesis (*ie*, meta-analysis) to estimate summary effects. We planned to aggregate outcomes when there were at least 3 studies with the same outcome but concluded that studies were too heterogeneous for meaningful meta-analysis. Studies varied importantly by illness severity (*eg*, oxygen requirement, intensive care unit stay), and patients' comorbid medical conditions. Further, 1 large study³⁷ included data from ~25% of US hospitals and we could not confirm that these data did not overlap with data reported in other studies.

We narratively synthesized studies, reporting medians and the range of values for eligible outcomes. We emphasized evidence from higher-quality studies with more precise estimates of effect and data from VHA hospitals because of their relevance to our stakeholders. A narrative synthesis focuses on documenting and identifying patterns in outcome effects across conditions and interventions. We analyzed potential reasons for inconsistency in treatment effects across studies by evaluating differences in the study population, outcome definitions, and ROB. We computed a certainty of evidence using the Grading of Recommendations Assessment, Development and Evaluation (GRADE) approach.³⁸ A summary rating of high, moderate, low, or very low certainty of evidence was assigned after discussion by 2 investigators. Although the GRADE process typically assigns an initial rating of low certainty of evidence to estimates from observational designs, GRADE allows for, and we used, an initial rating of moderate certainty because observational designs are the best match to our study questions. Key GRADE terminology is defined in Appendix B.

LIVING REVIEW

This is the first report update from this living review. We plan to update our review approximately every 3 months through August 2022, or until our conclusions are supported by moderate certainty of evidence and we do not expect new evidence to substantially change our conclusions. Our data synthesis plan may change if future evidence allows. Surveillance was conducted by searching for other relevant systematic reviews or large studies that fit our criteria. Surveillance findings are indicated in the results.

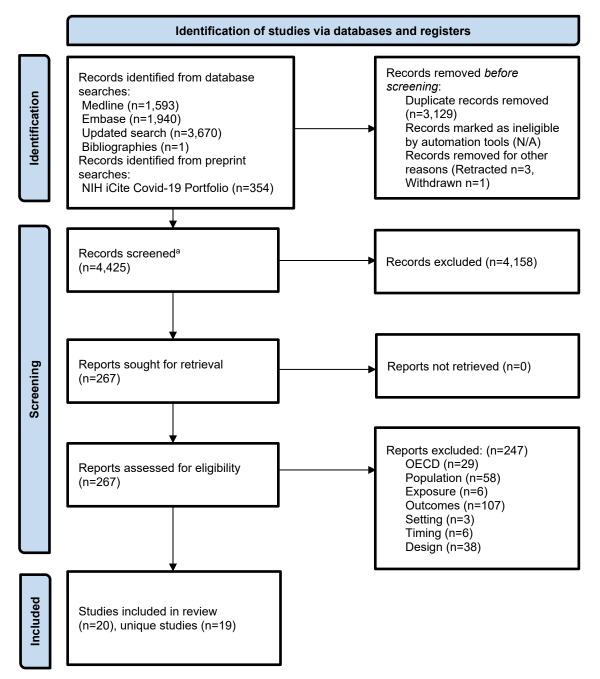
PEER REVIEW

A draft version of this report was reviewed by technical experts and clinical leadership. A transcript of their comments and our responses is in Appendix C.

RESULTS

We identified 4,425 articles through searches of MEDLINE (via Ovid), Embase, and the NIH iCite COVID-19 Portfolio server (Figure 1). After applying inclusion and exclusion criteria to titles and abstracts, 267 articles remained for full-text review. Of these, 19 unique studies were retained for data abstraction and 247 were excluded (Appendix D). All studies were cohort studies conducted in the United States, Europe, or Asia; 18 were retrospective, and 1 was a prospective cohort study. One study was conducted in the VA.

Figure 1. PRISMA Literature Flow Diagram²⁹



^a Search results from Medline (1,531), Embase (581), updated Medline search (1,967), manually identified (1), and preprints (345) were combined.



The 19 eligible studies (Table 2) reported on cohorts hospitalized early in the COVID-19 pandemic. Enrolled patients were generally older adults (median age 62; range 55 to 70) and most frequently male (median 44% female; range 5% to 78%). Comorbidities associated with poor outcomes when reported to occur are as follows: hypertension 41%, obesity 36%, and diabetes mellitus 27%. The proportion receiving intensive care varied from 7% to 54.8%, and 1 additional study was limited to patients who were tracheally intubated³⁹ suggesting important differences in illness severity across studies. Discharge disposition and hospital readmission were the most commonly reported outcomes.

None of the identified studies measured longer-term health care utilization (*ie*, \ge 3 months) after discharge. Nine studies reported on over 1,000 patients, and 1 low ROB study conducted by the CDC³⁷ reported on >100,000 patients, yielding precise estimates for reported outcomes. One study reported readmission rates from the Department of Veterans Affairs Health Care System.⁴⁰

Study Characteristic	Results		
Study designs ^a			
Prospective cohort	1 study		
Retrospective cohort	18 studies		
Countries	USA: 14 studies		
	Europe: 3 studies		
	Asia: 2 studies		
Patients enrolled, total	132,004		
Median (range)	1062 (200, 106543)		
Enrollment timing			
• By May 31, 2020	16 studies		
• By July 20, 2020	3 studies		
Major eligibility criteria			
Hospitalization ^b	17 studies		
Survived to discharge	1 study		
• IMV	1 study		
Patient characteristics ^c			
 Mean age (median study, range) 	62 (56, 70) (16 studies)		
• Female % (median study, range)	44.1% (4.9%, 78.2%)		
• Race % (n=14) (median study, range)	White: 30% (11%, 54%)		
	Black: 26% (7%, 87%)		
	Hispanic: 27% (4%, 68%)		
	Asian: 4% (1%, 13%)		
	Other: 10% (3%, 31%)		
ICU stay % (median study, range)	21.6% (7%, 100%) (16 studies)		
• Length of stay (median study days, range)	7.8 (5, 17) (16 studies)		
Common comorbidities (median, range)			

Table 2. Evidence Profile (n = 19)



Study Characteristic	Results			
o Hypertension	41.3% (4%, 76.7%) (15 studies)			
 Obesity 	35.8% (1%, 93%) (11 studies)			
 Diabetes mellitus 	26.5% (2%, 43.9%) (16 studies)			
 Immunocompromised 	2.9% (0.6%, 13%) (6 studies)			
 Chronic kidney disease 	9.9% (0.6%, 29.5%) (12 studies)			
Follow-up duration for hospital readmission (days) ^d	Median 30 (range 14 to 62) (7 studies)			
Outcomes reported				
Discharge disposition: Home	14 studies			
 Discharge disposition: SNF 	8 studies			
Discharge disposition: Hospice	4 study			
Readmission	8 studies			
ED visit	3 studies			
Home health	3 studies			
Mobility aids	1 study			
Other	12 studies			
Risk of bias	12 studies low			
	5 studies unclear			
	2 studies high			

^a!ncludes studies classified as "observational".

^bOne study⁴¹ included ambulatory (5.7%) or hospitalized (94.3%) patients.

^cStudies report medians/means for the study participants; thus, we report the median (IQR) of these average values. ^dEight studies report hospital readmission but only 7 reported the follow-up duration.

Abbreviations. ED = emergency department; IMV=invasive mechanical ventilation; ICU = Intensive care unit; SNF = Skilled Nursing Facility

KEY QUESTION: Among adults hospitalized with COVID-19 and discharged, what is the prevalence of short-term (< 3 months) and long-term (≥ 3 months) health care use?

Key Points

- Nineteen cohort studies, conducted early in the pandemic, reported on 132,004 patients discharged after hospitalization for COVID-19.
- Most patients were discharged home, but a substantial proportion of patients were discharged to either a skilled nursing facility (median 14.1%; range 8.1% to 19.8%) or rehabilitation facility. Discharge to rehabilitation facilities was reported in aggregate with other disposition statuses, and thus rates for rehabilitation facilities alone are not available.
- Home health care services were used commonly after discharge (median 24.2%; range 11.5% to 24.7%), but the services varied importantly across studies and were highest in studies that defined these services broadly. After discharge, 4.9% (range 2.0% to 19.9%) of patients were readmitted to the hospital during a median of 30-day (range 14 to 62) follow-up. A VA study using a national database reported a high 60-day readmission rate (19.9%).



• After discharge, 3.6% (range 3.2% to 7.4%) of patients had an emergency department visit.

Study Characteristics

To contextualize the reported outcomes and understand their applicability to current cohorts, we examined studies for detailed descriptions of illness severity and treatment regimens in addition to patient demographics, comorbidities, and level of care. These data were inconsistently reported. The median proportion of patients intubated was 13.0% (range 5.1% to 100%), but extracorporeal membrane oxygenation use, supplemental oxygen use, and efficacious drug treatments such as remdesivir, convalescent plasma, and monoclonal antibodies were reported infrequently. Six studies reported use of systemic steroids, ranging from 8.8% to 78.1%. Detailed study characteristics are reported in Table 3.

Table 3. Study Characteristics

Study Data Source Country	Cohort Study N Enrollment Dates	Eligibility Criteria	Demographics	Comorbidities (%)	Level of care: ICU % Intubated %	Outcomes (Timing)	Risk of Bias Funding Conflicts
Atalla, 2021 ⁴² EHR: 1	Retrospective cohort N=339; 279	Hospitalized PCR Positive	Median Age: 61 (IQR 49 to 74) Women: 43.7%	CKD: 10.6% DM2: 33.3% BMI>30: 39.8%	ICU: 33% Intubated: 18.9%	-Hospital readmission to same hospital	Low risk of bias Funding: None
hospital	Dates:	COVID-19	Race: White: 42.8%	HTN: 45.4% Immunocompromised:		(30 days after	reported
USA	3/1/2020- 4/19/2020		Black: 16.2% Hispanic: 37.2% Asian: 1.2% Other: 2.7% Admitted from SNF: NR	NR		discharge)	Conflicts: None reported
Bahl, 2020 ⁴³	Retrospective cohort	Hospitalized	Median Age: 59 (IQR 45 to 70)	CKD: 3.7% DM2: 26.7%	ICU: 14.4% Intubated:	-Skilled nursing facility	Low risk of bias
EHR: 8 hospitals in regional	N=1,461; 1,134 Dates:	PCR Positive COVID-19	Women: 48% Race: White: 27.1%	BMI>30: 59.7% HTN: 48.6% Immunocompromised:	7.9%	-Discharged home	Funding: None reported
system USA	3/1/2020- 3/31/2020		Black: 65.2% Hispanic: NR Asian: 1.4%	0.6%		-Hospice	Conflicts: None reported
			Other: 6.3% Admitted from SNF: NR			(At discharge)	
Donnelly, 2021 ⁴⁰	Retrospective cohort	Hospitalized	Median Age: 70 (IQR 62 to 76)	CKD: NR DM2: NR	ICU: 22.3% Intubated:	-Hospital readmission to	Low risk of bias
VA Corporate	N=1,775; 1,775	Diagnosed during	Women: 4.9% Race:	BMI>30: NR HTN: NR	5.1%	VA hospitals	Funding: VA HSR&D
Data Warehouse: 132 VA hospitals	Dates: Admitted 3/1/20- 6/1/2020	hospitalization or -14 to +7 days following hospitalization	White: 43.8% Black: 50.2% Hispanic: NR Asian: NR	Immunocompromised: NR		(60 days after discharge)	Conflicts: None appear pertinent

Study Data Source Country	Cohort Study N Enrollment Dates	Eligibility Criteria	Demographics	Comorbidities (%)	Level of care: ICU % Intubated %	Outcomes (Timing)	Risk of Bias Funding Conflicts
USA			Other: 6.0% Admitted from SNF: NR				
Fernandes, 2021 ⁴⁴ Discharge summaries (unstructured free text): 2 hospitals USA	Retrospective cohort N=1,737; 1,494 Dates: 3/10/2020- 6/30/2020	Hospitalized Positive COVID- 19 test	Median Age: 62 (18.2 SD) Women: 45.4% Race: White: 44.6% Black: 16.4% Hispanic: 4.0% Asian: 3.9% Other: 31.0% Admitted from SNF: NR	CKD: NR DM2: NR BMI>30: NR HTN: NR Immunocompromised: NR	ICU: NR Intubated: NR	 -Inpatient rehabilitation -Skilled nursing facility -Discharged home (At discharge) 	Low risk of bias Funding: Glenn foundation for Medical Research and American Federation for Aging Research; American Academy for Sleep Medicine, Football Players Health Study, Department of Defense through subcontract
Frontera, 2021 ⁴⁵ Prospectively collected data using case report forms, EHR review,	Retrospective cohort N=4,491; 3,489 Dates: 3/10/2020- 5/20/2020	NA PCR Positive COVID-19	Mean Age: 64 (Not calculable) Women: 41.9% Race: White: 47.1% Black: 15.7% Hispanic: NR Asian: 7%	CKD: 11.1% DM2: 26.2% BMI>30: NR HTN: 38.1% Immunocompromised: NR	ICU: 21.8% Intubated: 22%	-Acute inpatient rehab or subacute rehab -Skilled nursing facility	High risk of bias Funding: NIH grants and University of Pittsburgh CTSI award

COVID-19 Post-hospitalization Health Care Utilization

Evidence Synthesis Program

Study Data Source Country	Cohort Study N Enrollment Dates	Eligibility Criteria	Demographics	Comorbidities (%)	Level of care: ICU % Intubated %	Outcomes (Timing)	Risk of Bias Funding Conflicts
ICD10 codes: 4 hospitals			Other: 30.2% Admitted from SNF: NR			-Discharged home	Conflicts: None reported
USA						-Long-term acute care hospital	
						(At discharge)	
Fumagalli, 2020 ⁴⁶	Retrospective cohort N=516, 314	Hospitalized PCR Positive	Mean Age: 64 (12 SD) Women: 34.3% Race: NR	CKD: NR DM2: 27.8% BMI>30: NR	ICU: NR Intubated: 10.9%	-Skilled nursing facility	Unclear risk of bias
Electronic chart: 2 hospitals	Dates: 2/22/2020-	COVID-19	Admitted from SNF: NR	HTN: 29.6% Immunocompromised: NR		-Discharged home	Funding: None reported
Italy	4/10/2020					(At discharge)	Conflicts: None reported
Hyman, 2020 ³⁹	Retrospective cohort	NR	Median Age: 65 (IQR 56 to 72)	CKD: 9.2% DM2: 23.7%	ICU: 100.0% Intubated:	Skilled nursing facility	Low risk of bias
	N=755; 234	PCR Positive	Women: 36%	BMI>30: 49.5%	100.0%		Funding:
EHR: 5 hospitals	Dates: 1/30/2020-	COVID-19	Race: White: 19.7% Black: 23.6%	HTN: 33.1% Immunocompromised:		-Discharged home	Institute for Critical Care Medicine, Icahn
USA	4/30/2020		Hispanic: 29.8% Asian: 5%	NR		-Discharged to other/unknown	SOM Mt Sinai, NY
			Other: 21.9% Admitted from SNF: NR			(At discharge)	Conflicts: None reported
Jeon, 2020 ⁴¹	Retrospective cohort	Hospitalized (94.3%) or ambulatory	Categorical Age: 0-19: 431	CKD: 0.6% DM2: 8%	ICU: NR Intubated:	-Hospital readmission to	Unclear risk of bias
Claims data: All hospitals	N=7,590; 7,157	5.7%	20-39: 2629 40-64: 3165 >=65: 1365	BMI>30: NR HTN: 12.7%	NR	any hospital (Timepoint NR)	Funding:



COVID-19 Post-hospitalization Health Care Utilization

Evidence Synthesis Program

Study Data Source Country	Cohort Study N Enrollment Dates	N Eligibility Ilment Criteria Demographics Comorbidities (%) ICU % Intubated 9					Risk of Bias Funding Conflicts
Korea	Dates: before 5/15/2020	Laboratory confirmed COVID-19 from the Korea CDC	Women: 59.2%% Race: NR Admitted from SNF: NR	Immunocompromised: NR			A grant from Kyung Hee University and a grant from the Korean Health Technology R&D Project through the Korean Health Industry Development Institute (KHIDI), funded by the Ministry of Health and Welfare, Republic of Korea
							reported
Johnson, 2020 ⁴⁷	Retrospective cohort	Hospitalized	Mean Age: 69.6 (14.1 SD)	CKD: NR DM2: NR	ICU: 54.8% Intubated:	-Discharged home	High risk of bias
Cleveland Clinic	N=312; 290 Dates:	Positive COVID 19 test	Women: 45.8% Race: White: 45.8%	BMI>30: NR HTN: NR Immunocompromised:	NR	-Hospice	Funding: None reported
research data registry: Any of 11 hospitals in	Discharged by 6/10/2020		Black: 41% Hispanic: NR Asian: NR	NR		-Skilled nursing facility or rehab	Conflicts: None reported
health care system			Other: 5.1% Admitted from SNF: NR			(At discharge)	
USA							

Study Data Source Country	Cohort Study N Enrollment Dates	Eligibility Criteria	Demographics	Comorbidities (%)	Level of care: ICU % Intubated %	Outcomes (Timing)	Risk of Bias Funding Conflicts
Lavery, 2020 ³⁷ Premier Healthcare Database (EHR and administrative data): 865 medical facilities USA	Retrospective cohort N=126,137; 106,543 Dates: 3/2020- 7/2020	Hospitalized ICD10 U07.1 (COVID-19- Virus identified) or B97.29	Categorical Age: age<18: 0.9% 18-49: 24.7% 50-64: 28.1% 65-74: 20.2% >=75: 26% Women: 47.9% Race: White: 39% Black: 23.2% Hispanic: 21.3% Asian: 2.9% Other: 10.3% Admitted from SNF: 4.7%	CKD: 21.0% DM2: 27% BMI>30: 27% HTN: NR Immunocompromised: NR	ICU: 15% Intubated: 13%	-Skilled nursing facility -Discharged home -Home health -Hospice -Hospital readmission to same hospital (60 days after discharge)	Low risk of bias Funding: CDC Conflicts: None reported
Loerinc, 2021 ⁴⁸ EHR: 1 hospital USA	Retrospective cohort N=310; 310 Dates: 3/26/2020- 4/21/2020	Hospitalized PCR Positive COVID-19	Median Age: 58 (Range 23 to 99) Women: 51.0% Race: White: 18.4% Black: 69.0% Hispanic: 3.9% Asian: NR Other: 8.7% Admitted from SNF: NR	CKD: 18.7% DM2: 18.7% BMI>30: 44.5% HTN: 64.5% Immunocompromised: 3.8%	ICU: 21.6% Intubated: 13.5%	-Skilled nursing facility -Discharged home -Home health -ED visit -Hospital readmission to same hospital (30 days after discharge)	Low risk of bias Funding: None reported Conflicts: None reported

Study Data Source Country	Cohort Study N Enrollment Dates	Eligibility Criteria	Demographics	Comorbidities (%)	Level of care: ICU % Intubated %	Outcomes (Timing)	Risk of Bias Funding Conflicts
Matsunaga, 2020 ⁴⁹	Observational N=2,638; 2,000	Hospitalized Positive COVID-	Median Age: 56 (IQR 46 to 71) Women: 41.1%	CKD: NR DM2: 16.7% BMI>30: 5.5%	ICU: 10.7% Intubated: 8.4%	-Discharged home	Unclear risk of bias
Nationwide inpatient registry:277 health care facilities	Dates: 3/2/2020- 7/7/2020	19 test	Race: NR Admitted from SNF: NR	HTN: 15.0% Immunocompromised: 3.7%		-Long-term care facility	Funding: Health and Labor Sciences Research Grant
Japan							Conflicts: Reported but not relevant
Parra, 2020 ^{50,51}	Retrospective cohort	Hospitalized	Median Age: 64 (IQR 54 to 75) Women: 36%	CKD: NR DM2: 2%	ICU: 7% Intubated:	-Readmission to same hospital	Unclear risk of bias
EHR: 1 hospital	N=1368; 1368 discharged	Laboratory confirmed COVID-19	Race: NR Admitted from SNF: NR	BMI>30: 1% HTN: 4% Immunocompromised: 2%	NR	(3 weeks after discharge)	Funding: None reported
Spain	Dates: 2/26/2020- 4/20/2020						Conflicts: One author reported advisory for Gilead and educational activity for MSD, outside the submitted work
Roberts, 2020 ⁵¹	Retrospective cross-sectional	Hospitalized	Median Age: 61.9 (NR)	CKD: NR DM2: 33.5%	ICU: 27.4% Intubated:	-Discharged home	Low risk of bias
EHR and data registry: 2	N=230; 230	Positive test via ICD10 COVID	Women: 78.2% Race: White: 16.1%	BMI>30: 19.6% HTN: 46.5% Immunocompromised:	48.3%	-Skilled nursing facility or rehab	Funding: None reported
hospitals within health care system	Dates: 1/1/2020- 4/30/2020		Black: 16.1% Hispanic: 67.8% Asian: NR	NR		(At discharge)	Conflicts: None reported

Study Data Source Country	Cohort Study N Enrollment Dates	Eligibility Criteria	Demographics	Comorbidities (%)	Level of care: ICU % Intubated %	Outcomes (Timing)	Risk of Bias Funding Conflicts
USA			Other: NR Admitted from SNF: 19.5%				
Rodriguez- Nava 2021 ⁵²	Retrospective cohort	Hospitalized	Median Age: 66.5 (IQR 56 to 75)	CKD: 6.1% DM2: 43.9%	ICU: 23.6% Intubated:	-Discharged home	Low risk of bias
Data source not described:	N=313; 200 Dates:	PCR Positive COVID-19	Women: 44.8% Race: White: 32.5%	BMI>30: 35.8% HTN: 67.5%	15.1%	-Hospice	Funding: None reported
1 hospital	3/1/2020- 5/25/2020		Black: 33% Hispanic: 16%	Immunocompromised: 1.9%		-Long-term acute care center	Conflicts: None reported
USA			Asian: 8.5% Other: 9.9% Admitted from SNF:			(At discharge)	
Shah, 2020 ⁵³	Retrospective cohort	Hospitalized	Median Age: 60 (IQR 50 to 70)	CKD: 13.50% DM2: 39.3%	ICU: 12.1% Intubated:	-Discharged home	Low risk of bias
EHR: 3 hospitals in community health system	N=522; 430 discharged	PCR Positive COVID-19	Women: 61% Race: White: 10.7% Black: 87.2%	BMI>30: 93% HTN: 76.7% Immunocompromised: 13%	7.4%	-Discharged SNF (At discharge)	Funding: None reported Conflicts: None
USA	Dates: 3/2/2020- 5/6/2020		Other: NR Admitted from SNF: NR	1370			reported
Somani, 2020 ⁵⁴	Retrospective cohort	Hospitalized	Median Age: 65.9 (IQR 55 to 77)	CKD: 5% DM2: 15%	ICU: 18.5% Intubated:	-Readmission to any of 5 hospitals	Unclear risk of bias
EHR: 5 hospitals	N=2864; 2864 discharged	PCR Positive COVID-19	Women: 42% Race: White: 23.8% Black: 28.4%	BMI>30: NR HTN: 23% Immunocompromised: NR	10.3%	-ED visit (14 days after discharge)	Funding: NIH Conflicts: Yes
USA	Dates: 2/27/2020- 4/12/2020		Hispanic: 27.3% Asian: 4.0% Other: 13.6%			.,	(Renalytix Al and Pensieve Health; Consulting fees

Study Data Source Country	Cohort Study N Enrollment Dates	Eligibility Criteria	Demographics	Comorbidities (%)	Level of care: ICU % Intubated %	Outcomes (Timing)	Risk of Bias Funding Conflicts	
			Admitted from SNF: NR				from AstraZeneca, Reata, GLG Conulting, BioVie, Goldfinch bio; Monogram Orthopedics)	
Vilches- Moraga,	Observational N=831; 831	Hospitalized	Age < 65 y.o.: 37.9% Women: 44.4%	CKD: 29.5% DM2: 24.7%	ICU: NR Intubated:	-Skilled nursing facility	Low risk of bias	
2020 ⁵⁵ Data source	Dates: 2/27/2020-	Positive COVID- 19 test or clinical	Race: NR Admitted from SNF: 7.8%	BMI>30: NR HTN: 47.9% Immunocompromised:	NR	- Discharged home	Funding: None reported	
not reported: Network of 12 UK and 1	6/10/2020	diagnosis based on signs, symptoms and		NR		-Home health	Conflicts: None reported	
Italian site Italy and UK		supporting radiology (per author 5.5% of				-Intermediate care		
		participants)				-Residential care		
						-Sheltered care		
						(At discharge)		
Yeo, 2021 ⁵⁶	Retrospective cohort	Hospitalized	Mean Age: 56.5 (16.6 SD)	CKD: 6.3% DM2: 25.8%	ICU: NR Intubated:	-Discharged home	Low risk of bias	
EHR: 1 hospital	N=1,062; 1,062 Dates:	PCR Positive COVID-19	Women: 40.5% Race: White: 18.4%	BMI>30: 34.4% HTN: 41.3%	NR	-Skilled nursing facility or rehab	Funding: None reported	
USA	3/13/2020- 4/9/2020		Black: 7.3% Hispanic: 46% Asian: 13.2%	Immunocompromised: NR		-ED visit (Median 62 days (IQR 55, 68)	Conflicts: None reported	

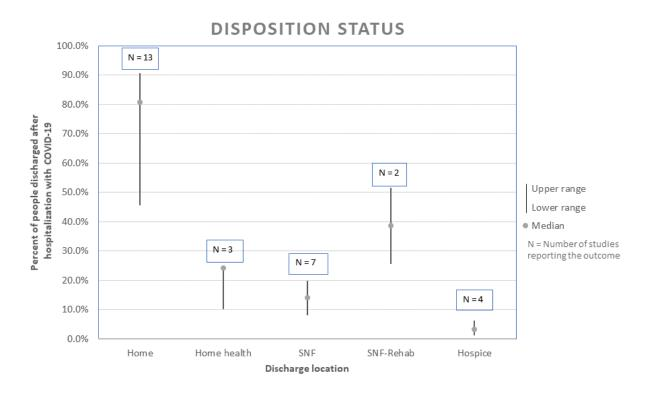
Study Data Source Country	Cohort Study N Enrollment Dates	Eligibility Criteria	Demographics	Comorbidities (%)	Level of care: ICU % Intubated %	Outcomes (Timing)	Risk of Bias Funding Conflicts
			Other: 15.1% Admitted from SNF: NR			-Hospital readmission to same hospital (Median 62 days (IQR 55, 68)	

^a Comorbidity reported for entire sample, not only those with a known discharge status.

Abbreviations: BMI=body mass index; CKD=chronic kidney disease; D/C=discharged; DM2=diabetes mellitus type 2; ED=emergency department; EHR=electronic health record; HTN=hypertension; ICU=intensive care unit; IQR=interquartile range; NHLBI=National Heart, Lung, and Blood Institute; NIH=National Institutes of Health; NR=not reported; ROB=risk of bias; SNF=skilled nursing facility; y.o.=years old

Discharge Disposition Status

Figure 2 shows the overall discharge disposition pattern. Almost all studies reported discharge to home, with fewer studies reporting other dispositions. Discharge to palliative care was not reported by any study, but discharge to hospice was reported in 4 studies. The only study conducted in the VHA did not report disposition status.





The most common disposition was discharge home; 13 studies reported this outcome.^{37,43-49,51-} ^{53,55,56} The percentage of patients discharged home differed substantially from 45.5% to 90.6% (median = 80.9%) (Figure 3). We examined studies with exceptionally high or low discharge to home rates to explore study design features (eg, eligibility criteria) or patient characteristics that could be associated with this outcome. Some variability was explained by differences in outcome definition. For example, the largest study³⁷ reported discharge to home separately from discharge to home with home health services while other studies included those discharged with home health services in the discharge to home status. Studies that had low discharge to home rates^{47,55} had the longest length of stay or restricted those eligible to older adults or those with frailty. Three studies reported post-hospitalization home health services.^{37,48,55} The percentage of patients discharged with these services ranged from 11.5% to 24.7% (median 24.2%). A multicenter European study reported the highest use of home health services (24.7%); over onehalf of the patients had mild frailty prior to admission as assessed by the Clinical Frailty Scale.⁵⁵ We included discharge to "intermediate care" in this study,⁵⁵ as their definition of services received was consistent with home health care. The rate of home health use in Loerinc et al included any home service: physical therapy/occupational therapy (13.5%), nursing care (5.2%), and/or home oxygen (13.2%), with some patients receiving more than 1 service (totals

>24.2%).⁴⁸ Other studies reporting this outcome did not explicitly include home oxygen or durable medical equipment use.

Seven studies reported the number of patients discharged to a skilled nursing facility,^{37,43-46,48,55} with the percentage ranging from 8.1% to 19.8% (median 14.1%). We included "nursing care" reported by Vilches-Moraga,⁵⁵ as their definition of services received was consistent with the level of care received at a skilled nursing facility. Two studies reported the composite category of patients discharged to a skilled nursing or rehabilitation facility (SNF-rehab).^{47,56} The number of patients utilizing SNF-rehab after discharge was substantial, ranging from 25.5% to 51.7% (median 38.6%). Several other studies reported on discharge dispositions similar to skilled nursing facilities or rehab but were treated separately due to their definition or grouping of the outcome. Roberts⁵¹ reported discharges to "SNF, another acute care institution, inpatient rehab, long-term care hospital," and Matsunaga⁴⁹ reported discharges to "long-term care facility".

Four studies reported rates of discharge to hospice care. The percentages of patients receiving this care were relatively low ranging from 1.2% to 6.2% (median 3.2%).^{37,43,47,52}

One study³⁹ that included only high severity patients—those requiring endotracheal intubation was analyzed separately. Hyman³⁹ reported the second lowest rate of patients discharged home (51.7%), comparable to the study limited to patients evaluated by a physical therapist and who had a high hospital length of stay.⁴⁷ Other disposition status for this high severity study were: discharge to a skilled nursing facilities (47.2%), or other/unknown (5.6%).

Percent [95% CI] 84.3% [82.1, 86.3] 70.4% [68.1, 72.7] 80.9% [79.6, 82.2] 86.9% [82.8, 90.2] 45.5% [39.9, 51.3] 72.0% [71.7, 72.3] 90.6% [86.9, 93.4] 88.1% [86.6, 89.4] 71.7% [65.6, 77.2] 90.0% [82.2, 93.4] 87.0% [83.5, 89.8] 54.5% [51.0, 57.9] 74.5% [71.8, 77.0]

Figure 3. Discharge Disposition Status Reported Across Studies

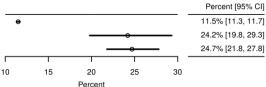
Discharged Home^a

Author, Year	Outcome	Country	ICU	ROB	Events	N							
Bahl, 2020	Home	USA	14.4%	Low	956	1134						-	
Fernandes, 2021	Home	USA	NR	Low	1052	1494				-	-		
Fronterra, 2021	Home	USA	21.8%	High	2749	3397						•	
Fumagalli, 2020	Home	Italy	NR	Unclear	273	314							
Johnson, 2020	Home	USA	54.8%	High	132	290			-				
Lavery, 2020	Home	USA	15.0%	Low	76698	106543					θ		
Loerinc, 2021	Home	USA	21.6%	Low	281	310							•
Matsunaga, 2020	Home	Japan	10.7%	Unclear	1762	2000						-	
Roberts, 2020	Home	USA	27.4%	Low	165	230				_			
Rodriguez-Nava, 2021	Home	USA	23.6%	Low	189	210							•
Shah, 2020	Home	USA	12.1%	Low	374	430							
Vilches-Moraga, 2020	Home	UK, Italy	NR	Low	433	795							
Yeo, 2021	Home	USA	NR	Low	791	1062							
									1		1	1	
							35	45	55	65	75	85	

5 55 65 Percent

Discharged with Home Health^b

Author, Year	Outcome	Country	ICU	ROB	Events	N	
Lavery, 2020	Home Health	USA	15.0%	Low	12223	106543	•
Loerinc, 2021	Home Health	USA	21.6%	Low	75	310	
Vilches-Moraga, 2020	Home Health	UK, Italy	NR	Low	196	795	



95

Discharged to Skilled Nursing Facility

Author, Year	Outcome	Country	ICU	ROB	Events	Ν						Percent [95% CI]
Bahl, 2020	SNF	USA	14.4%	Low	164	1134	_					14.5% [12.5, 16.6]
Fernandes, 2021	SNF	USA	NR	Low	296	1494						19.8% [17.9, 21.9]
Fronterra, 2021	SNF	USA	21.8%	High	479	3397						14.1% [13.0, 15.3]
Fumagalli, 2020	SNF	Italy	NR	Unclear	41	314						13.1% [9.8, 17.2]
Lavery, 2020	SNF	USA	15.0%	Low	16339	106543			•			15.3% [15.1, 15.6]
Loerinc, 2021	SNF	USA	21.6%	Low	25	310	_					8.1% [5.5, 11.6]
Vilches-Moraga, 2020	SNF	UK, Italy	NR	Low	74	795						9.3% [7.5, 11.5]
								1	1	1		
							5	10	15	20	25	

0 15 Percent

Discharged to Hospice

Author, Year	Outcome	Country	ICU	ROB	Events	Ν		Percent [95% CI]
Bahl, 2020	Hospice	USA	14.4%	Low	14	1134		1.2% [0.7, 2.1]
Johnson, 2020	Hospice	USA	54.8%	High	8	290		2.8% [1.4, 5.3]
Lavery, 2020	Hospice	USA	15.0%	Low	3807	106543	÷	3.6% [3.5, 3.7]
Rodriguez-Nava, 2021	Hospice	USA	23.6%	Low	13	210		6.2% [3.7, 10.3]
								1
							0 5	0
							Percent	

^a Discharged home plot shows combined discharge and discharge to home health data for Lavery et al.³⁷ ^b Discharged to home health plot shows combined home health and discharged to intermediate care for Vilches-Moraga et al.⁵⁵

Hospital Readmission and Emergency Department Utilization

Eight studies,^{37,40-42,48,50,54,56} including 1 from the VHA,⁴⁰ reported the proportion of patients who were readmitted to the hospital after an index COVID-19 hospitalization. The percentage of patients readmitted to the hospital ranged from 2.0% to 19.9% (median 4.9%; Figure 4). Readmission outcomes were assessed from 14 to 60 days; 1 study⁵⁶ followed patients longer



(median 62 days, IQR 55 to 68). The highest readmission rate (19.9%) was reported in a VA study using 60-day outcome data from 132 VA hospitals. The most common readmission diagnosis in Veterans in this cohort were COVID-19 (30.2%), sepsis (8.5%), pneumonia (3.1%), heart failure (3.1%). The COVID-19 survivors had lower readmission rates than matched Veteran survivors of pneumonia (26.1% vs 31.7%, p = 0.006) and heart failure (13.9% vs 8.8%; p < 0.001). Four other studies reported reasons for readmission with varying degrees of granularity.^{42,48,54,56} Generally, these studies found that respiratory distress, thrombotic episodes and COVID-19 were the principal readmission diagnoses. The largest study,³⁷ reporting from 865 US medical facilities, also reported a readmission rate higher than the median study (8.9%). Like the VA study, this study reported 60-day readmission rates, which likely contributes to the higher rate. Emergency room admission was reported in 3 studies (n=4,236 patients) ranging from 3.2% to 7.4% (median 3.6%).^{48,54,56}

Figure 4. Hospital Readmission and ED Utilization Reported Across Studies

Author, Year	Outcome	Country	ICU	ROB	Events	Ν							Percent [95% CI]
Atalla, 2021	Readmission	USA	33.0%	Low	19	279							6.8% [4.4, 10.4]
Donnelly, 2021	Readmission	USA	22.3%	Low	354	1775							19.9% [18.2, 21.9]
Jeon, 2020	Readmission	Korea	10.5%	Unclear	328	7157		÷					4.6% [4.1, 5.1]
Lavery, 2020	Readmission	USA	15.0%	Low	9504	106543			θ				8.9% [8.8, 9.1]
Loerinc, 2021	Readmission	USA	21.6%	Low	16	310			_				5.2% [3.2, 8.2]
Parra, 2020	Readmission	Spain	7.0%	Unclear	61	1368		 -					4.5% [3.5, 5.7]
Somani, 2020	Readmission	USA	18.5%	Unclear	56	2864	+						2.0% [1.5, 2.5]
Yeo, 2021	Readmission	USA	NR	Low	48	1062		 -					4.5% [3.4, 5.9]
								1	1	1	1		
							0	5	10	15	20	25	
									Per	cent			
Emergency D	epartment Uti	lization											
Author, Year	Outcome	Country	ICU	ROB	Events	N							Percent [95% CI]
Loerinc, 2021	ED visit	USA	21.6%	Low	10	310		_	0	_			3.2% [1.8, 5.8]
Somani, 2020	ED visit	USA	18.5%	Unclear	103	2864							3.6% [3.0, 4.3]
Yeo, 2021	ED visit	USA	NR	Low	79	1062						-	7.4% [6.0, 9.2]
										-			
							0			5		10	

Surveillance

Our surveillance methods identified another systematic review protocol⁵⁷ and 2 other systematic reviews^{31,32} that were published addressing COVID-19 hospital readmissions. Although both reviews conducted searches more recently than our report (March 2021 and August 2021), neither identified any additional studies meeting our eligibility criteria. In addition to these systematic reviews, we identified 2 large studies that examined rehospitalization in patients before the Delta wave, published after our search date, that are relevant to our research question.

The first study examined the rate of organ dysfunction after COVID-19 hospitalization while also collecting readmission rates using claims data.⁵⁸ The authors found that 29.4% of patients were readmitted out of 47,780 individuals hospitalized for COVID-19 in the UK at a mean of 140 days follow-up. To compare their results to the VA study described above, authors restricted follow-up to 60 days and found a readmission rate of 23%, similar to the 19.9% readmission rate reported by Donnelly.⁴⁰ The second study, by Verna et al,⁵⁹ examined factors related to 30-day




COVID-19 readmission and inpatient mortality in almost 30,000 patients drawn from claims data in 40 states. Authors found that of all patients hospitalized for COVID-19, only 3.6% of patients were readmitted.

Risk of Bias

The overall ROB assessment along with the 12 domain criteria are summarized in Figures 5 and 6. Twelve studies^{37,39,40,42-44,48,51-53,55,56} were rated low ROB, 5 studies^{41,46,49,50,54} were unclear ROB,⁵⁴ and 2 studies^{45,47} had high ROB. Two studies, reported as either a research letter⁴⁰ or a Morbidity and Mortality Weekly Report,³⁷ lacked some of the detail of full-length journal publications. The approach to population sampling and follow-up were frequently considered to be sources of bias because of concerns about representativeness of study populations and loss to follow-up. Specifically, we assessed ROB as elevated when studies collected data from a single hospital. Similarly, we assessed ROB as elevated when studies had incomplete follow-up or did not report the numbers lost to follow-up, did not address missing data, or did not report adequate follow-up times for the readmission or ED use to occur. Since these studies were non-comparative, some elements of the JBI checklist, such as confounding factors, were not applicable.





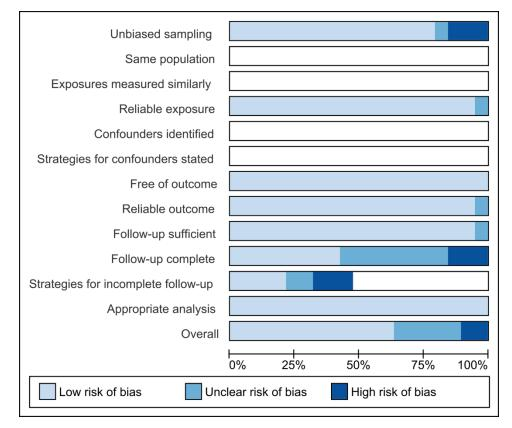


Figure 6. Risk of Bias Assessment Across Included Studies

DISCUSSION

Most patients hospitalized with COVID-19 were discharged home without post-hospitalization rehabilitation services or skilled nursing care. However, a substantial minority were discharged to a skilled nursing facility, a rehabilitation center, or home with home health services. Shortterm hospital readmission rates were modest but lower than typically observed for common debilitating medical illnesses such as congestive heart failure⁶⁰ or pneumonia, another acute infectious illness.⁶¹ Respiratory distress, thrombotic episodes, and COVID-19 were the most common reasons for readmission. A national VA study had the highest readmission rate, suggesting Veterans may be at greater risk of readmission compared to non-Veterans, although hospitalization was tracked for a longer period than most other included studies. This study did not measure readmissions to non-VA hospitals, suggesting that readmissions rates may have been higher than reported. Veterans using the VHA also tend to be male, older, and have more comorbidities, predisposing them to higher risk of rehospitalization.⁷⁻⁹ Veterans and other higher-risk patients may require ongoing monitoring or tailored rehabilitation and medical care plans post-discharge to reduce their risk of rehospitalization. Health care systems, particularly the VA, will need post-acute care services, including home health and rehabilitation capacity to support patients' needs following discharge and to reduce rehospitalization rates.

Other outcomes, including oxygen and durable medical equipment use, were reported infrequently, and no studies reported utilization at longer-term time points (*ie*, longer than 3 months after discharge). Each study enrolled patients early in the pandemic. Three of the studies were conducted in Europe, which experienced high rates of COVID-19 early in the pandemic compared to the United States.⁶² Treatments (corticosteroids, remdesivir, patient positioning) were poorly reported and have advanced since the studies included in this report—and will continue to advance with time. Similarly, there was marked heterogeneity in patient comorbidities, reasons for readmission, factors associated with readmission, and follow-up time frames across studies. Over the course of the pandemic, improved knowledge about COVID-19 treatments including new antiviral development, vaccinations, and patient management have likely reduced hospital length of stay and improved survivorship. Increased survivorship has the potential to lead to an increased need for post-acute health care, but more recent studies are needed.

Since the publication of our original report, the number of studies has increased substantially and so have our ratings of the certainty of evidence. Certainty of evidence is rated moderate to high for all outcomes except home health and home oxygen (Table 4). Two outcome categories (palliative care and mobility aids) were not reported. Inconsistency was a concern for some outcomes due to unexplained variability in the outcomes reported. The small number of studies did not support statistical analysis for publication bias.

Outcome	Number of Studies (Patients)	ROB/Quality	Inconsistency	Indirectness	Imprecision	Publication Bias	Median Effect Size/Outcome (Range)	Certainty of the Body of Evidence
Discharged home	13 (118,301)	Not serious	Serious	Not serious	Not Serious	Undetected	Median 80.9% (45.5%, 90.6%)	⊕⊕⊕⊖ Moderate
Home health	4 (107,648)	Not serious	Serious	Not serious	Not Serious	Undetected	Median 24.2%; (11.5%, 24.7%)	⊕OOO Low
Home oxygen	1 (310)	Not serious	Not Serious	Not serious	Serious	Undetected	NA	⊕⊖⊖⊖ Low
Skilled nursing facility	7 (114,079)	Not serious	Not Serious	Not serious	Not Serious	Undetected	Median 14.1% (8.1%, 19.8%)	⊕⊕⊕⊕ High
Hospice	4 (108,117)	Not serious	Not serious	Not serious	Not serious	Undetected	Median 3.2% (1.2%, 6.2%)	⊕⊕⊕⊕ High
Readmission to hospital	8 (121,358)	Not serious	Serious	Not serious	Not Serious	Undetected	Median 4.9% (2.0%, 19.9%)	⊕⊕⊕⊖ Moderate
ED visits	3 (4,236)	Not serious	Not serious	Not serious	Serious	Undetected	Median 3.6% (3.2%, 7.4%)	⊕⊕⊕⊖ Moderate

OUR FINDINGS IN CONTEXT WITH OTHER STUDIES AND EVOLVING LITERATURE

Since our original report, another systematic review protocol⁵⁷ and 2 other systematic reviews^{31,32} were published addressing COVID-19 hospital readmissions. The reviews failed to meet many of the AMSTAR-2 quality criteria and did not identify additional studies that met our eligibility criteria. In contrast, our review adheres closely to the AMSTAR-2 quality criteria and the PRISMA 2020 reporting guidelines.²⁹ Our literature surveillance also identified 2 large studies published after our search date that are relevant to our research question. These 2 studies add to the growing literature exploring outcomes after COVID-19 hospitalization but only explore rehospitalization rates. If these data had been included in our summary estimates, they would have affected median outcomes minimally ($\leq 0.03\%$).

CLINICAL AND POLICY CONTEXT

COVID-19 hospitalization leads to the use of common post-acute medical services. Our review suggests that health systems should plan for a measurable demand for post-acute care in a skilled nursing or rehabilitation facility, around 14% of patients. Since these care facilities house many of our most vulnerable patients, policies to avoid introduction of COVID-19, including introduction by those transferred from hospital, will need careful attention. Relatively low readmission rates are good news since hospitals have been near or at capacity during "peak COVID-19" (November 2020 to February 2021). Further, readmission for other illnesses is associated with higher mortality rates than the index hospitalization, making prevention of readmission, suggesting that the VA may face a larger portion of patients being readmitted compared to the civilian population.

High rates of medical utilization after COVID-19 hospitalization can lead to increased health care costs. Although not an objective for this review, some studies attempted to identify patient factors related to outcomes. In the VA study,⁴⁰ older age was associated with readmission in an analysis that did not control for other risk factors. In the large CDC study,³⁷ discharge to a SNF or requiring home health services were independently associated with readmission. Older age, and certain chronic medical comorbidities, were also associated with higher readmission rates. A published systematic review protocol (PROSPERO CRD42021232324)⁵⁷ aims to identify factors related to readmission after an index hospitalization. If studies identify a consistent set of risk factors for readmission or develop a predictive model, it could help health systems target resources to those at highest risk and intervene to prevent readmission. The VA and other health systems should consider treatments after hospitalization to address COVID-related symptoms and potentially reduce avoidable health care utilization and rehospitalization. Interventions including but not limited to home health care, medication, assistive devices, and respiratory, physical, or occupational therapy could reduce the risk of future medical utilization including rehospitalizations. For example, ample evidence suggests that exercise-based interventions focused on functional limitations can reduce rehospitalization rates in other patients, which may translate to patients who have suffered from a COVID-19 hospitalization.^{18-20,27}

APPLICABILITY

Of the included studies, 15 were conducted in the United States, 3 in Europe, and 2 in Asia with health systems generally applicable to our health system. While the health systems are generally similar, variability in availability of resources due to a range of factors such as insurance, infrastructure, and COVID-19 infection rates are likely to affect service utilization across different health systems. We identified 1 VA study that reported 60-day readmission rates higher than other studies.⁴⁰ This study's cohort examined Veterans who were hospitalized for COVID-19 and appeared to have similar characteristics to other Veteran cohorts.⁷⁻⁹ Compared to the other studies included, the VA study had older patients, a higher rate of comorbidities, and a much higher rate of male patients—all characteristics associated with hospitalization and likely part of the reason for the disparity in rehospitalization rates between Veterans and other patient populations.⁷⁻⁹ The VA serves a population with higher comorbidities who may have greater needs post-hospitalization. As a result, some of the included studies may not be fully generalizable to the VA population.

These studies were all conducted early in the pandemic. COVID-19 treatments and patient management strategies have evolved since then including the development and implementation of vaccines and anti-viral medications, which might affect our outcomes in uncertain ways (*eg*, some might have milder illness and less need for services, others who might have died will now survive and potentially need higher-level services after discharge). At the time these studies were performed, staffing shortages were common and the delivery of home-based care was abruptly changing. The use of telehealth, visiting staff, and mobile phone applications for support rapidly expanded, which, depending on availability of resources, could impact home health use post-discharge. In addition, decisions to admit and/or transfer to SNF-rehab facilities are partially dependent upon bed availability, which may have been more limited than usual when these studies were conducted. The median age of enrolled patients was 62, and 44.1% were women. Since the VA serves a higher proportion of men, and men tend to have worse COVID-19 outcomes, results from these studies may be skewed to better outcomes than we might observe in Veterans.

LIMITATIONS IN BODY OF EVIDENCE

Cohort studies are the appropriate design to address our question. However, we noted a few common design limitations, including that most studies were retrospective designs, samples may not have been representative of the overall population of patients hospitalized for COVID-19 infection, and utilization outcomes were short term. Few studies reported the proportion of patients admitted from a SNF or other supported care living arrangements (*eg*, assisted living). Readmission and ED visit outcomes were typically captured only if the patient returned to the discharge hospital; thus, these rates may be systematically underestimated. Misclassification of disposition status is also possible if studies did not use consistent definitions to classify health care institutions (*eg*, as a skilled nursing facility). There was significant variability in studies' reporting of outcomes, and often patient characteristics or outcomes of interest were not reported. For example, discharge to skilled curing facilities, Hispanic and Asian race, and some comorbidities were frequently not reported. Some outcomes of interest were addressed infrequently (*eg*, home health) or not at all (*eg*, durable medical equipment). Further, it is possible that outcomes may vary depending on vaccination status, but these studies occurred prior to the first COVID-19 vaccine approval.

LIMITATIONS OF REVIEW

This is a currently evolving literature and we only captured studies from early cohorts (*eg*, patient enrollment occurred between March and July 2020). Given that this is a nascent field, searching and identifying eligible studies is challenging because disposition status is often reported in studies designed for other purposes. It is possible that we may have missed some potentially relevant studies as a result, and our search is current only through February 2021. In addition, GRADE ratings were developed for reviews and guidelines that examine alternative management strategies or interventions and are not ideally suited to non-comparative studies. Also, GRADE ratings are more challenging to make in the absence of summary estimates from meta-analysis. Although we applied the GRADE concepts to evaluate the certainty of evidence, these ratings should be considered somewhat cautiously.

KNOWLEDGE GAPS/KEY UNANSWERED QUESTIONS/NEXT STEPS FOR RESEARCH

Organized by PICOTS, we outline knowledge gaps and study designs to address these gaps (Table 5). In addition, the VHA now has substantial experience with COVID-19. The VHA could address key gaps in knowledge by using its talented HSR&D investigators and sophisticated databases to build on the study by Donnelly et al⁴⁰ and examine a broader array of outcomes in Veterans cared for in the VHA. Although beyond the scope of this review, our estimates of post-acute care service needs could be used to project post-acute care services needed for the VA population. Operational partners also identified a need to understand if the post-hospital needs for patients with COVID-19 differed in quantity, duration, or mix of services than matched patients hospitalized for non-COVID-19 indications.

Evidence Gap	Reason	Type of Studies to Consider
Population		
 Samples with newer variants of SARS-CoV-2 Samples with current guideline concordant care, including those with breakthrough infections 	Insufficient Information	 Cross-sectional Prospective cohort Retrospective cohor
Interventions		
 Studies did not consistently report medication/treatment used during hospitalization, including dosage Studies did not report rehabilitation services provided during hospitalization Few studies specified the type, frequency, and dose of home-based health services post-hospitalization 	Insufficient Information	 Cross-sectional Prospective cohort Retrospective cohor
Comparators		
N/A		
Outcomes		
• Limited information on functional outcomes at the time of discharge	Insufficient Information	 Cross-sectional Prospective cohort Retrospective cohort

Table 5. Evidence Gaps and Future Research



Evidence Gap	Reason	Type of Studies to Consider
 No information on the duration of stay or outcomes of patients discharged to health care institutions (<i>eg</i>, skilled nursing facility) 		
 Emphasis was on short-term utilization 		
 Incomplete recording for several studies 		
 Only 1 study reported use of physical or occupational therapy services post-discharge 		
Setting		
 All enrollment time periods occurred early in the pandemic 	Insufficient Information	Cross-sectionalProspective cohortRetrospective cohort

CONCLUSIONS

There is substantial and growing research exploring the rates of health care utilization after hospitalization for COVID-19. There is moderate-certainty evidence that after COVID-19 hospitalization a substantial portion of patients will require further medical care and services including hospice, rehospitalization, skilled nursing or rehabilitation facility admission. Although the certainty of evidence is lower, about 1 in 8 patients will require home health care. Reassuringly, short-term readmission rates appear modest, although they were higher in 1 national study of Veterans. These findings strongly suggest that policy makers and health systems should prepare rehabilitation, home health, and medical services for patients after hospitalization for COVID-19.

REFERENCES

- Valencia DN. Brief Review on COVID-19: The 2020 Pandemic Caused by SARS-CoV-2. Cureus.12(3): e7386. doi:10.7759/cureus.7386 (March 24, 2020).
- Chen N, Zhou M, Dong X, et al. Epidemiological and clinical characteristics of 99 cases of 2019 novel coronavirus pneumonia in Wuhan, China: a descriptive study. *Lancet*. 2020;395(10223):507-513.
- 3. Centers for Disease Control and Prevention (CDC). Trends in Number of COVID-19 Cases and Deaths in the US Reported to CDC, by State/Territory. Available at: <u>https://covid.cdc.gov/covid-data-tracker/#trends_dailytrends</u>. Accessed November 20, 2020.
- 4. Mandal S, Barnett J, Brill SE, et al. 'Long-COVID': a cross-sectional study of persisting symptoms, biomarker and imaging abnormalities following hospitalisation for COVID-19. *Thorax*. 2020;10:10.
- 5. Long COVID: let patients help define long-lasting COVID symptoms. *Nature*. 2020;586(7828):170.
- 6. Simpson R, Robinson L. Rehabilitation After Critical Illness in People With COVID-19 Infection. *Am J Phys Med Rehabil*. 2020;99(6):470-474.
- 7. Garg S, Kim L, Whitaker M, et al. Hospitalization Rates and Characteristics of Patients Hospitalized with Laboratory-Confirmed Coronavirus Disease 2019 — COVID-NET, 14 States, March 1–30, 2020. *MMWR Morb Mortal Wkly Rep.* 2020;69:458-464.
- 8. National Center for Health Statistics. *Health, United States, 2016: With Chartbook on Long-term Trends in Health.* Hyattsville (MD): National Center for Health Statistics (US); 2017.
- 9. Freid VM, Bernstein AB, Bush MA. Multiple chronic conditions among adults aged 45 and over: trends over the past 10 years. *NCHS Data Brief*. 2012(100):1-8.
- Tenforde MW, Kim SS, Lindsell CJ, et al. Symptom Duration and Risk Factors for Delayed Return to Usual Health Among Outpatients with COVID-19 in a Multistate Health Care Systems Network — United States, March–June 2020. MMWR Morb Mortal Wkly Rep 2020;69:993-998. DOI: <u>http://dx.doi.org/10.15585/mmwr.mm6930e1</u>.
- 11. McLoughlin BC, Miles A, Webb TE, et al. Functional and cognitive outcomes after COVID-19 delirium. *European Geriatric Medicine*. 2020;14:14.
- 12. Halpin SJ, McIvor C, Whyatt G, et al. Postdischarge symptoms and rehabilitation needs in survivors of COVID-19 infection: A cross-sectional evaluation. *Journal of Medical Virology*. 2020;30:30.



- 13. Li Y, Han X, Alwalid O, et al. Baseline characteristics and risk factors for short-term outcomes in 132 COVID-19 patients with diabetes in Wuhan China: A retrospective study. *Diabetes Research & Clinical Practice*. 2020;166:108299.
- 14. Fuglebjerg NJU, Jensen TO, Hoyer N, et al. Silent hypoxia in patients with SARS CoV-2 infection before hospital discharge. *International Journal of Infectious Diseases*. 2020;99:100-101.
- 15. Luyt CE, Combes A, Becquemin MH, et al. Long-term outcomes of pandemic 2009 influenza A(H1N1)-associated severe ARDS. *Chest*. 2012;142(3):583-592.
- 16. Hui DS, Joynt GM, Wong KT, et al. Impact of severe acute respiratory syndrome (SARS) on pulmonary function, functional capacity and quality of life in a cohort of survivors. *Thorax.* 2005;60(5):401-9.
- 17. Herridge MS, Tansey CM, Matté A, et al. Functional disability 5 years after acute respiratory distress syndrome. *N Engl J Med.* 2011;364(14):1293-304.
- 18. Meira D, Lavoura P, Ferreira D, et al. Impact of hospitalization in the functionality and quality of life of adults and elderlies. *European Respiratory Journal*. 2015;46(suppl 59):PA3547.
- 19. Ehlenbach WJ, Larson EB, Curtis JR, et al. Physical Function and Disability After Acute Care and Critical Illness Hospitalizations in a Prospective Cohort of Older Adults. *J Am Geriatr Soc.* 2015;63(10):2061-9.
- 20. Duan-Porter W, Vo TN, Ullman K, et al. Hospitalization-Associated Change in Gait Speed and Risk of Functional Limitations for Older Adults. *J Gerontol A Biol Sci Med Sci*. 2019;74(10):1657-1663.
- 21. Garber CE, Greaney ML, Riebe D, et al. Physical and mental health-related correlates of physical function in community dwelling older adults: a cross sectional study. *BMC Geriatr.* 2010;10:6.
- 22. Johns Hopkins Coronavirus Resource Center. Available at: <u>https://coronavirus.jhu.edu/map.html</u>. Accessed August 5, 2021.
- 23. Karunananthan S, Moodie EEM, Bergman H, et al. The association between physical function and proximity to death in older adults: a multilevel analysis of 4,150 decedents from the Cardiovascular Health Study. *Ann Epidemiol*. 2019;35:59-65.e5.
- 24. Cheng Y, Goodin AJ, Pahor M, et al. Healthcare Utilization and Physical Functioning in Older Adults in the United States. *J Am Geriatr Soc.* 2020;68(2):266-271.
- 25. Smee DJ, Anson JM, Waddington GS, et al. Association between Physical Functionality and Falls Risk in Community-Living Older Adults. *Current gerontology and geriatrics research*. 2012;2012:864516-864516.



- 26. Muder RR, Brennen C, Swenson DL, et al. Pneumonia in a long-term care facility. A prospective study of outcome. *Arch Intern Med.* 1996;156(20):2365-70.
- 27. Ahmed H, Patel K, Greenwood DC, et al. Long-term clinical outcomes in survivors of severe acute respiratory syndrome and Middle East respiratory syndrome coronavirus outbreaks after hospitalisation or ICU admission: A systematic review and meta-analysis. *Journal of Rehabilitation Medicine*. 2020;52(5):jrm00063.
- 28. Cochrane. Cochrane's work on Rapid Reviews in response to COVID-19. Available at: <u>https://www.cochrane.org/cochranes-work-rapid-reviews-response-covid-19</u>. Accessed October 16, 2020.
- 29. Page MJ, McKenzie JE, Bossuyt PM, et al. The PRISMA 2020 statement: an updated guideline for reporting systematic reviews. *BMJ*. 2021;372:n71.
- 30. Subramaniam A, Zuberav A, Wengritzky R, et al. 'Code-95' rapid response calls for patients under airborne precautions in the COVID-19-era: a cross-sectional survey of healthcare worker perceptions. *Intern Med J.* 2021;51(4):494-505.
- 31. Ramzi ZS. Hospital readmissions and post-discharge all-cause mortality in COVID-19 recovered patients; A systematic review and meta-analysis. *Am J Emerg Med*. 2022;51:267-279.
- 32. Sotoodeh Ghorbani S, Taherpour N, Bayat S, et al. Epidemiologic characteristics of cases with reinfection, recurrence, and hospital readmission due to COVID-19: A systematic review and meta-analysis. *J Med Virol.* 2022;94(1):44-53.
- 33. National Institutes of Health. Office of Portfolio Analysis. iCite. Available at: <u>https://icite.od.nih.gov/</u>. Accessed August 13, 2021.
- Hoy D, Brooks P, Woolf A, et al. Assessing risk of bias in prevalence studies: modification of an existing tool and evidence of interrater agreement. *J Clin Epidemiol*. 2012;65(9):934-9.
- 35. Moola S, Munn Z, Tufanaru C, et al. Chapter 7: Systematic reviews of etiology and risk. In: Aromataris E, Munn Z, eds. *JBI Manual for Evidence Synthesis*: JBI; 2020.
- 36. Wilson EB. Probable Inference, the Law of Succession, and Statistical Inference. *Journal* of the American Statistical Association. 1927;22(158):209-212.
- 37. Lavery AM, Preston LE, Ko JY, et al. Characteristics of Hospitalized COVID-19 Patients Discharged and Experiencing Same-Hospital Readmission United States, March-August 2020. *MMWR Morbidity & Mortality Weekly Report*. 2020;69(45):1695-1699.
- 38. Hultcrantz M, Rind D, Akl EA, et al. The GRADE Working Group clarifies the construct of certainty of evidence. *J Clin Epidemiol*. 2017;87:4-13.

- 39. Hyman JB, Leibner ES, Tandon P, et al. Timing of Intubation and In-Hospital Mortality in Patients With Coronavirus Disease 2019. *Critical Care Explorations*. 2020;2(10):e0254.
- 40. Donnelly JP, Wang XQ, Iwashyna TJ, et al. Readmission and Death After Initial Hospital Discharge Among Patients With COVID-19 in a Large Multihospital System. *JAMA*. 2021;325(3):304-306.
- 41. Jeon WH, Seon JY, Park SY, et al. Analysis of Risk Factors on Readmission Cases of COVID-19 in the Republic of Korea: Using Nationwide Health Claims Data. *International Journal of Environmental Research & Public Health [Electronic Resource]*. 2020;17(16):12.
- 42. Atalla E, Kalligeros M, Giampaolo G, et al. Readmissions among patients with COVID-19. *International Journal of Clinical Practice*. 2020:e13700.
- 43. Bahl A, Van Baalen MN, Ortiz L, et al. Early predictors of in-hospital mortality in patients with COVID-19 in a large American cohort. *Internal & Emergency Medicine*. 2020;15(8):1485-1499.
- 44. Fernandes M, Sun H, Jain A, et al. Classification of the Disposition of Patients Hospitalized with COVID-19: Reading Discharge Summaries using Natural Language Processing. *JMIR Medical Informatics*. 2020;12:12.
- 45. Frontera JA, Sabadia S, Lalchan R, et al. A Prospective Study of Neurologic Disorders in Hospitalized Patients With COVID-19 in New York City. *Neurology*. 2021;96(4):e575e586.
- 46. Fumagalli C, Rozzini R, Vannini M, et al. Clinical risk score to predict in-hospital mortality in COVID-19 patients: a retrospective cohort study. *BMJ Open*. 2020;10(9):e040729.
- 47. Johnson JK, Lapin B, Green K, et al. Frequency of Physical Therapist Intervention Is Associated With Mobility Status and Disposition at Hospital Discharge for Patients With COVID-19. *Physical Therapy*. 2021;101(1):04.
- 48. Loerinc LB, Scheel AM, Evans ST, et al. Discharge characteristics and care transitions of hospitalized patients with COVID-19. *Healthcare*. 2020;9(1):100512.
- 49. Matsunaga N, Hayakawa K, Terada M, et al. Clinical epidemiology of hospitalized patients with COVID-19 in Japan: Report of the COVID-19 REGISTRY JAPAN. *Clinical Infectious Diseases*. 2020;28:28.
- 50. Parra LM, Cantero M, Morras I, et al. Hospital Readmissions of Discharged Patients with COVID-19. *International journal of general medicine*. 2020;13:1359-1366.
- 51. Roberts P, Wertheimer J, Park E, et al. Identification of Functional Limitations and Discharge Destination in Patients With COVID-19. *Archives of Physical Medicine & Rehabilitation*. 2020;02:02.



- 52. Rodriguez-Nava G, Yanez-Bello MA, Trelles-Garcia DP, et al. Clinical characteristics and risk factors for mortality of hospitalized patients with COVID-19 in a community hospital: A retrospective cohort study. *Mayo Clinic Proceedings. Innovations, Quality & Outcomes.* 2020;05:05.
- 53. Shah P, Owens J, Franklin J, et al. Demographics, comorbidities and outcomes in hospitalized Covid-19 patients in rural southwest Georgia. *Annals of Medicine*. 2020:1-7.
- 54. Somani SS, Richter F, Fuster V, et al. Characterization of Patients Who Return to Hospital Following Discharge from Hospitalization for COVID-19. *Journal of General Internal Medicine*. 2020;19:19.
- 55. Vilches-Moraga A, Price A, Braude P, et al. Increased care at discharge from COVID-19: The association between pre-admission frailty and increased care needs after hospital discharge; a multicentre European observational cohort study. *BMC Medicine*. 2020;18(1):408.

56. Yeo I, Baek S, Kim J, et al. Assessment of Thirty-Day Readmission Rate, Timing, Causes, and Predictors after Hospitalization with COVID-19. *Journal of Internal Medicine*. 2021;16:16.

- 57. AlSayegh A, Gassan AA, Bajpai RC, et al. Readmission after index hospital discharge among patients with COVID-19: Protocol for a systematic review and meta-analysis. *Health science reports*. 2021;4(4):e417-e417.
- 58. Ayoubkhani D, Khunti K, Nafilyan V, et al. Post-covid syndrome in individuals admitted to hospital with covid-19: retrospective cohort study. *BMJ*. 2021;372:n693.
- 59. Verna EC, Landis C, Brown RS, Jr., et al. Factors Associated with Readmission in the US Following Hospitalization with COVID-19. *Clin Infect Dis.* 2021.
- 60. Ziaeian B, Fonarow GC. The Prevention of Hospital Readmissions in Heart Failure. *Prog Cardiovasc Dis.* 2016;58(4):379-85.
- 61. Centers for Medicare and Medicaid Services. Hospital quality initiative: Outcome measures. Available at <u>https://www.cms.gov/Medicare/Quality-Initiatives-Patient-Assessment-Instruments/HospitalQualityInits/OutcomeMeasures</u>. Accessed August 5, 2021.
- 62. Signorelli C, Odone A. Age-specific COVID-19 case-fatality rate: no evidence of changes over time. *Int J Public Health*. 2020;65(8):1435-1436.
- 63. Grade Handbook. Available at: <u>https://gdt.gradepro.org/app/handbook/handbook.html#h.ygojbnr1bi5y</u>. Accessed December 17, 2021.